

United States Department of Agriculture National Agricultural Statistics Service

June Acreage Report



Southern Plains Regional Field Office · Post Office Box 70, Austin, Texas 78767 · 800-626-3142 · <u>www.nass.usda.gov</u>
Cooperating with the Oklahoma Department of Agriculture, Food and Forestry and Texas Department of Agriculture

June 30, 2023

Contact: Jordan Hughes or Jenna Bates

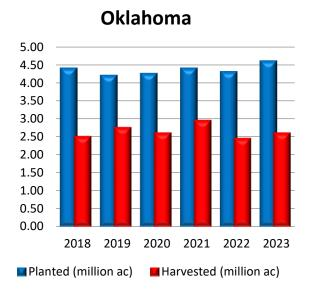
The June acreage estimates in this report are based primarily on surveys conducted the first two weeks of June. This survey was based on a sample of approximately 6,500 farm operators. Data were collected by mail, internet, and telephone interview to obtain information on these operations.

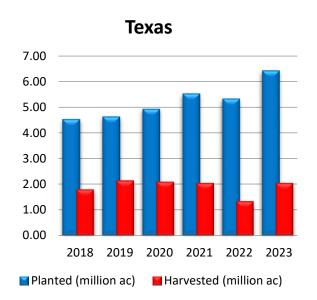
Data provided by Oklahoma and Texas operators are the foundation of the estimates made for the Southern Plains region. The Southern Plains Regional Field Office would like to thank all farmers and ranchers that responded to these surveys and provided data used to set these important estimates.

WINTER WHEAT

Oklahoma winter wheat planted, at 4.60 million acres, is up 7 percent from a year ago. Harvested acreage, at 2.60 million, is up 6 percent from last year's crop.

Texas winter wheat planted, at 6.40 million acres, is up 21 percent from a year ago. Harvested acreage, at 2.00 million, is up 54 percent from a year ago.

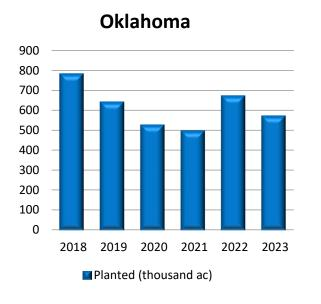


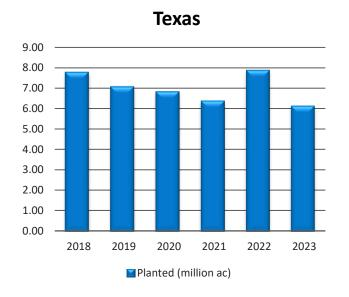


UPLAND COTTON

Oklahoma upland cotton is estimated at 570 thousand acres, down 15 percent from last year.

Texas upland cotton is estimated at 6.10 million acres, down 22 percent from last year. Planting of pima cotton is expected to total 17.0 thousand acres, down 48 percent from 2022.

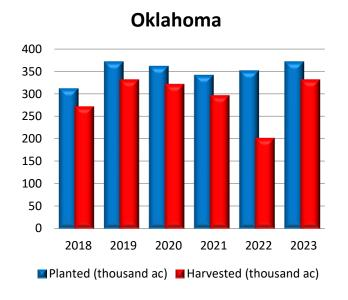


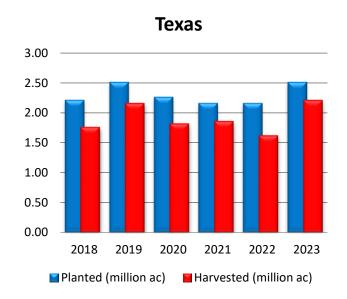


CORN

Oklahoma corn growers planted 370 thousand acres of corn, up 6 percent from last year. Harvested acreage, at 330 thousand acres, is up 65 percent from last year.

Texas corn growers planted 2.50 million acres of corn, up 16 percent from last year. Harvested acreage, at 2.20 million acres, is up 37 percent from last year.

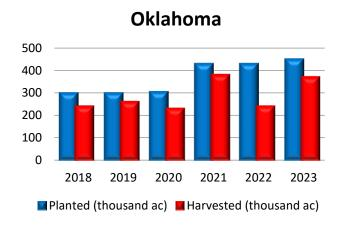


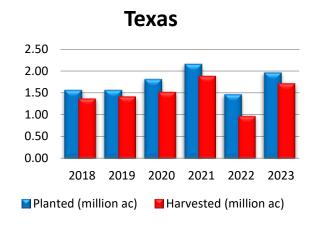


SORGHUM

Oklahoma sorghum producers planted 450 thousand acres, up 5 percent from a year ago. Producers expect to harvest 370 thousand acres, up 54 percent from 2022.

Texas sorghum producers planted 1.95 million acres, up 34 percent from a year ago. Producers expect to harvest 1.70 million acres, up 79 percent from 2022.





OTHER CROPS

Oklahoma Other Crops: Oklahoma rye acreage decreased 2 percent from last year, to 260 thousand acres. Soybean acreage, at 570 thousand acres, is up 5 percent from last year. Canola acreage is estimated at 5.0 thousand, down 72 percent from 2022. Planted acreage for peanuts is estimated at 16.0 thousand, down 11 percent from the previous year. Oats, at 140 thousand acres, are up 180 percent from last year.

Texas Other Crops: Texas **rice** acreage decreased 27 percent from last year, to 143 thousand acres. **Soybean** acreage, at 110 thousand acres, is down 29 percent from last year. **Sunflowers**, at 50.0 thousand acres, are down 4 percent from last year. Planted acreage for **peanuts** is estimated at 155 thousand acres, down 3 percent from 2022. **Oats**, at 390 thousand acres, are down 13 percent from last year.

Acres Planted - Oklahoma and Texas: 2021 - 2023

/ to to the field of the field								
	Oklahoma Planted Acreage				Texas Planted Acreage			
Crop	2021	2022	2023	2023 as percent of 2022	2021	2022	2023	2023 as percent of 2022
	1,000 acres	1,000 acres	1,000 acres	percent	1,000 acres	1,000 acres	1,000 acres	percent
Canola	12	18	5	28	-	-	-	-
Corn	340	350	370	106	2,150	2,150	2,500	116
Cotton, Pima	-	-	-	-	17	33	17	52
Cotton, Upland	495	670	570	85	6,350	7,850	6,100	78
Oats	80	50	140	280	460	450	390	87
Peanuts	16	18	16	89	180	160	155	97
Rice	-	-	-	-	190	195	143	73
Rye	250	265	260	98	(D)	(D)	(D)	(D)
Sorghum	430	430	450	105	2,150	1,450	1,950	134
Soybeans	580	545	570	105	110	155	110	71
Sunflowers ¹	-	-	-	-	41	52	50	96
Winter Wheat	4,400	4,300	4,600	107	5,500	5,300	6,400	121
Hay (dry, harvested)	2,950	3,020	3,540	117	5,600	4,190	4,705	112

⁽D) Withheld to avoid disclosing data for individual operations.

⁻ No estimate made for this state.

¹ Forecasted

U.S. HIGHLIGHTS

U.S. Highlights: United States **Upland cotton** acreage is estimated at 11.0 million acres, down 19 percent from last year. **Corn** acreage, at 94.1 million acres, is up 6 percent from 2022. **Sorghum** acreage is up 8 percent at 6.81 million acres. **Winter wheat** planted acreage is estimated at 37.0 million acres, up 11 percent from 2022, and U.S. producers expect to harvest 25.7 million acres, up 10 percent from last year.

Nationally, producers expect to plant 83.5 million acres of **soybeans**, down 5 percent from 2022. Planted acreage for **peanuts** is forecast at 1.58 million, up 9 percent from the previous year. **Oats**, at 2.51 million acres, are down 3 percent from last year. **Canola** acreage is forecast at 2.28 million, up 3 percent from 2022. **Rice** acreage increased 21 percent from last year to 2.69 million acres. **Sunflowers**, at 1.35 million acres, are down 20 percent from last year.

NASS provides accurate, timely, useful and objective statistics in service to U.S. agriculture. In order to view the full national report, please visit the following website: www.nass.usda.gov/Publications/.