

United States Department of Agriculture

National Agricultural Statistics Service



South Carolina Crop Progress and Condition Report

Cooperating with the South Carolina Department of Agriculture

Southern Regional Field Office 355 East Hancock Avenue, Suite 100 · Athens, GA 30601 · (800) 253-4419 www.nass.usda.gov

This report contains data collected each week from respondents across the state whose occupations provide them opportunities to discuss agricultural production with farmers in their counties as well as to make visual observations. We thank all who have contributed to this report.

May 13, 2024 Media Contact: Jacqueline Moore

General

According to the National Agricultural Statistics Service in South Carolina, there were 4.2 days suitable for fieldwork for the week ending Sunday, May 12, 2024. Precipitation totals from available reporting stations ranged from 0.6 inches of rain to over 6 inches of rain. Average high temperatures ranged from the mid 70s to the high 80s. Average low temperatures ranged from the mid 50s to the high 60s.

Crops

It was a rainy week across the state last week, with the Upstate and Midlands regions receiving significant precipitation. There were some isolated reports of hail and wind damage to crops due to storms. Despite wet conditions, corn planting neared completion with the crop reported to be in good condition. Reporters noted that some operators would have to replant cotton acres due to overly wet conditions. Hay continued to be cut throughout the week, although a dry window was needed to get the first cutting finished up. Vegetables planting was reported to be making good progress and peaches continued to develop.

Livestock and Pastures

Both cattle and pastures were in mostly good condition around the state. Pastures continued to improve due to the rain.

Crop Progress for Week Ending 5/12/24

				•
Crop stage	Prev year	Prev week	This week	5 Year avg
	(percent)	(percent)	(percent)	(percent)
Corn - Planted	NA	91	96	NA
Corn - Emerged	91	85	90	95
Cotton - Planted	21	24	39	35
Hay - 1st Cutting	52	48	59	47
Peaches - Harvested	2	0	2	1
Peanuts - Planted	34	28	50	44
Soybeans - Planted	17	29	39	19
Soybeans - Emerged	2	7	17	4
Winter Wheat - Headed	97	90	95	94

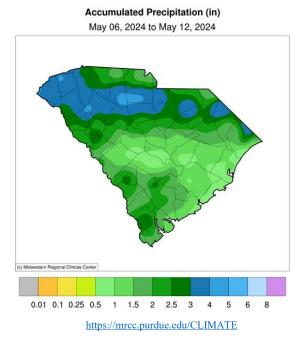
(NA) Not Available

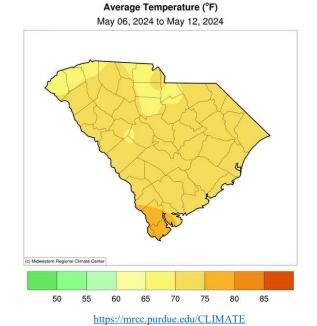
Conditions for Week Ending 5/12/24

Crop	Very poor	Poor	Fair	Good	Excellent	
	(percent)	(percent)	(percent)	(percent)	(percent)	
Cattle	0	3	17	71	9	
Corn	0	0	18	62	20	
Pasture and range	0	4	25	69	2	
Peaches	0	4	13	74	9	
Winter wheat	0	0	26	60	14	

Soil Moisture for Week Ending 5/12/24

on molecule for trees, maning of the con-					
Topsoil	Previous week	This week			
	(percent)	(percent)			
Very short	4	1			
Short	25	8			
Adequate	66	69			
Surplus	5	22			
Subsoil	Previous week	This week			
	(percent)	(percent)			
Very short	1	0			
Short	22	10			
Adequate	73	71			
Surplus	4	19			

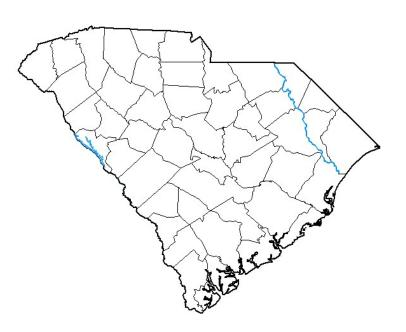




For the state's complete Weekly Weather Summary: http://www.dnr.sc.gov/climate/sco/ClimateData/cli reports 2024.php

U.S. Drought Monitor

South Carolina



May 7, 2024 (Released Thursday, May. 9, 2024) Valid 8 a.m. EDT

Drought Conditions (Percent Area)

	None	D0-D4	D1-D4	D2-D4	D3-D4	D4
Current	100.00	0.00	0.00	0.00	0.00	0.00
Last Week 04-30-2024	78.62	21.38	0.00	0.00	0.00	0.00
3 Month s Ago 02-06-2024	100.00	0.00	0.00	0.00	0.00	0.00
Start of Calendar Year 01-02-2024	60.82	39.18	16.08	1.61	0.00	0.00
Start of Water Year 09-26-2023	76.91	23.09	1.19	0.00	0.00	0.00
One Year Ago 05-09-2023	88.05	11.95	0.00	0.00	0.00	0.00

Intensity:

None
D2 Severe Drought
D0 Abnormally Dry
D1 Moderate Drought
D4 Exceptional Drought

The Drought Monitor focuses on broad-scale conditions. Local conditions may vary. For more information on the Drought Monitor, go to https://droughtmonitor.unl.edu/About.aspx

<u>Author:</u> Curtis Riganti National Drought Mitigation Center









droughtmonitor.unl.edu