United States Department of Agriculture National Agricultural Statistics Service



Wisconsin Ag News – Crop Progress & Condition



Upper Midwest Region - Wisconsin Field Office · 2811 Agriculture Drive · Madison WI 53718-6777 · (608) 224-4848 fax (855) 271-9802 · www.nass.usda.gov/wi Cooperating with Wisconsin Department of Agriculture, Trade and Consumer Protection

June 6, 2022

Media Contact: Greg Bussler

Wisconsin had 5.5 **days suitable for fieldwork** for the week ending June 5, 2022, according to the USDA's National Agricultural Statistics Service. Farmers made quick progress on the first cutting of hay this week and continued planting small grains, corn and soybeans.

**Topsoil moisture** condition rated 1 percent very short, 9 percent short, 79 percent adequate and 11 percent surplus. **Subsoil moisture** condition rated 1 percent very short, 10 percent short, 80 percent adequate and 9 percent surplus.

**Spring tillage** was reported as 94 percent complete, almost 3 weeks behind last year but even with the 5-year average.

**Corn** planting was 89 percent complete, 13 days behind last year but 1 day ahead of the average. Corn emerged was 73 percent, 1 week behind last year but 1 day ahead of the average. Corn condition was 84 percent good to excellent statewide.

**Soybean** planting was 86 percent complete, 10 days behind last year but 5 days ahead of the average. Soybeans emerged was 58 percent, 1 week behind last year but 2 days ahead of the average. Soybean condition was 81 percent good to excellent.


Potato planting was reported as 92 percent complete. Potato condition was 95 percent good to excellent.

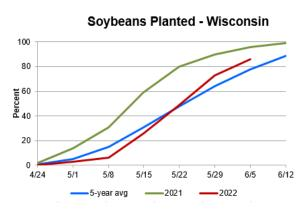
**Oats** planted was reported as 92 percent complete, almost 3 weeks behind last year and 4 days behind the average. Oats emerged was at 81 percent, 2 weeks behind last year and 2 days behind the average. One percent of oats had headed. Oat condition was 83 percent good to excellent, up 4 percentage points from last week. **Winter wheat** was 19 percent headed, 10 days behind last year and 4 days behind the average. Winter wheat condition was rated 86 percent good to excellent, up 3 percentage points from last week.

The first cutting of **alfalfa** was reported at 51 percent complete, 1 day behind last year but 1 day ahead of the average. **All hay** condition was reported 79 percent good to excellent condition, up 2 percentage points from last week.

Pasture condition was rated 74 percent good to excellent, up 5 percentage points from last week.

Item	Very Poor	Poor	Fair	Good	Excellent					
	(percent)	(percent)	(percent)	(percent)	(percent)					
Corn Hay, all Oats Pasture and range . Potatoes	0 1 0 1	1 3 1 3 0	15 17 16 22 5	66 55 65 52 83	18 24 18 22 12					
Soybeans Wheat, winter	1 0	1	17 13	65 53	16 33					





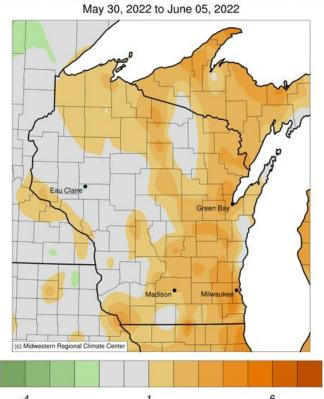
## Crop Progress as of June 5, 2022

	Districts									State			
Item	NW	NC	NE	WC	С	EC	SW	SC	SE	This week	Last week	Last year	5-year avg
	(percent)	(percent)	(percent)	(percent)									
Corn planted	87	62	87	89	89	89	91	96	93	89	80	98	88
Corn emerged	61	27	69	69	75	71	80	88	85	73	55	88	71
Hay, alfalfa, first cutting	39	19	46	48	42	64	54	69	68	51	13	61	46
Oats planted	93	71	93	94	93	92	99	99	97	92	86	100	94
Oats emerged	82	35	80	86	83	84	91	96	93	81	68	94	84
Soybeans planted	79	63	85	84	85	87	92	94	89	86	73	96	78
Soybeans emerged	31	16	55	53	59	50	78	79	55	58	39	80	52
Spring tillage	94	82	92	96	94	91	98	99	95	94	88	100	94
Wheat, winter, headed	14	24	9	27	9	10	32	34	22	19	7	61	32

## Days Suitable for Fieldwork and Soil Moisture Condition as of June 5, 2022

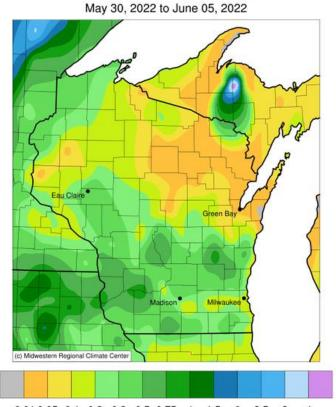
	Districts										State		
Item	NW	NC	NE	WC	С	EC	SW	SC	SE	This week	Last week	Last year	
	(days)	(days)	(days)										
Days suitable	5.4	5.5	5.4	5.4	5.0	6.0	5.2	5.8	4.9	5.5	4.2	6.3	
	(percent)	(percent)	(percent)										
Topsoil moisture													
Very short	1	0	0	0	0	0	2	1	6	1	1	9	
Short	9	0	7	4	2	2	16	18	27	9	6	24	
Adequate	75	79	67	86	81	81	78	80	65	79	77	64	
Surplus	15	21	26	10	17	17	4	1	2	11	16	3	
Subsoil moisture													
Very short	0	0	0	0	0	0	2	1	6	1	1	8	
Short	9	0	5	6	1	1	20	20	30	10	7	23	
Adequate	85	90	64	87	83	85	75	76	64	80	80	65	
Surplus	6	10	31	7	16	14	3	3	0	9	12	4	

Average Temperature (°F): Departure from 1991-2020 Normals



-4 1 6 Stations from the following networks used: WBAN, COOP, FAA, GHCN, ThreadEx, CoCoRaHS, WMO, ICAO, NWSLI, Midwestern Regional Climate Center cli-MATE: MRCC Application Tools Environment Generated at: 6/6/2022 10:34:00 AM CDT

Accumulated Precipitation (in)



<sup>0.01 0.05 0.1 0.2 0.3 0.5 0.75 1 1.5 2 2.5 3 4</sup> Stations from the following networks used: WBAN, COOP, FAA, GHCN, ThreadEx, CoCoRaHS, WMO, ICAO, NWSLI, Midwestern Regional Climate Center cli-MATE: MRCC Application Tools Environment Generated at: 6/6/2022 10:33:17 AM CDT

## Weather Information: Week Ending June 5, 2022

District and State	Tempe	rature	Precip	itation	Growing Degree Days <sup>1</sup>			
	Average	Departure from Normal <sup>2</sup>	Total	Departure from Normal <sup>2</sup>	Since April 1	Departure from Normal <sup>2</sup>		
Northwest	61.0	1.3	0.28	-0.60	258	-5		
North Central	61.2	2.6	0.08	-0.75	258	18		
Northeast	62.2	3.2	0.04	-0.70	277	35		
West Central	63.6	0.9	0.26	-0.75	344	-32		
Central	63.9	1.7	0.33	-0.54	365	18		
East Central	63.8	2.7	0.12	-0.63	327	34		
Southwest	65.1	1.5	0.52	-0.26	414	12		
South Central	65.6	2.0	0.37	-0.39	431	35		
Southeast	65.4	2.8	0.29	-0.45	403	41		
Wisconsin	63.0	2.0	0.24	-0.59	324	13		

<sup>1</sup> Base 50° F.

<sup>2</sup> Normal based on 1991-2020 data.