



Wisconsin Ag News – Crop Progress & Condition



 $Upper\ Midwest\ Region\ -\ Wisconsin\ Field\ Office\ \cdot\ 2811\ Agriculture\ Drive\ \cdot\ Madison\ WI\ 53718-6777\ \cdot\ (608)\ 287-4775$ $fax~(855)~271\text{-}9802 \cdot www.nass.usda.gov/wi\\ \textbf{Cooperating with Wisconsin Department of Agriculture, Trade and Consumer Protection}$

July 25, 2022 Media Contact: Greg Bussler

Wisconsin had 5.8 days suitable for fieldwork for the week ending July 24, 2022, according to the USDA's National Agricultural Statistics Service. Harvesting of small grains was well underway across much of the State.

Topsoil moisture condition rated 5 percent very short, 20 percent short, 72 percent adequate and 3 percent surplus. Subsoil moisture condition rated 7 percent very short, 19 percent short, 72 percent adequate and 2 percent surplus.

Corn silking was 33 percent, 6 days behind last year and 3 days behind the 5-year average. Corn condition was 79 percent good to excellent statewide, up 2 percentage points from last week.

Soybeans blooming was 65 percent, 1 week behind last year but even with the average. Soybeans setting pods was 26 percent, 1 week behind last year and 1 day behind the average. Soybean condition was 79 percent good to excellent, up 3 percentage points from last week.

Oats headed was at 95 percent, 9 days behind last year and 3 days behind the average. Oats coloring was at 73 percent, 3 days behind last year but 1 day ahead of the average. Oat harvested for grain was 9 percent, 4 days behind last year but 1 day ahead of the average. Oat condition was 81 percent good to excellent, down 1 percentage point from last week.

Potatoes harvested was at 5 percent, even with last year but 2 days ahead of the average. Potato condition was 98 percent good to excellent, up 3 percentage points from last week.

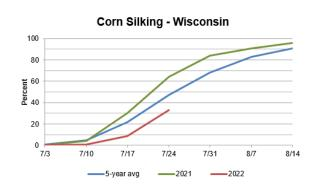
Winter wheat coloring was at 97 percent, 5 days behind last year but 1 day ahead of the average. Winter wheat harvested for grain was 26 percent, 5 days behind last year. Winter wheat condition was rated 85 percent good to excellent statewide, down 1 percentage point from last week.

The second cutting of alfalfa was reported at 90 percent complete, 2 days behind last year but 6 days ahead of the average. The third cutting of alfalfa was 13 percent complete, 5 days behind last year. All hay condition was reported 81 percent good to excellent condition, down 2 percentage points from last week.

Pasture condition was rated 72 percent good to excellent, down 2 percentage points from last week.

Crop Condition as of July 24, 2022

Item	Very Poor	Poor	Fair	Good	Excellent	
	(percent)	(percent)	(percent)	(percent)	(percent)	
Corn	1	3	17	55	24	
Hay, all	1	3	15	63	18	
Oats	1	1	17	64	17	
Pasture and range .	1	6	21	58	14	
Potatoes	0	0	2	87	11	
Soybeans	0	3	18	59	20	
Wheat, winter	0	1	14	58	27	



Crop Progress as of July 24, 2022

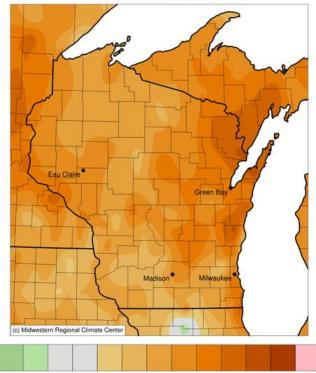
	Districts									State			
Item	NW	NC	NE	WC	С	EC	SW	SC	SE	This week	Last week	Last year	5-year avg
	(percent)	(percent)	(percent)										
Corn silking	13	2	3	33	35	23	49	44	58	33	9	64	47
Hay, alfalfa, 2nd cutting	85	66	94	84	90	97	98	97	97	90	78	91	83
Hay, alfalfa, 3rd cutting	3	0	5	8	17	10	27	21	20	13	2	23	14
Oats headed		71	99	98	98	96	99	100	98	95	91	99	97
Oats coloring	60	28	25	87	84	76	92	95	77	73	50	81	71
Oats harvested for grain	7	0	0	10	4	1	29	19	24	9	3	14	8
Soybeans blooming	58	37	56	70	62	62	77	64	78	65	46	77	65
Soybeans setting pods	15	5	10	30	26	19	33	30	43	26	5	44	30
Wheat, winter, coloring	93	71	87	94	91	100	99	100	99	97	92	99	96
Wheat, winter, harvested	5	1	5	19	14	15	48	42	46	26	5	57	28

Days Suitable for Fieldwork and Soil Moisture Condition as of July 24, 2022

					Districts					State		
Item	NW	NC	NE	WC	С	EC	SW	SC	SE	This week	Last week	Last year
	(days)	(days)										
Days suitable	5.3	6.0	5.5	5.8	6.0	6.0	5.6	5.8	5.8	5.8	5.0	6.2
	(percent)	(percent)										
Topsoil moisture												
Very short	7	0	2	10	0	8	0	2	18	5	3	10
Short	16	10	16	27	11	30	13	15	43	20	21	23
Adequate	75	78	77	61	85	62	82	82	38	72	73	63
Surplus	2	12	5	2	4	0	5	1	1	3	3	4
Subsoil moisture												
Very short	7	1	0	7	0	3	16	4	33	7	6	11
Short	24	5	17	20	9	37	8	21	33	19	17	24
Adequate	68	94	75	71	85	59	73	75	34	72	74	60
Surplus	1	0	8	2	6	1	3	0	0	2	3	5

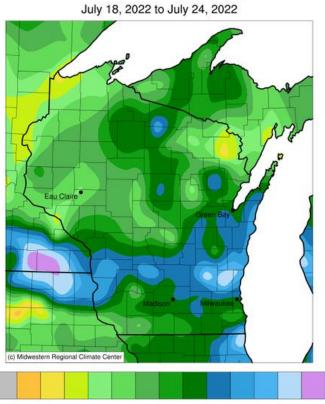
Average Temperature (°F): Departure from 1991-2020 Normals

July 18, 2022 to July 24, 2022



-2 3 8
Stations from the following networks used: WBAN, COOP, FAA, GHCN, ThreadEx, CoCoRaHS, WMO, ICAO, NWSLI,
Midwestern Regional Climate Center
cli-MATE: MRCC Application Tools Environment
Generated at: 7/25/2022 10:43:38 AM CDT

Accumulated Precipitation (in)



0.01 0.05 0.1 0.2 0.3 0.5 0.75 1 1.5 2 2.5 3 4
Stations from the following networks used: WBAN, COOP, FAA, GHCN, ThreadEx, CoCoRaHS, WMO, ICAO, NWSLI,
Midwestern Regional Climate Center cli-MATE: MRCC Application Tools Environment Generated at: 7/25/2022 10:42:59 AM CDT

Weather Information: Week Ending July 24, 2022

District and State	Tempe	rature	Precip	itation	Growing Degree Days 1		
	Average	Departure from Normal ²	Total	Departure from Normal ²	Since April 1	Departure from Normal ²	
Northwest	72.2	3.4	0.46	-0.64	1,127	59	
North Central	71.1	3.6	1.11	0.25	1,060	49	
Northeast	73.9	5.8	0.84	0.07	1,124	98	
West Central	75.7	4.1	0.83	-0.18	1,383	42	
Central	75.0	3.8	1.36	0.36	1,329	53	
East Central	75.6	4.7	1.79	0.95	1,252	63	
Southwest	75.2	2.8	1.55	0.42	1,456	61	
South Central	75.2	2.7	1.48	0.43	1,459	69	
Southeast	75.9	3.4	1.52	0.53	1,410	71	
Wisconsin	73.9	3.8	1.11	0.14	1,252	61	

¹ Base 50° F.

² Normal based on 1991-2020 data.