

United States Department of Agriculture National Agricultural Statistics Service

Wisconsin Ag News – Crop Progress & Condition



 $Upper\ Midwest\ Region\ -\ Wisconsin\ Field\ Office\ \cdot\ 2811\ Agriculture\ Drive\ \cdot\ Madison\ WI\ 53718-6777\ \cdot\ (608)\ 287-4775$ $fax~(855)~271\text{-}9802 \cdot www.nass.usda.gov/wi\\ \textbf{Cooperating with Wisconsin Department of Agriculture, Trade and Consumer Protection}$

October 11, 2022

Media Contact: Greg Bussler

Wisconsin had 6.4 days suitable for fieldwork for the week ending October 9, 2022, according to the USDA's National Agricultural Statistics Service. Dry conditions helped farmers make rapid progress on harvesting soybeans and corn for silage. Fourth cutting hay wrapped up on most farms across the state.

Topsoil moisture condition rated 4 percent very short, 21 percent short, 73 percent adequate and 2 percent surplus. Subsoil moisture condition rated 2 percent very short, 20 percent short, 75 percent adequate and 3 percent surplus.

Ninety-seven percent of **corn** had reached the dent state. Eighty-five percent of corn was mature, 3 days behind last year but 10 days ahead of the average. Harvest of corn for grain was 7 percent complete, 4 days behind last year but 1 day ahead of the average. Corn condition was 78 percent good to excellent statewide, down 1 percentage point from last week. Corn for silage harvest was at 77 percent complete, 2 weeks behind last year and 1 day behind the average.

Soybeans dropping leaves was at 92 percent. Soybean harvest was 37 percent complete, 3 days behind last year but 4 days ahead of the average. Soybean condition was 75 percent good to excellent, down 1 percentage point from last week.

Potatoes harvested was at 78 percent, 1 day behind both last year and the average.

Winter wheat planted was at 77 percent, 3 days ahead of last year and 10 days ahead of the average. Winter wheat emerged was at 46 percent, 1 day ahead of last year and 4 days ahead of the average.

The fourth cutting of alfalfa was reported at 97 percent complete, 2 days ahead of last year.

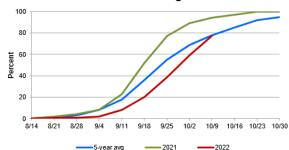
Pasture condition was rated 58 percent good to excellent, down 8 percentage points from last week.

Fall tillage was 26 percent complete, 1 day behind last year, but 10 days ahead of average.

Crop Condition as of October 9, 2022

Item	Very Poor	Poor	Fair	Good	Excellent	
	(percent)	(percent)	(percent)	(percent)	(percent)	
Corn	0	4	18	59	19	
Pasture and range .	2	12	28	47	11	
Soybeans	1	4	20	56	19	





Crop Progress as of October 9, 2022

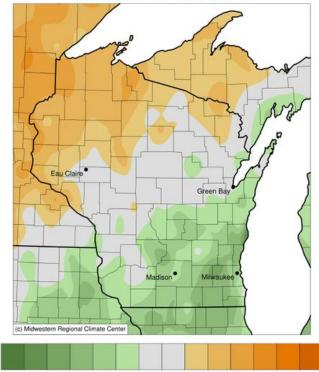
	Districts									State			
Item	NW	NC	NE	WC	С	EC	sw	SC	SE	This week	Last week	Last year	5-year avg
	(percent)	(percent)	(percent)										
Corn dented	96	93	99	95	97	97	99	99	97	97	94	100	94
Corn mature	69	70	67	81	84	84	92	96	92	85	69	89	72
Corn harvested for grain	7	1	2	3	2	1	14	13	7	7	3	22	12
Corn harvested for silage	66	50	79	85	66	75	96	90	96	77	59	94	78
Fall tillage	34	22	20	24	31	35	28	16	23	26	17	28	17
Hay, alfalfa, 4th cutting	97	87	93	98	96	99	99	98	98	97	94	95	88
Soybeans dropping leaves	93	83	91	89	88	95	97	92	95	92	81	97	87
Soybeans harvested	26	18	19	36	25	35	50	43	51	37	11	45	29
Wheat, winter, planted	90	82	71	80	78	81	78	68	74	77	54	72	60
Wheat, winter, emerged	66	30	30	54	51	60	47	28	31	46	35	44	38

Days Suitable for Fieldwork and Soil Moisture Condition as of October 9, 2022

	Districts								State			
Item	NW	NC	NE	WC	С	EC	SW	SC	SE	This week	Last week	Last year
	(days)	(days)										
Days suitable	6.1	6.9	6.5	6.4	6.5	6.0	6.6	6.4	6.5	6.4	6.1	4.7
	(percent)	(percent)										
Topsoil moisture												
Very short	9	0	1	2	0	0	11	7	2	4	2	8
Short	41	7	17	35	5	8	23	21	28	21	14	11
Adequate	50	93	74	63	93	86	65	70	70	73	78	77
Surplus	0	0	8	0	2	6	1	2	0	2	6	4
Subsoil moisture												
Very short	6	1	2	1	0	0	4	3	2	2	1	10
Short	35	9	17	32	6	7	21	19	35	20	15	12
Adequate	59	90	68	67	93	84	73	76	63	75	80	74
Surplus	0	0	13	0	1	9	2	2	0	3	4	4

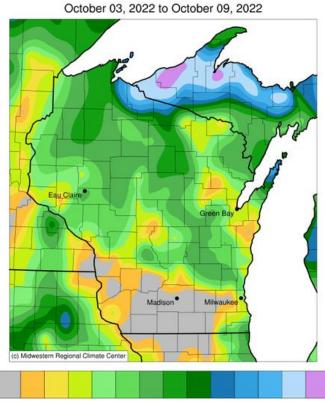
Average Temperature (°F): Departure from 1991-2020 Normals

October 03, 2022 to October 09, 2022



-6 -1 4
Stations from the following networks used: WBAN, COOP, FAA, GHCN, ThreadEx, CoCoRaHS, WMO, ICAO, NWSLI,
Midwestern Regional Climate Center
cli-MATE: MRCC Application Tools Environment
Generated at: 10/11/2022 10:43:45 AM CDT

Accumulated Precipitation (in)



0.01 0.02 0.03 0.05 0.07 0.1 0.15 0.2 0.25 0.3 0.4 0.5 0.75 Stations from the following networks used: WBAN, COOP, FAA, GHCN, ThreadEx, CoCoRaHs, WMO, ICAO, NWSLI,
Midwestern Regional Climate Center cli-MATE: MRCC Application Tools Environment Generated at: 10/11/2022 10:42:41 AM CDT

Weather Information: Week Ending October 9, 2022

District and State	Tempe	rature	Precip	itation	Growing Degree Days 1		
	Average	Departure from Normal ²	Total	Departure from Normal ²	Since April 1	Departure from Normal ²	
Northwest	51.7	4.1	0.20	-0.54	2,104		
North Central	49.7	3.2	0.18	-0.58	1,930	74	
Northeast	50.0	2.5	0.12	-0.62	2,072	156	
West Central	53.6	3.0	0.06	-0.52	2,528	71	
Central	51.3	0.8	0.08	-0.57	2,412	59	
East Central	51.2	0.2	0.06	-0.59	2,346	67	
Southwest	51.9	0.2	0.03	-0.60	2,623	65	
South Central	51.5	-0.7	0.02	-0.69	2,616	48	
Southeast	51.9	-1.0	0.05	-0.70	2,596	40	
Wisconsin	51.3	1.9	0.11	-0.59	2,292	84	

¹ Base 50° F.

² Normal based on 1991-2020 data.