



United States Department of Agriculture National Agricultural Statistics Service

JUNE CROP PRODUCTION

Executive Summary

JUNE 12, 2012

8:30 AM







Field Crops	Fruit	Specialty Crops
Winter Wheat	Citrus	Hops
Sugarcane*		Maple Syrup
Sugarbeets*		
Sweet Potatoes*		

* 2011 Crop Year Revisions



Survey Overview

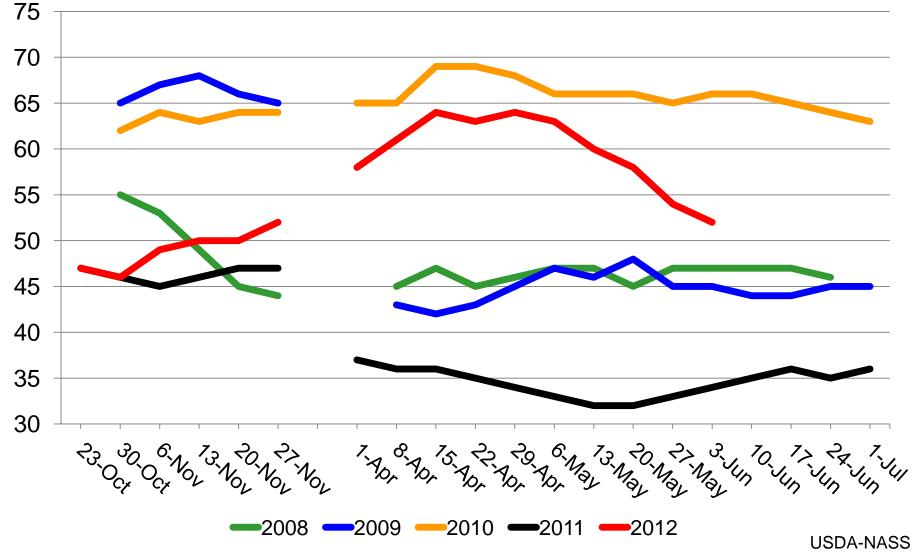


	Ag Yield	Objective Yield	
Survey Type	Farmer Reported	Field Measurement	
Crops Included	Winter & Durum Wheat	Winter Wheat	
States	30	10	
Sample Size	~6,300	1,040	
Collection Period	May 28 – June 6	May 25 – June 1	



Winter Wheat Condition Percent Rated Good to Excellent



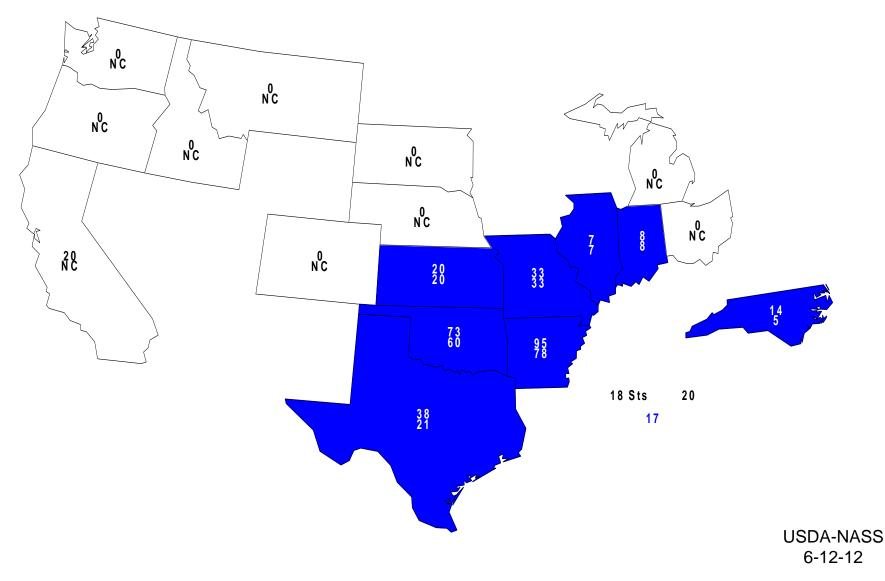


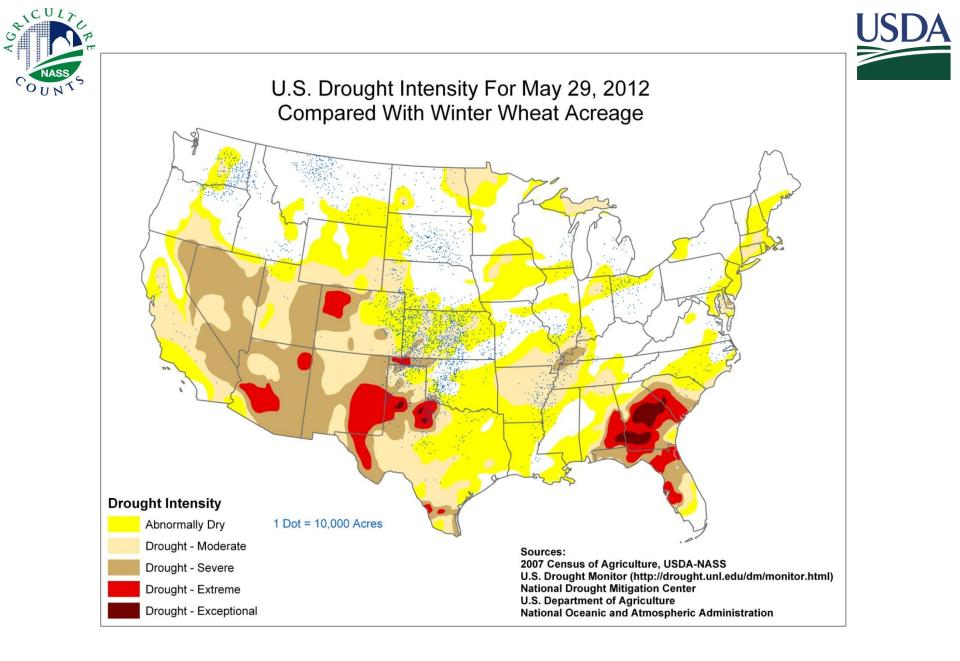
⁶⁻¹²⁻¹²





2012 Winter Wheat Percent Harvested Current Year and Change from 5-Year Average Week Ending June 3, 2012







June 2012 Crop Production



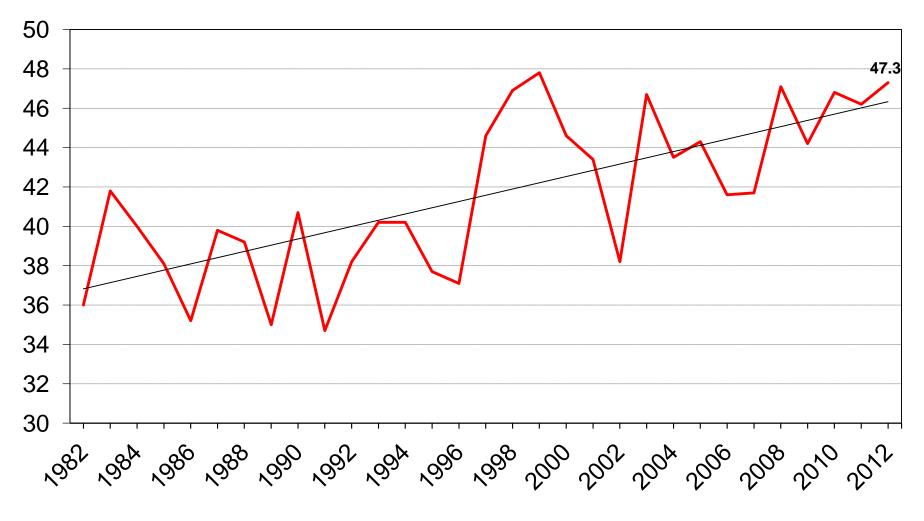
			% Chg	% Chg
		June	from Prev	from Prev
Crop	Unit	2012	Forecast	Season
Winter Wheat:				
Harvested	Mil Ac	35.6	NC	+ 10.1
Yield	Bu/Ac	47.3	- 0.6	+ 2.4
Production	Bil Bu	1.68	- 0.6	+ 12.7
Prod By Class:				
Hard Red	Bil Bu	1.02	- 0.8	+ 31.3
Soft Red	Mil Bu	428	+ <0.1	- 6.4
White	Mil Bu	231	- 0.8	- 9.7



U.S. Winter Wheat Yield



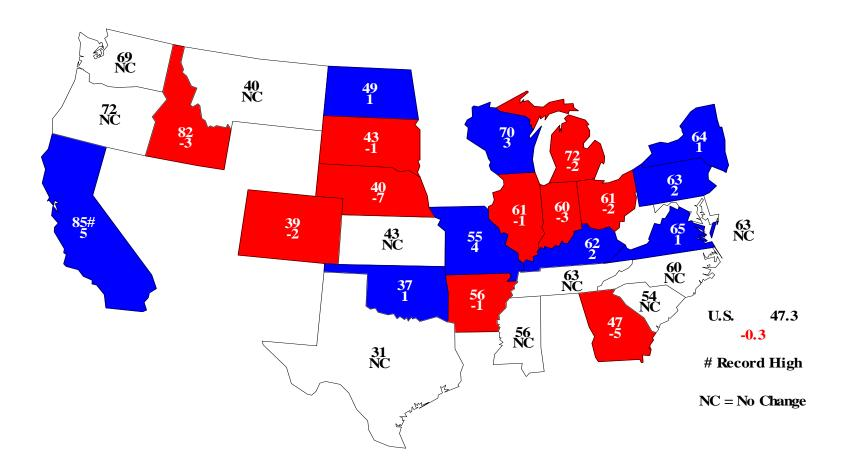
Bushels/acre





Winter Wheat Yield - June 1, 2012 Bushels and Change From Previous Month



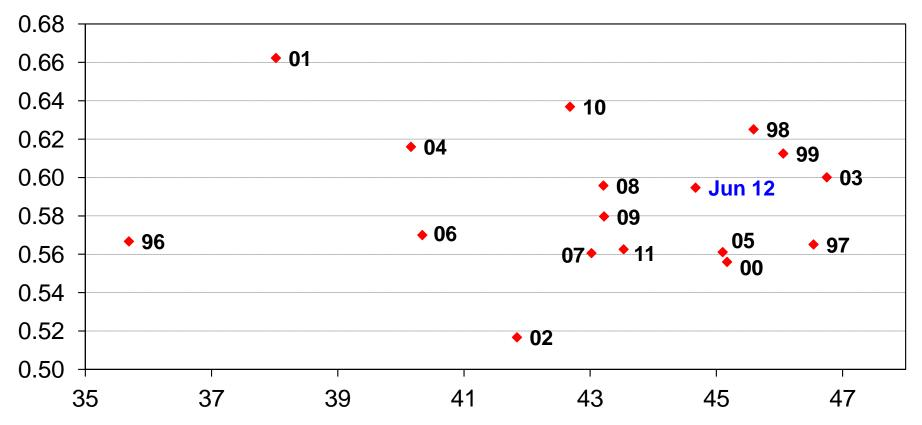




10-State Winter Wheat Region Derived Head Weight vs Heads Per Square Foot







Heads Per Square Foot



June 2012 Crop Production



Crop	Unit	June 2012	% Change from Prev Forecast	% Change from Prev Season
Oranges	Mil Tons	8.96	+ 0.5	+ 0.6
Grapefruit	Mil Tons	1.15	NC	- 9.3
Tangerines and Mandarins	Thou Tons	604	NC	- 4.0
Tangelos	Thou Tons	52.0	NC	NC







0/ Change

Сгор	Unit	June 2012	% Change from Prev Season
Maple Syrup	Mil Gal	1.91	- 31.7
Hops	Thou Ac	30.8	+ 3.4







			% Chg	% Chg
		June	from Prev	from Prev
Сгор	Unit	2012	Estimate	Season
All Sugarcane:				
Harvested	Thou Ac	873	- 0.2	- 0.6
Yield	Tons/Ac	33.7	+ 0.6	+ 8.0
Production	Mil Tons	29.4	+ 0.3	+ 7.4
Sugarbeets:				
Harvested	Mil Ac	1.21	NC	+ 4.9
Yield	Tons/Ac	23.8	+ 0.4	- 14.1
Production	Mil Tons	28.8	+ 0.1	- 10.0



			% Chg	% Chg
		June	from Prev	from Prev
Сгор	Unit	2012	Estimate	Season
Sweet Potatoes:				
Harvested	Thou Ac	130	- 0.5	+ 10.9
Yield	Cwt/Ac	208	NC	+ 2.0
Production	Mil Cwt	27.0	- 0.3	+ 13.1





United States Department of Agriculture National Agricultural Statistics Service

Upcoming Reports

- June 28 Agricultural Prices Cherry Production
- June 29 Acreage Grain Stocks Rice Stocks Quarterly Hogs and Pigs
- July 6 Noncitrus Fruits and Nuts Annual
- July 11 Crop Production





United States Department of Agriculture National Agricultural Statistics Service

All Reports Available At

www.nass.usda.gov

For Questions

202-720-2127 800-727-9540 nass@nass.usda.gov