





### JUNE CROP PRODUCTION

**Executive Summary** 



### **Contents**



Field Crops	Fruit	Specialty Crops
Winter Wheat	Citrus	Hops
Sugarcane*		Maple Syrup
Sugarbeets*		
Sweet Potatoes*		

\*2012 Crop Year Revisions



## **Survey Overview**



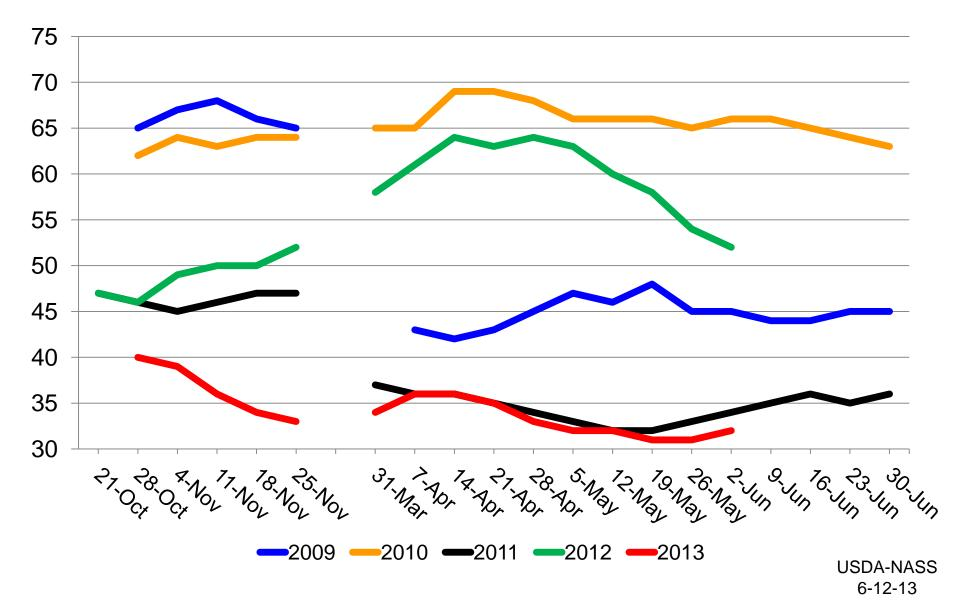
	Ag Yield	Objective Yield	
Survey Type	Farmer Reported	Field Measurement	
Crops Included	Winter & Durum Wheat	Winter Wheat	
States	30	10	
Sample Size	~5,300	1,040	
Collection Period	May 28 – June 6	May 25 – June 1	



## Winter Wheat Condition

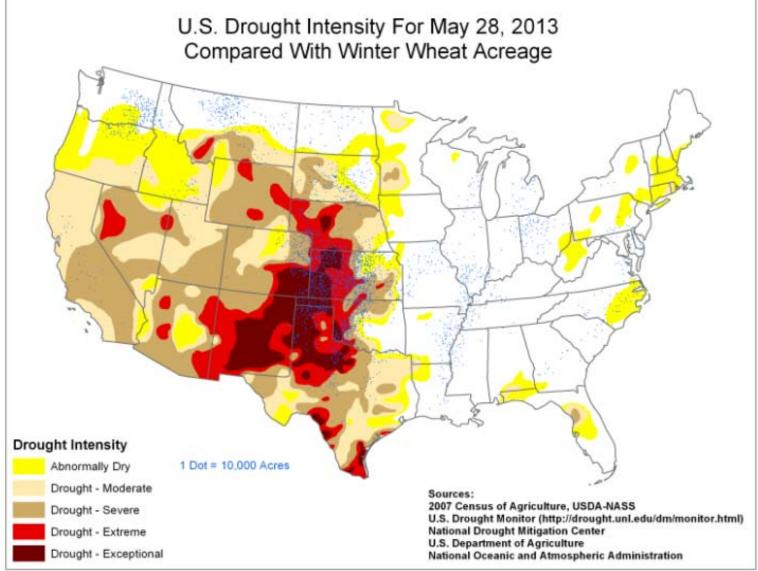


#### Percent Rated Good to Excellent











# **June 2013 Crop Production**



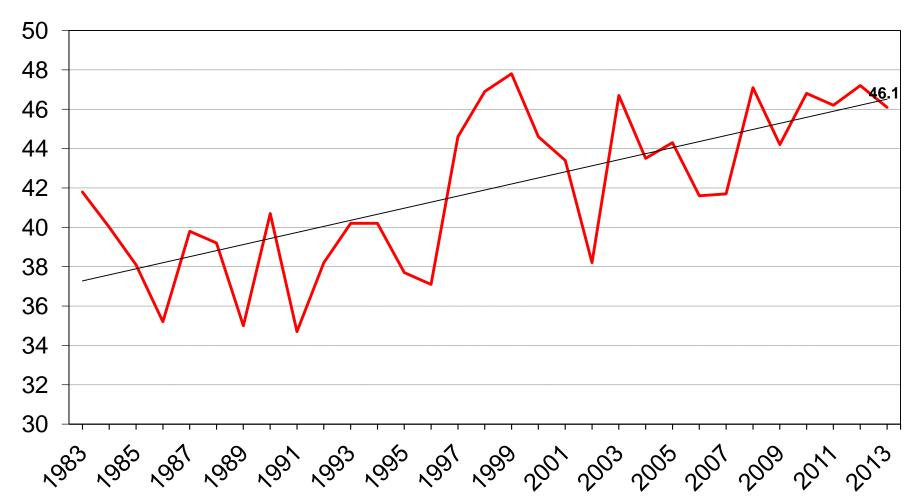
			% Chg	% Chg
		June	from Prev	from Prev
Crop	Unit	2013	Forecast	Season
Winter Wheat:				
Harvested	Mil Ac	32.7	NC	- 6.1
Yield	Bu/Ac	46.1	+ 1.5	- 2.3
Production	Bil Bu	1.51	+ 1.6	- 8.3
Prod By Class:				
Hard Red	Mil Bu	781	+ 1.7	- 22.2
Soft Red	Mil Bu	509	+ 1.6	+ 21.2
White	Mil Bu	219	+ 1.0	-1.2



### U.S. Winter Wheat Yield



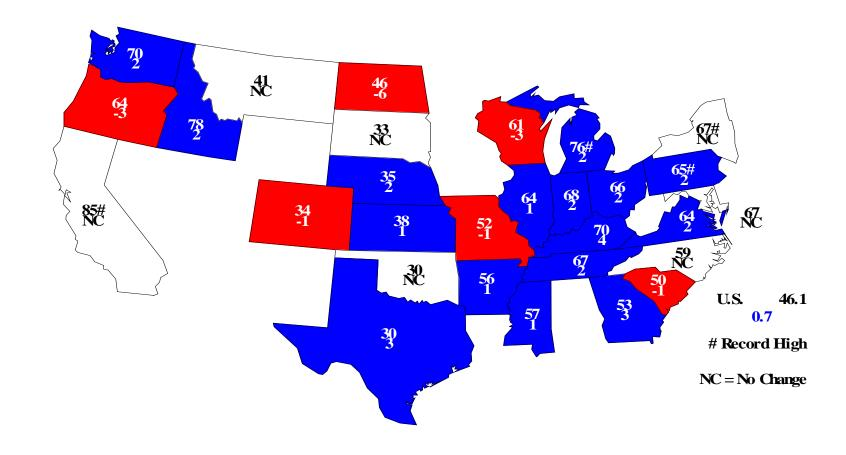
#### Bushels/acre





# Winter Wheat Yield - June 1, 2013 Bushels and Change From Previous Month



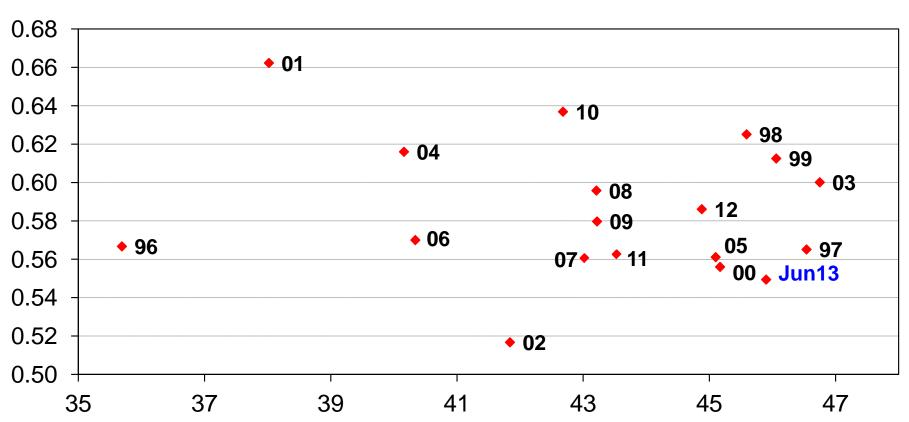




# 10-State Winter Wheat Region Derived Head Weight vs Heads Per Square Foot



#### Grams/head



Heads Per Square Foot



# **June 2013 Crop Production**



Crop	Unit	June 2013	% Change from Prev Forecast	% Change from Prev Season
Oranges	Mil Tons	8.42	- 2.1	- 6.5
Grapefruit	Mil Tons	1.17	+ 0.3	+ 1.0
Tangerines and Mandarins	Thou Tons	707	- 0.4	+ 9.1
Tangelos	Thou Tons	45.0	NC	- 13.5



# **June 2013 Crop Production**



		% Change		
		June	from Prev	
Crop	Unit	2013	Season	
Maple Syrup	Mil Gal	3.25	+ 70.5	
Hops	Thou Ac	35.0	+ 9.7	



# **2012 Revisions – Sugar Crops**



			% Chg	% Chg
		June	from Prev	from Prev
Crop	Unit	2013	Estimate	Season
All Sugarcane:				
Harvested	Thou Ac	902	+ 0.7	+ 3.4
Yield	Tons/Ac	35.7	- 0.6	+ 6.6
Production	Mil Tons	32.2	+ 0.1	+ 10.3
Sugarbeets:				
Harvested	Mil Ac	1.20	NC	- 0.7
Yield	Tons/Ac	29.3	NC	+ 23.1
Production	Mil Tons	35.2	NC	+ 21.9



## **2012 Revisions – Sweet Potatoes**



Crop	Unit	June 2013	% Chg from Prev Estimate	% Chg from Prev Season
Стор	Offic	2013	LStillate	Jeason
<b>Sweet Potatoes:</b>				
Harvested	Thou Ac	127	NC	- 2.4
Yield	Cwt/Ac	209	NC	+ 0.5
<b>Production</b>	Mil Cwt	26.5	NC	- 1.8





# United States Department of Agriculture National Agricultural Statistics Service

#### **Upcoming Reports**

June 27 Agricultural Prices

June 28 Acreage

**Grain Stocks** 

Quarterly Hogs and Pigs

July 11 Crop Production







### All Reports Available At

www.nass.usda.gov

### For Questions

202-720-2127 800-727-9540 nass@nass.usda.gov