



United States Department of Agriculture National Agricultural Statistics Service

JUNE CROP PRODUCTION

Executive Summary

JUNE 11, 2014

12:00 PM







Field Crops	Fruit	Specialty Crops
Winter Wheat	Citrus	Hops
Sugarcane*	Prunes	Maple Syrup
Sugarbeets*		
Sweet Potatoes*		

*2013 Crop Year Revisions



Survey Overview



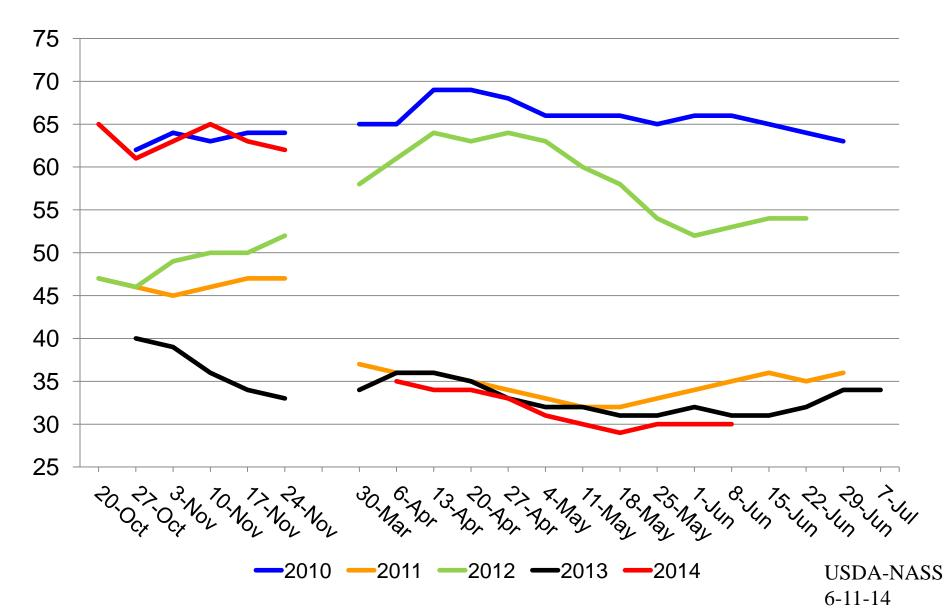
	Ag Yield	Objective Yield	
Survey Type	Farmer Reported	Field Measurement	
Crops Included	Winter & Durum Wheat	Winter Wheat	
States	30	10	
Sample Size	~5,300	1,040	
Collection Period	May 28 – June 5	May 24 – June 1	



Winter Wheat Condition



Percent Rated Good to Excellent

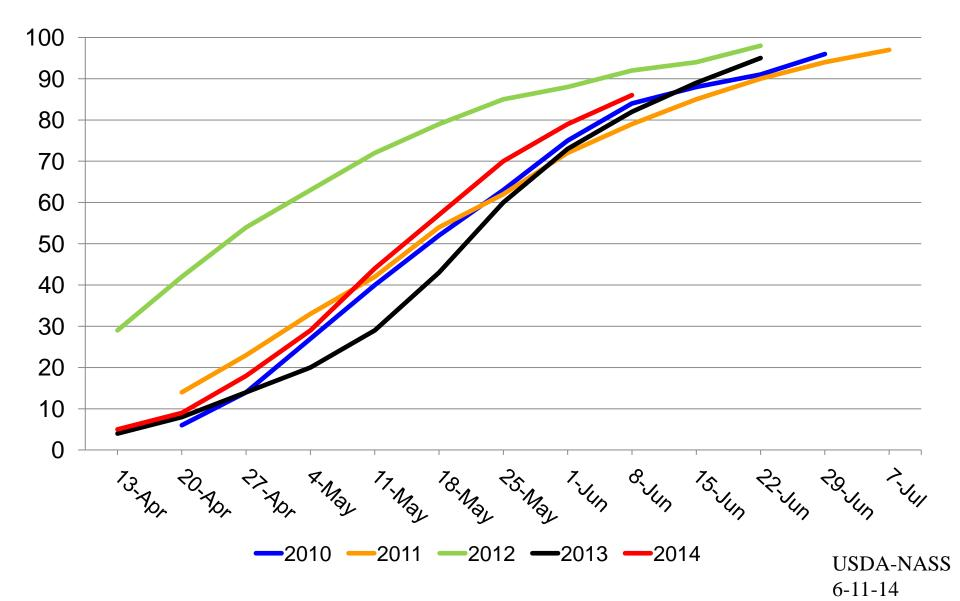


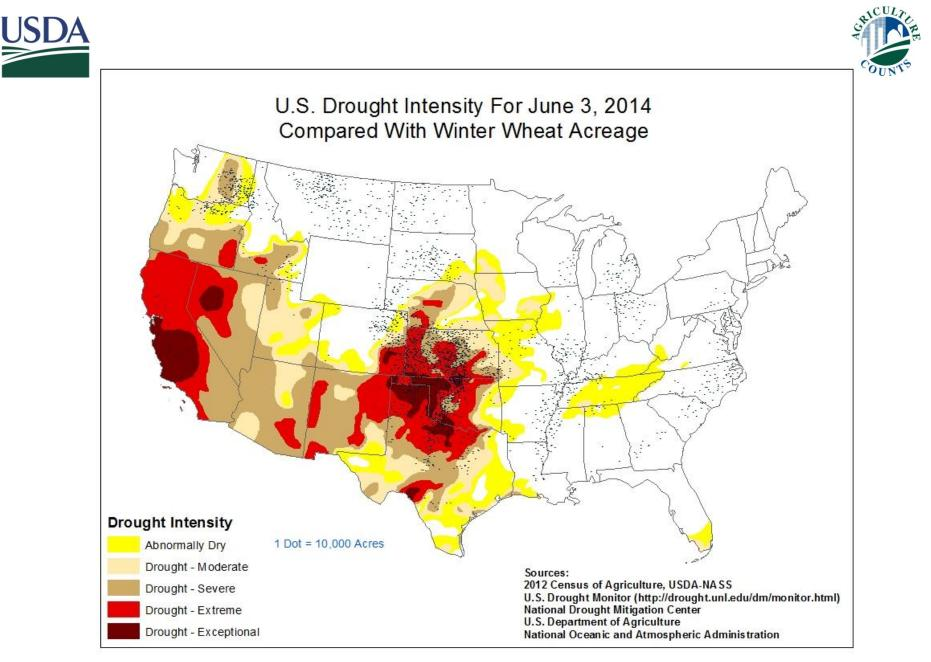


Winter Wheat Progress



Percent Headed











			% Chg	% Chg
		June	from Prev	from Prev
Crop	Unit	2014	Forecast	Season
Winter Wheat:				
Harvested	Mil Ac	32.6	NC	+0.5
Yield	Bu/Ac	42.4	-1.6	-10.5
Production	Bil Bu	1.38	-1.5	-10.0
Prod By Class:				
Hard Red	Mil Bu	720	-3.4	-3.2
Soft Red	Mil Bu	454	+1.6	-19.6
White	Mil Bu	206	-1.4	-8.4

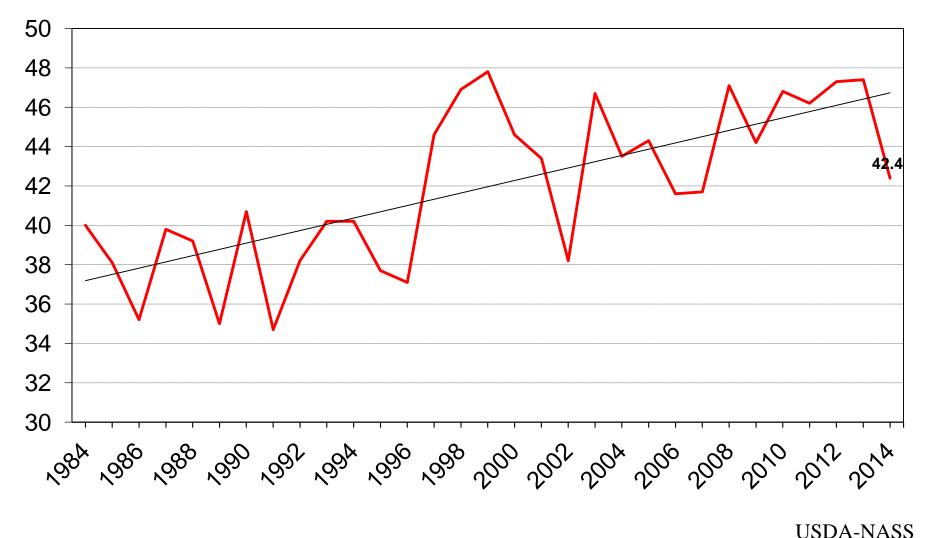


U.S. Winter Wheat Yield



6-11-14

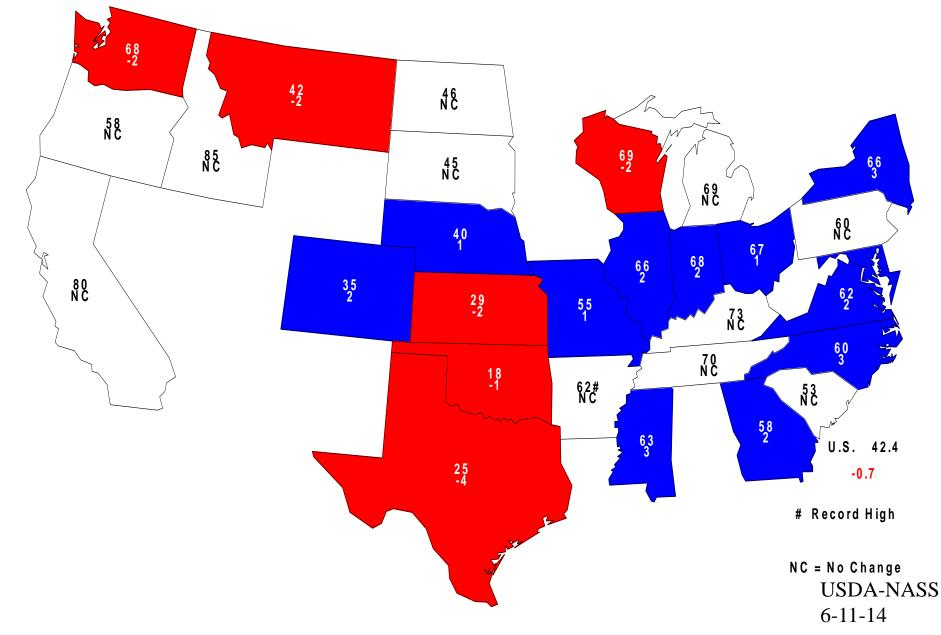
Bushels/acre





June 1, 2014 Winter Wheat Yield Bushels and Change From Previous Month

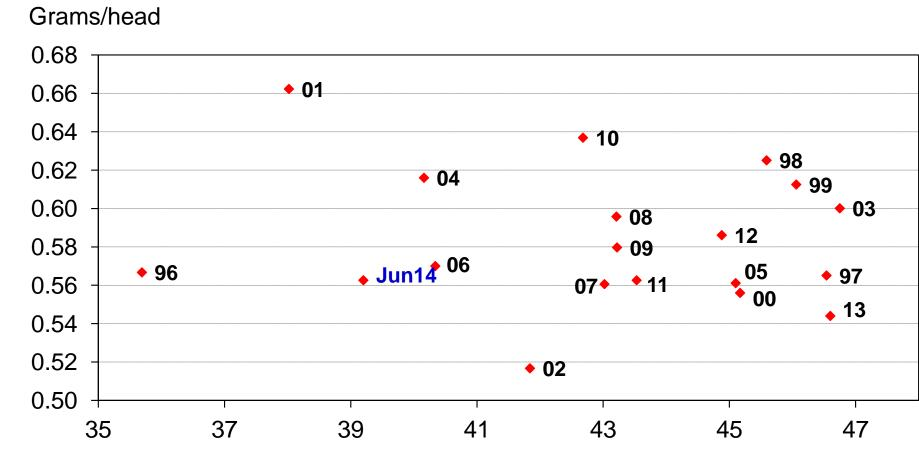






10-State Winter Wheat Region Derived Head Weight vs Heads Per Square Foot





Heads Per Square Foot





	Row Count	Fruit Maturity
Survey Type	Field Staff Observations	Laboratory Tests
Crops Included	Oranges, Grapefruit, Tangerines, Tangelos	Valencia Oranges
Sample Size	1,081 groves not harvested during previous survey (1,043 are Valencia oranges)	58 samples not harvested during previous survey, <10 collected insufficient for testing
Collection Period	June 2-3	June 2-3







Crop	Unit	June 2014	% Change from Prev Forecast	% Change from Prev Season
Oranges	Mil Tons	6.94	-3.7	-16.1
Grapefruit	Mil Tons	1.07	NC	-11.5
Tangerines and Mandarins	Thou Tons	676	NC	-1.2
Tangelos	Thou Tons	40.0	NC	-11.1







Crop	Unit	June 2014	% Change from Prev Season
Maple Syrup	Mil Gal	3.17	-10.1
Hops	Thou Ac	38.4	+9.0
Prunes (California)	Thou Tons	95.0	+11.8





			% Chg	% Chg
		June	from Prev	from Prev
Сгор	Unit	2014	Estimate	Season
All Sugarcane:				
Harvested	Thou Ac	911	+0.5	+0.9
Yield	Tons/Ac	33.8	-2.6	-5.3
Production	Mil Tons	30.8	-2.2	-4.5
Sugarbeets:				
Harvested	Mil Ac	1.15	- <0.1	-4.2
Yield	Tons/Ac	28.4	-0.4	-3.1
Production	Mil Tons	32.8	-0.1	-6.8





			% Chg	% Chg
		June	from Prev	from Prev
Crop	Unit	2014	Estimate	Season
Sweet Potatoes:				
Harvested	Thou Ac	113	NC	-10.6
Yield	Cwt/Ac	219	NC	+4.8
Production	Mil Cwt	24.8	NC	-6.4





United States Department of Agriculture National Agricultural Statistics Service

Upcoming Reports

- June 20 Cattle on Feed
- June 27 Agricultural Prices Quarterly Hogs and Pigs
- June 30 Acreage Grain Stocks
- July 11 Crop Production





United States Department of Agriculture National Agricultural Statistics Service

All Reports Available At

www.nass.usda.gov

For Questions

202-720-2127 800-727-9540 nass@nass.usda.gov