



# United States Department of Agriculture National Agricultural Statistics Service

#### **JULY CROP PRODUCTION**

**Executive Summary** 



#### **Contents**



Field Crops	Fruit and Nuts	Specialty Crops
Winter Wheat	Citrus	Tobacco
Other Spring Wheat	Apricots	
Durum Wheat	Almonds	
Barley		
Oats		



### **Survey Overview**



	Ag Yield	Objective Yield
Survey Type	Farmer Reported	Field Measurement
Crops Included	Winter, Spring & Durum Wheat, Oats, Barley, Tobacco	Winter Wheat
States	35	10
Sample Size	~8,100	1,410
Collection Period	June 26 – July 7	June 24 – July 1





			% Change from	% Change from
		July	<b>Previous</b>	<b>Previous</b>
Crop	Unit	2014	Forecast	Season
Winter Wheat				
Harvested	Mil Ac	32.4	* NC	+ < 0.1
Yield	Bu/Ac	42.2	-0.5	-11.0
<b>Production</b>	Bil Bu	1.37	-1.0	-10.9

<sup>\*</sup> No change from June Acreage





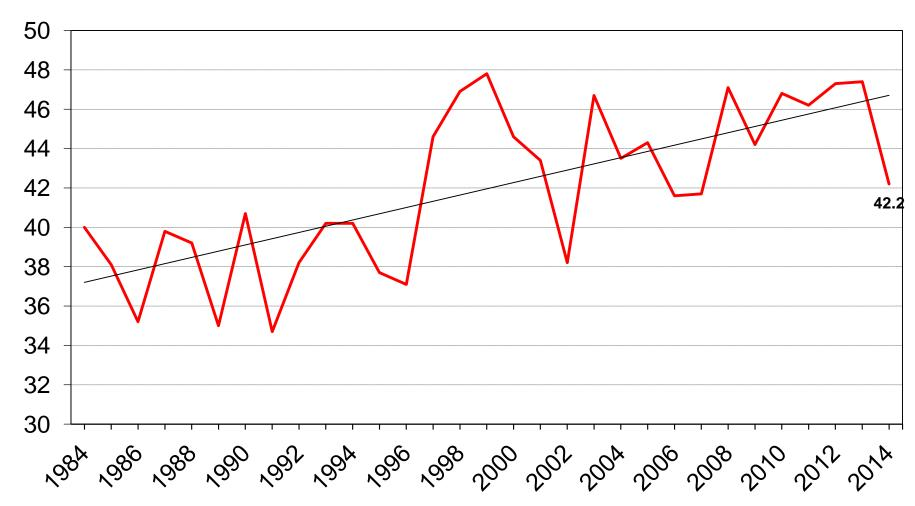
			% Change from	% Change from
		July	<b>Previous</b>	<b>Previous</b>
Crop	Unit	2014	Forecast	Season
Winter Wheat Pr	oduction by Cla	ass		
Hard Red	Mil Bu	703	-2.4	-5.5
Soft Red	Mil Bu	458	+0.9	-18.9
White	Mil Bu	206	+ < 0.1	-8.4



#### U.S. Winter Wheat Yield



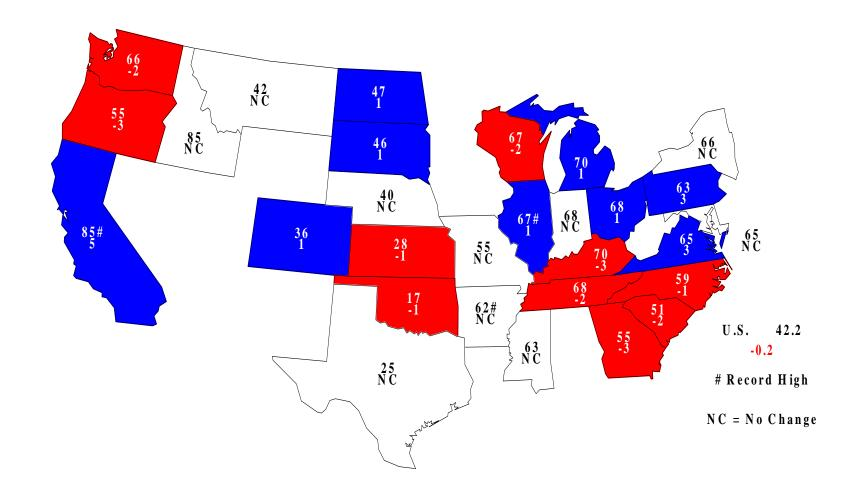
#### Bushels/acre





# Winter Wheat Yield - July 1, 2014 Bushels and Change From Previous Month









### Winter Wheat Objective Yield - July

#### Percent of Samples Processed in the Lab

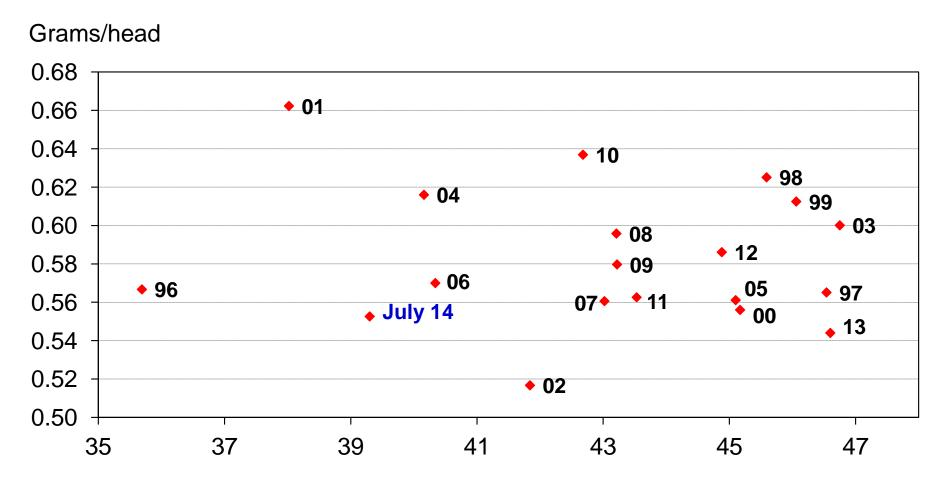
Year	Mature	
	Percent	
2010	58	
2011	60	
2012	77	
2013	55	
2014	58	



## 10-State Winter Wheat Region



#### Derived Head Weight vs Heads Per Square Foot



Heads Per Square Foot



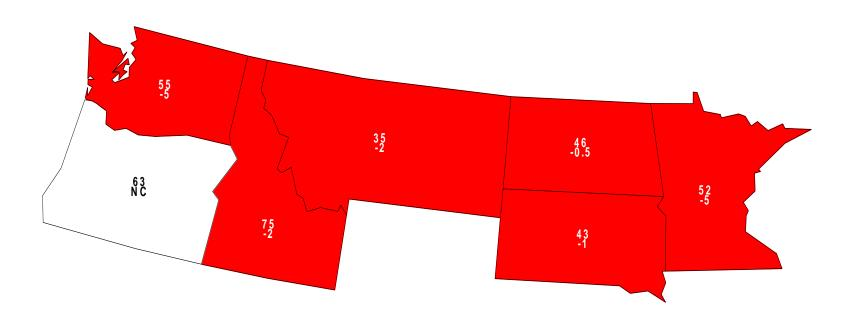


			% Change from	% Change from
		July	<b>Previous</b>	<b>Previous</b>
Crop	Unit	2014	Forecast	Season
Other Spring Whe	eat			
Harvested	Mil Ac	12.4	NC	+9.4
Yield	Bu/Ac	45.5		-3.4
<b>Production</b>	Mil Bu	565		+5.8



# July 1, 2014 Other Spring Wheat Yield Bushels and Change From Previous Year





U.S. 45.5 -1.6

NC = No Change





			% Change from	% Change from
		July	<b>Previous</b>	Previous
Crop	Unit	2014	Forecast	Season
Durum Wheat				
Harvested	Mil Ac	1.42	NC	-0.2
Yield	Bu/Ac	42.1		-3.4
<b>Production</b>	Mil Bu	59.6		-3.7





			% Change from	% Change from
		July	<b>Previous</b>	<b>Previous</b>
Crop	Unit	2014	Forecast	Season
All Wheat				
Harvested	Mil Ac	46.2	NC	+2.4
Yield	Bu/Ac	43.1		-8.7
<b>Production</b>	Bil Bu	1.99		-6.5





			% Change from	% Change from
		July	<b>Previous</b>	<b>Previous</b>
Crop	Unit	2014	Forecast	Season
Oats				
Harvested	Mil Ac	1.15	NC	+11.9
Yield	Bu/Ac	65.5		+2.3
Production	Mil Bu	75.5		+14.6
Barley				
Harvested	Mil Ac	2.63	NC	-12.2
Yield	Bu/Ac	71.2		-0.7
Production	Mil Bu	187		-12.9

USDA-NASS 7-11-14





			% Change from	% Change from
Crop	Unit	July 2014	Previous Forecast	Previous Season
Oranges	Mil Tons	6.94	-0.1	-16.1
Grapefruit	Mil Tons	1.05	-1.2	- 2.5
Lemons	Thou Tons	871	NC	-4.5
Tangerines and Mandarins	Thou Tons	668	-1.2	-2.3





			% Change from	% Change from
Crop	Unit	July 2014	Previous Forecast	Previous Season
Tobacco Flue-Cured	Mil Lbs	536		+18.1
Almonds	Bil Lbs	2.10	+7.7	+4.5
Apricots	Thou Tons	61.5		





## United States Department of Agriculture National Agricultural Statistics Service

#### **Upcoming Reports**

July 17 Non-Citrus Fruits and Nuts Annual

July 25 Cattle

Cattle on Feed

July 31 Agricultural Prices

August 12 Crop Production







#### All Reports Available At

www.nass.usda.gov

#### For Questions

202-720-2127 800-727-9540 nass@nass.usda.gov