



United States Department of Agriculture National Agricultural Statistics Service

June Crop Production

Executive Summary

Hubert Hamer, Director Statistics Division

June 10, 2015 12:00 P.M.





Contents

Field Crops	Fruit & Nuts	Specialty Crops
Winter Wheat	Citrus	Maple Syrup
Sugarcane*	Prunes	
Sugarbeets*		
Sweet Potatoes*		

^{* 2014} Crop Year Revisions





Survey Overview

	Ag Yield	Objective Yield
Survey Type	Farmer Reported	Field Measurement
Crops Included	Winter and Durum Wheat	Winter Wheat
States	30	10
Sample Size	5,009	1,090
Collection Period	May 27-June 5	May 25-June 1



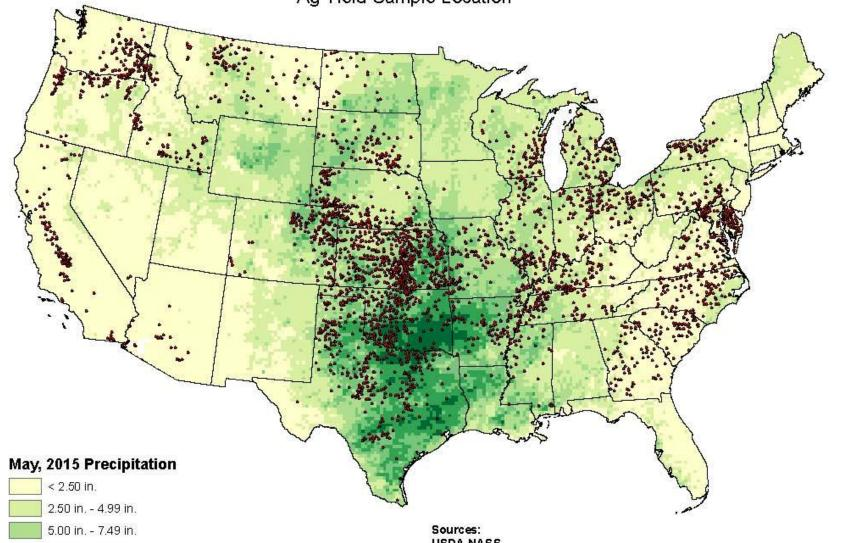
7.50 in. - 9.99 in.

15.00 in. +

10.00 in. - 14.99 in.

U.S. Precipitation For May, 2015 Compared with Ag Yield Sample Location





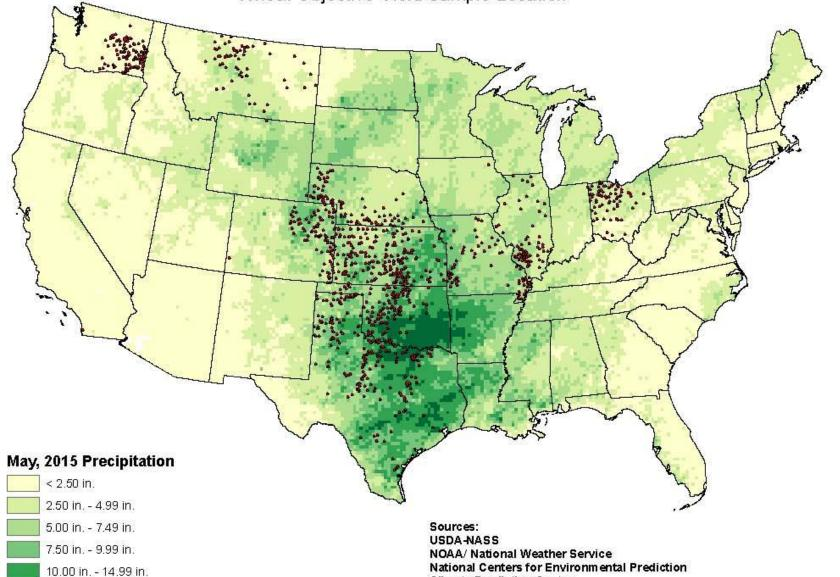
USDA-NASS
NOAA/ National Weather Service
National Centers for Environmental Prediction
Climate Prediction Center
National Center for Weather and Climate Prediction



15.00 in. +

U.S. Precipitation For May, 2015 Compared with Wheat Objective Yield Sample Location





Climate Prediction Center

National Center for Weather and Climate Prediction

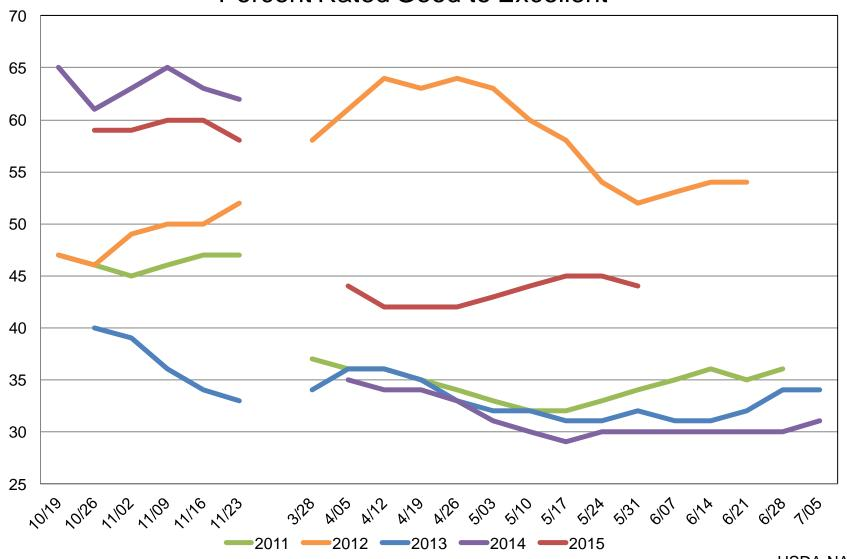


Percent



U.S. Winter Wheat Condition

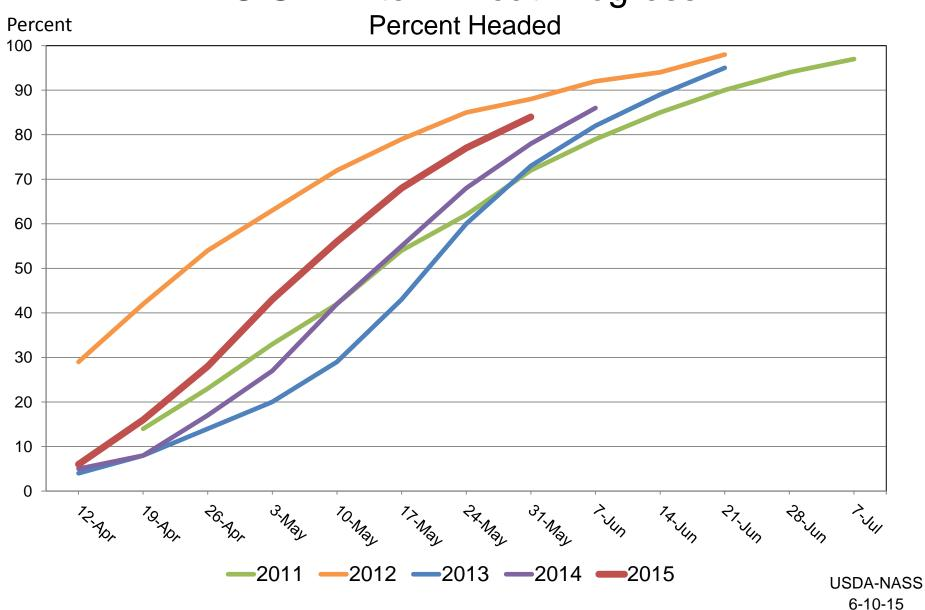








U.S. Winter Wheat Progress







June 2015 Crop Production

Crop	Unit	June 2015	% Change From Previous Forecast	% Change From Previous Season
Wheat, Winter				
Harvested	Mil Ac	33.8	NC	+4.7
Yield	Bu/Ac	44.5	+2.3	+4.5
Production	Bil Bu	1.51	+2.3	+9.3
Prod by Class				
Hard Red	Mil Bu	887	+4.0	+20.3
Soft Red	Mil Bu	414	-0.4	-9.1
White	Mil Bu	204	+0.5	+10.6

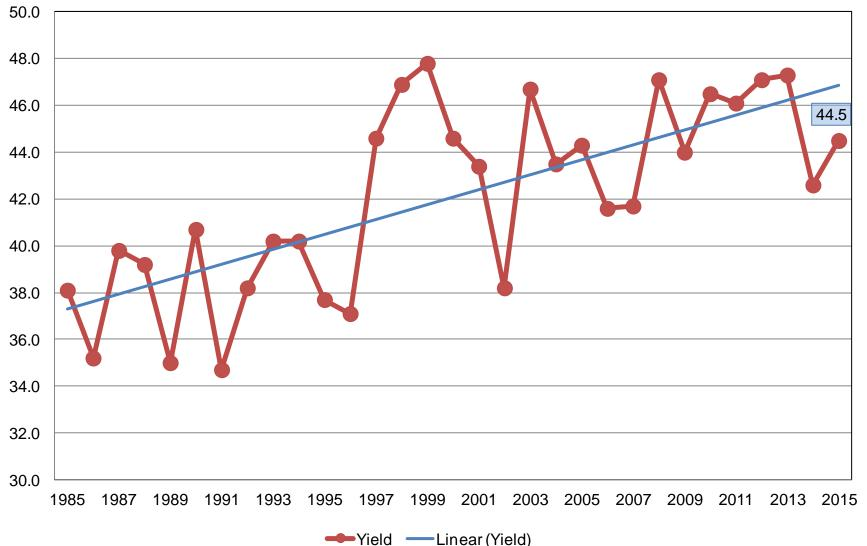


Bushels per Acre



Winter Wheat Yield

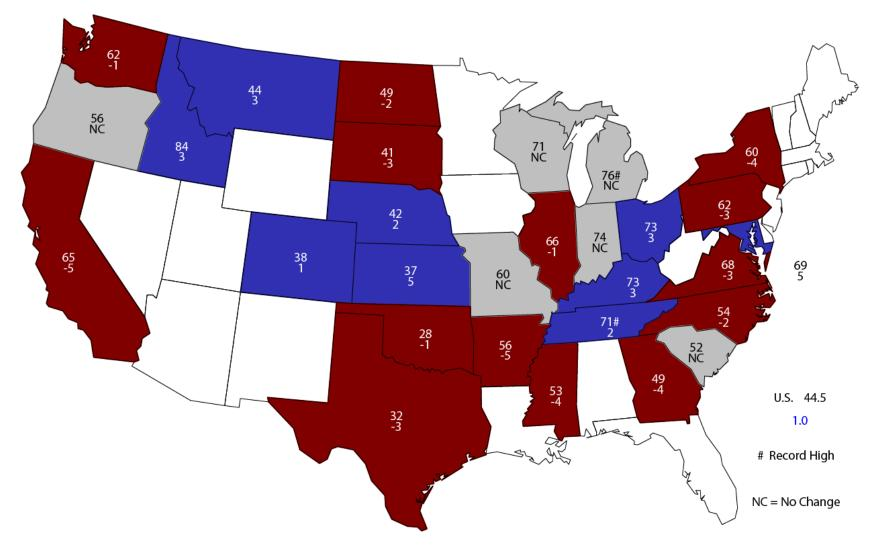






June 1, 2015 Winter Wheat Yield Bushels and Change From Previous Month





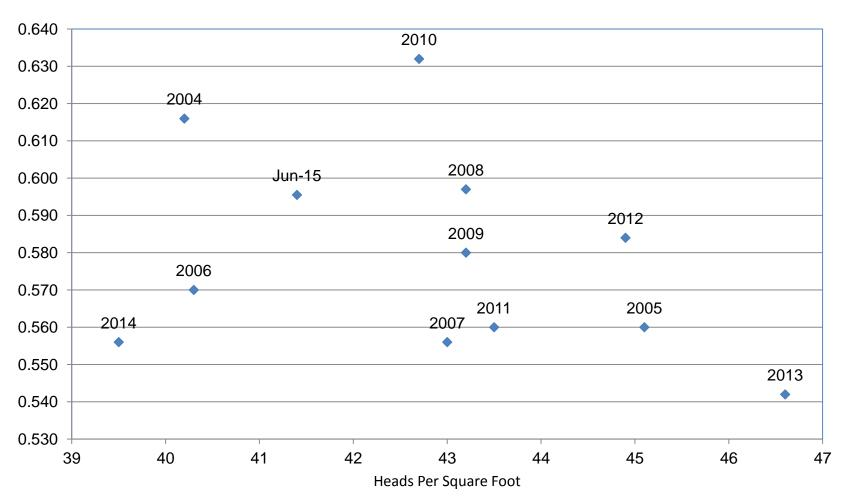






Heads Per Square Foot vs. Implied Head Weight









Survey Overview Florida Citrus

	Fruit Maturity	Row Count
Survey Type	Laboratory Tests	Field Observations
Crops Included	Valencias	Oranges, Grapefruit, tangelos, Late tangerines
Sample Size	14 samples	170,524 rows
Collection Period	June 1-2	June 1-2
Test Period	June 3	





June 2015 Crop Production

Crop	Unit	June 2015	% Change From Previous Forecast	% Change From Previous Season
Production				
Oranges	Mil Tons	6.43	NC	-4.9
Grapefruit	Thou Tons	982	+0.2	-6.2
Tangelos	Thou Tons	32.0	NC	-20.0
Tangerines & Mandarins	Thou Tons	758	NC	+3.3





June 2015 Crop Production

Crop	Unit	June 2015	% Change From Previous Forecast	% Change From Previous Season
Production				
Maple Syrup	Mil Gal	3.41	NA	+6.3
Prunes, dried (CA)	Thou Tons	100	NA	-3.8
Acreage				
Hops	Thou Ac	44.0	NA	+15.7





2014 Revisions – Sugarcane

Crop	Unit	June 2015	% Change From Previous Estimate	% Change From Previous Season
Sugarcane				
Harvested	Thou Ac	870	-0.4	-4.4
Yield	Tons/Ac	35.0	-2.0	+3.6
Production	Mil Tons	30.4	-2.4	-1.1





2014 Revisions – Sugarbeets

Crop	Unit	June 2015	% Change From Previous Estimate	% Change From Previous Season
Sugarbeets				
Planted	Mil Ac	1.16	+0.2	-2.9
Harvested	Mil Ac	1.15	-<0.1	-0.6
Yield	Tons/Ac	27.4	NC	-3.5
Production	Mil Tons	31.4	-0.1	-4.3





2014 Revisions - Sweet Potatoes

Crop	Unit	June 2015	% Change From Previous Estimate	% Change From Previous Season
Sweet Potatoes				
Harvested	Thou Ac	135	NC	+19.4
Yield	Cwt/Ac	219	NC	NC
Production	Mil Cwt	29.6	NC	+19.4





Upcoming Reports

Release Date	Report Title
June 19	Cattle on Feed
June 26	Quarterly Hogs and Pigs
June 29	Agricultural Prices
June 30	Acreage Grain Stocks Rice Stocks
July 10	Crop Production





United States Department of Agriculture National Agricultural Statistics Service

All Reports Available At

www.nass.usda.gov

For Questions

202-720-2127 800-727-9540 nass@nass.usda.gov