



United States Department of Agriculture National Agricultural Statistics Service

May Crop Production

Executive Summary

Lance Honig, Chief Crops Branch

May 10, 2016 12:00 P.M.





Contents

Field Crops	Fruit & Nuts
Winter Wheat	Citrus
Hay Stocks	Peaches (CA)
Cotton	Almonds (CA)
Tobacco	
Potatoes	





Survey Overview

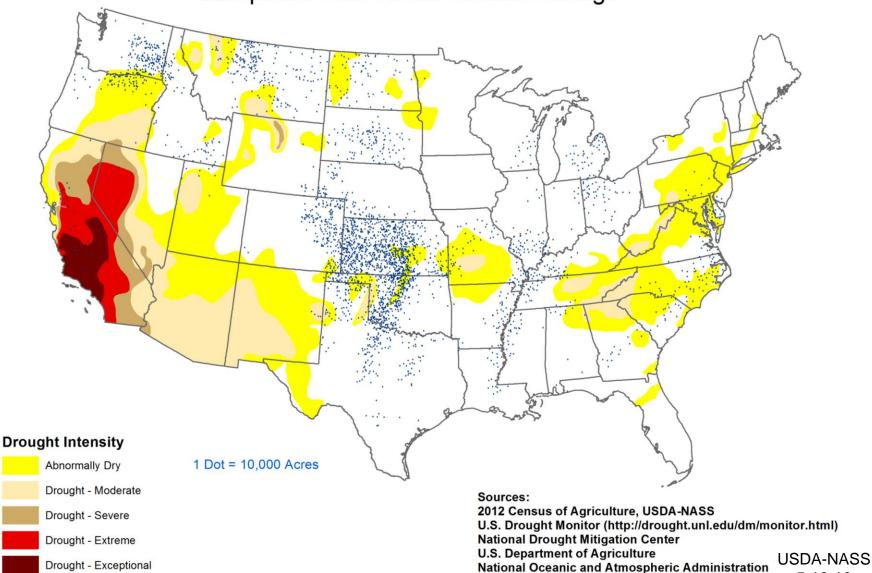
	Ag Yield	Objective Yield
Survey Type	Farmer Reported	Field Measurement
Crops Included	Winter and Durum Wheat, Hay Stocks	Winter Wheat
States	All except AK and HI	KS, OK, TX
Sample Size	11,711	355
Collection Period	Apr 29-May 5	Apr 25-May 1





5-10-16

U.S. Drought Intensity For May 3, 2016 Compared With Winter Wheat Acreage



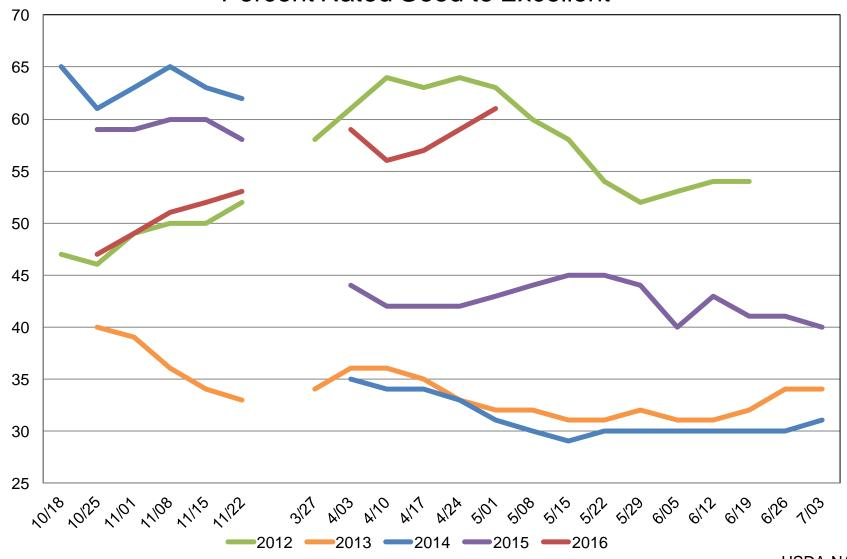


Percent



U.S. Winter Wheat Condition







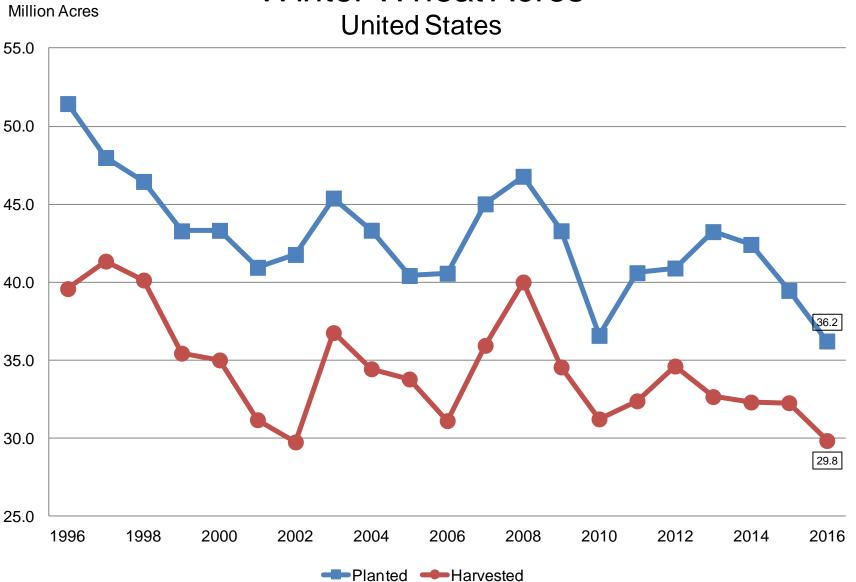


Crop	Unit	May 2016	% Change From Previous Forecast	% Change From Previous Season
Wheat, Winter				
Harvested	Mil Ac	29.8	NA	-7.5
Yield	Bu/Ac	47.8	NA	+12.5
Production	Bil Bu	1.43	NA	+4.2





Winter Wheat Acres

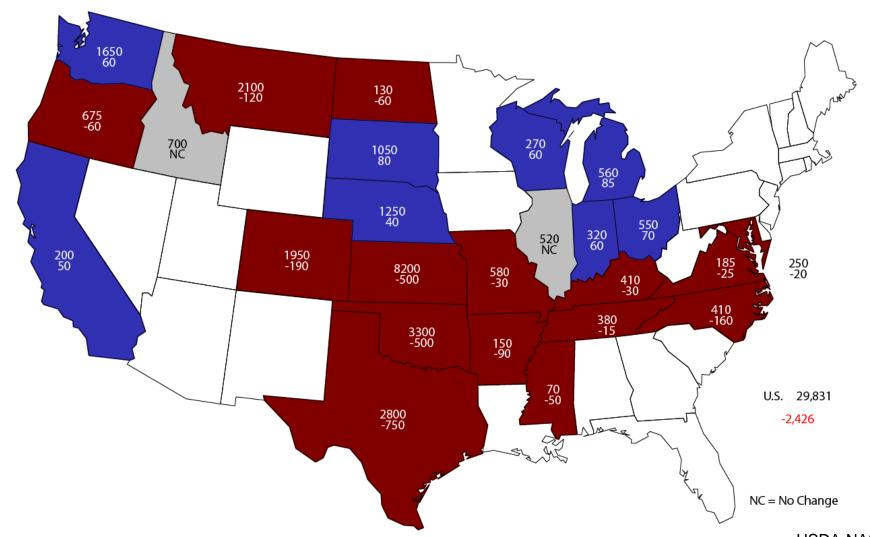






2016 Winter Wheat Harvested Area

(000) Acres and Change From Previous Year

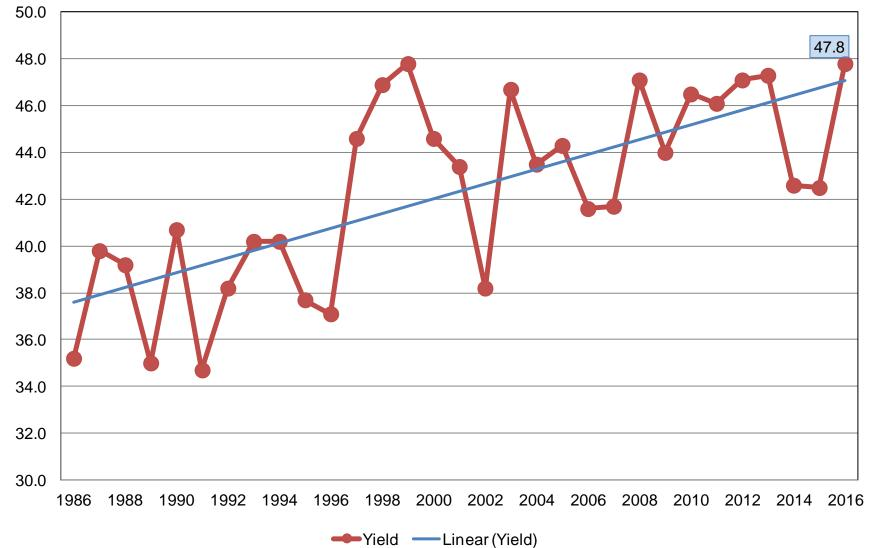






Winter Wheat Yield



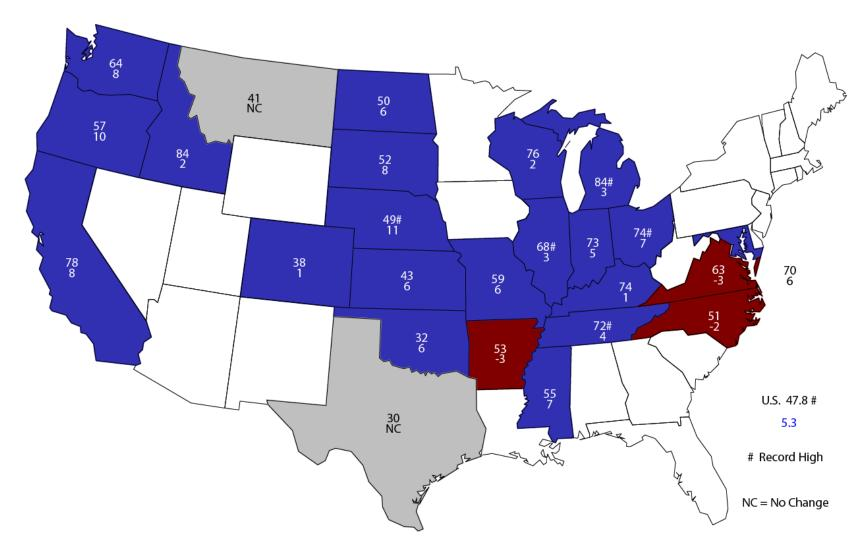








Bushels and Change From Previous Year



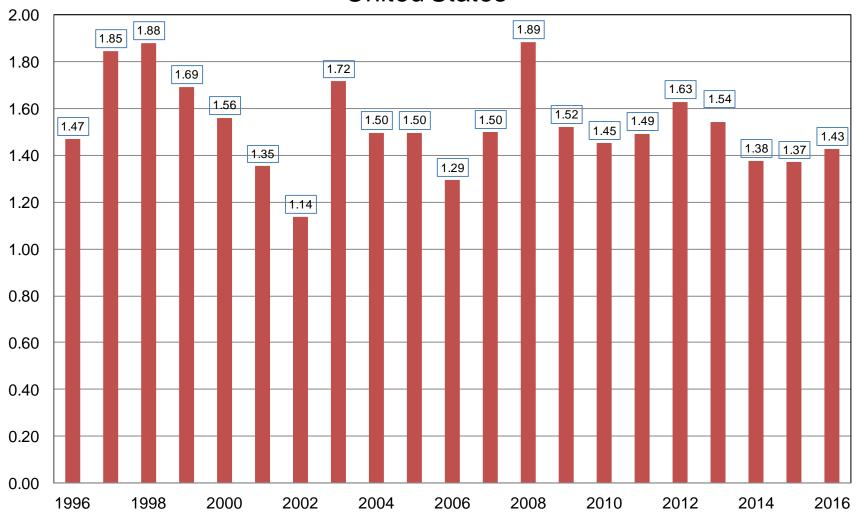




Winter Wheat Production



United States







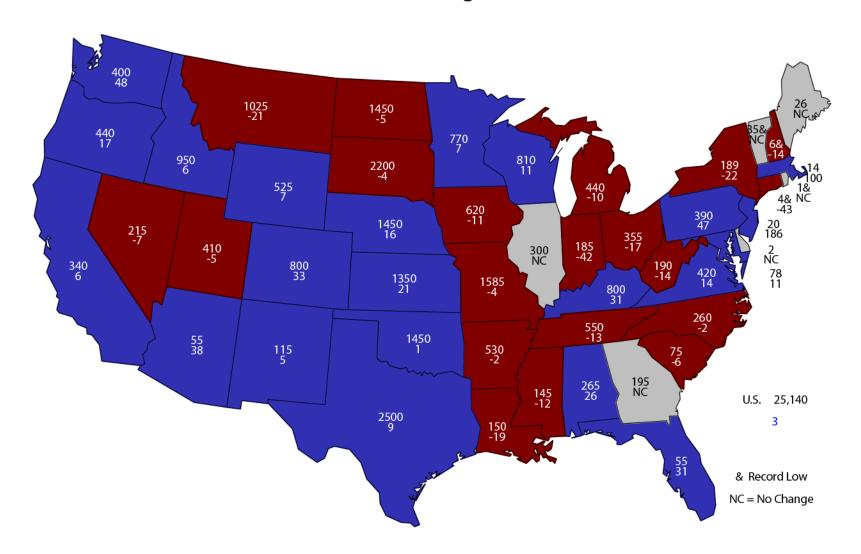
			% Change From	% Change From
Crop	Unit	May 2016	Previous Estimate	Previous Season
All Hay				
Stocks	Mil Tons	25.1	NA	+2.5





May 1, 2016 Hay Stocks

(000) Tons and Percent Change From Previous Year







Crop	Unit	May 2016	% Change From Previous Forecast	% Change From Previous Season
Production				
Oranges	Mil Tons	5.82	+4.1	-8.7
Grapefruit	Thou Tons	825	+0.7	-7.3
Tangelos	Thou Tons	17.6	NC	-41.5
Tangerines & Mandarins	Thou Tons	947	NC	+10.8





Crop	Unit	May 2016	% Change From Previous Forecast	% Change From Previous Season
Production				
Spring Potatoes	Mil Cwt	16.7	NA	-17.6
Almonds (CA)	Bil Lbs	2.00	NA	+5.8
Peaches (CA)	Thou Tons	580	NA	+3.8





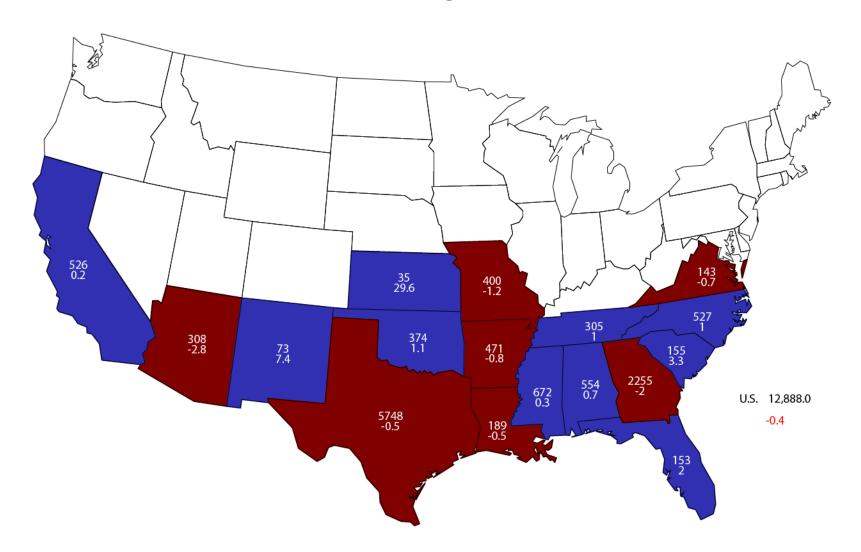
Crop	Unit	2015	% Change From Previous Estimate	% Change From Previous Season
All Cotton				
Planted	Mil Ac	8.58	NC	-22.3
Harvested	Mil Ac	8.07	+0.2	-13.6
Yield	Lb/Ac	766	-0.6	-8.6
Production	Mil Bls	12.9	-0.4	-21.0





2015 All Cotton Production

Bales (000) and Percent Change From Previous Estimate

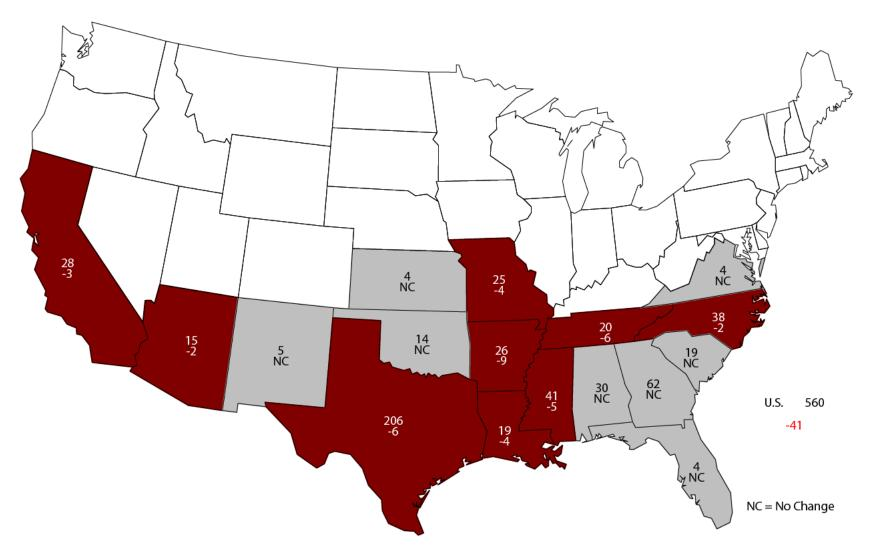








Number and Change From Previous Year







Crop	Unit	2015	% Change From Previous Estimate	% Change From Previous Season
All Tobacco				
Harvested	Thou Ac	329	+0.6	-13.1
Yield	Lbs/Ac	2178	NC	-6.0
Production	Mil Lbs	716	+0.7	-18.3





Upcoming Reports

Release Date	Report Title
May 10	Cotton County Estimates
May 12	Honey Bee Colonies
May 20	Cattle on Feed
May 31	Agricultural Prices
June 1	CAIR: Cotton CAIR: Fats & Oil CAIR: Grain Crushings
June 10	Crop Production
June 24	Quarterly Hogs and Pigs
June 30	Acreage Grain Stocks Rice Stocks







@usda_nass **#STATCHAT**

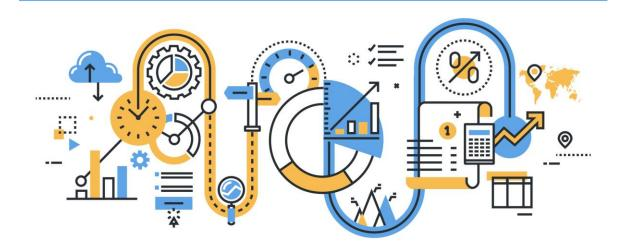
Join USDA-NASS on Twitter, using **#StatChat**, on Tuesday, May 10 at 1 p.m. ET for our monthly chat.

> Lance Honig will answer your questions about the **Crop Production** reports.

You can tweet questions in advance @usda_nass.



TUES, **MAY 10** 1PM ET







United States Department of Agriculture National Agricultural Statistics Service

All Reports Available At

www.nass.usda.gov

For Questions

202-720-2127 800-727-9540 nass@nass.usda.gov