



United States Department of Agriculture National Agricultural Statistics Service

July Crop Production Executive Summary

Lance Honig, Chief Crops Branch





Contents

Field Crops	Fruit and Nuts	Specialty Crops
Winter Wheat	Citrus	Tobacco
Other Spring Wheat	Apricots	
Durum Wheat	Almonds	
Barley		
Oats		



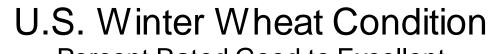


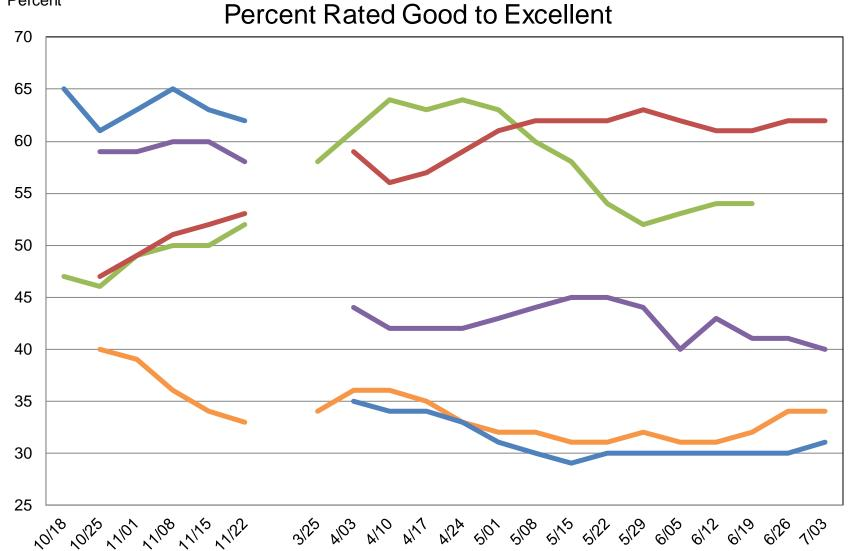
Survey Overview

	Ag Yield	Objective Yield
Survey Type	Farmer Reported	Field Measurement
Crops Included	Winter, Spring & Durum Wheat, Oats, Barley, Tobacco	Winter Wheat
States	36	10
Sample Size	7,403	1,470
Collection Period	June 29 – July 7	June 25 – July 1



Percent





2013 -2014 -2015 -2016

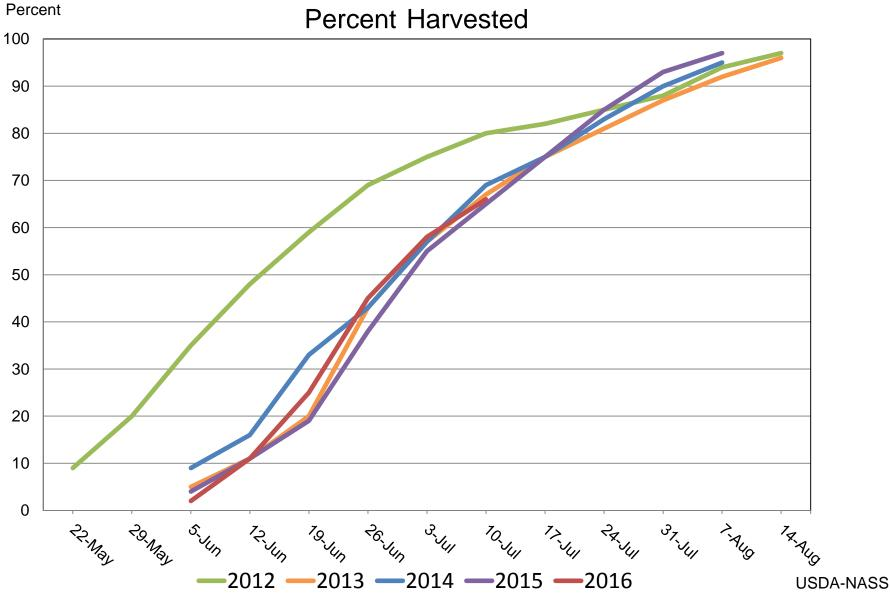
2012









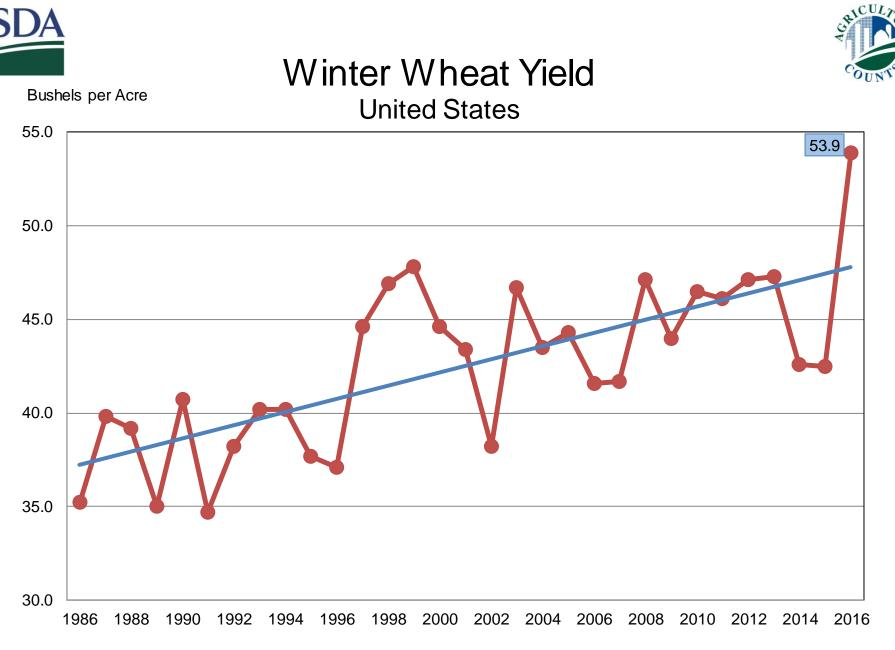


7-12-16





Сгор	Unit	July 2016	% Change From Previous Forecast	% Change From Previous Season
Wheat, Winter				
Harvested	Mil Ac	30.2	+1.2	-6.5
Yield	Bu/Ac	53.9	+6.7	+26.8
Production	Bil Bu	1.63	+8.0	+18.8
Production by Class				
Hard Red	Mil Bu	1,034	+10.3	+25.1
Soft Red	Mil Bu	370	+4.4	+3.1
White	Mil Bu	224	+4.3	+21.3

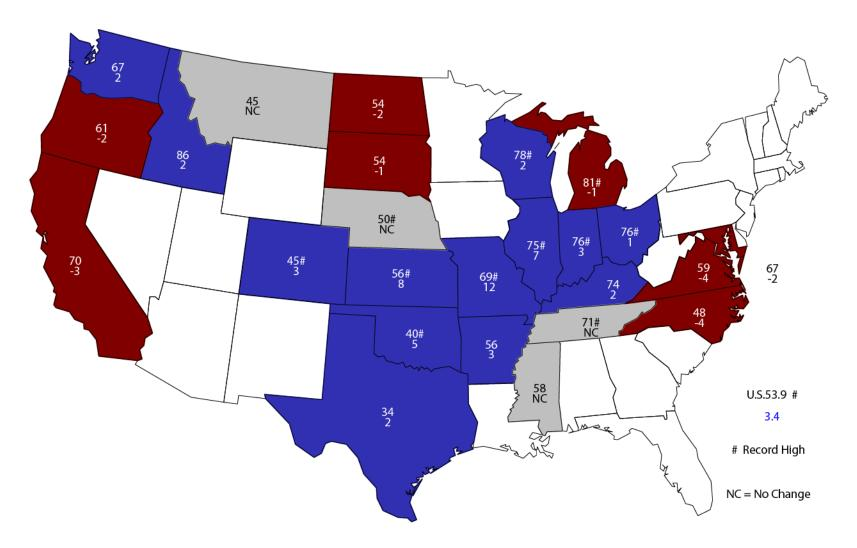


Yield — Linear (Yield)





July 1, 2016 Winter Wheat Yield Bushels and Change From Previous Month







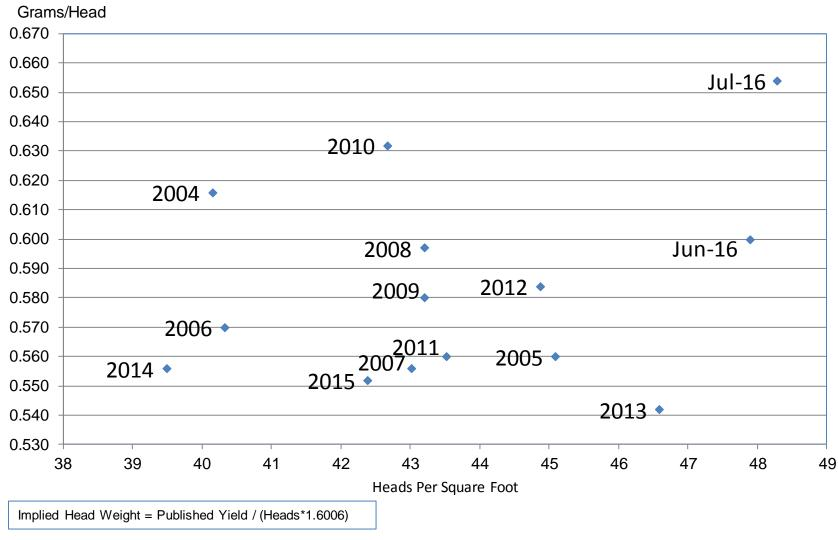
Winter Wheat Objective Yield - July Percent of Samples Processed in the Lab

Year	Mature Percent
2011	60
2012	77
2013	55
2014	58
2015	64
2016	68





Wheat Objective Yield Region Heads Per Square Foot vs. Implied Head Weight







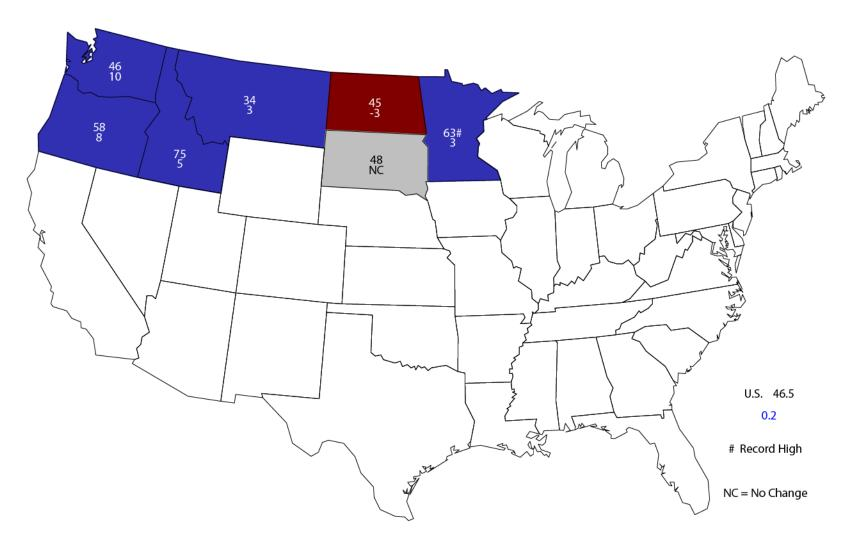
Сгор	Unit	July 2016	% Change From Previous Forecast	% Change From Previous Season
Wheat, Spring				
Harvested	Mil Ac	11.8	NC	-8.5
Yield	Bu/Ac	46.5	NA	+0.4
Production	Mil Bu	550	NA	-8.1





July 1, 2016 Other Spring Wheat Yield

Bushels and Change From Previous Year







Сгор	Unit	July 2016	% Change From Previous Forecast	% Change From Previous Season
Wheat, Durum				
Harvested	Mil Ac	2.08	NC	+9.8
Yield	Bu/Ac	39.8	NA	-8.5
Production	Mil Bu	82.8	NA	+0.3





Сгор	Unit	July 2016	% Change From Previous Forecast	% Change From Previous Season
Wheat, All				
Harvested	Mil Ac	44.1	NC	-6.4
Yield	Bu/Ac	51.3	NA	+17.7
Production	Bil Bu	2.26	NA	+10.2





Сгор	Unit	July 2016	% Change From Previous Forecast	% Change From Previous Season
Oats				
Harvested	Mil Ac	1.17	NC	-8.7
Yield	Bu/Ac	65.8	NA	-6.3
Production	Mil Bu	76.6	NA	-14.4
Barley				
Harvested	Mil Ac	2.58	NC	-17.1
Yield	Bu/Ac	70.9	NA	+2.9
Production	Mil Bu	183	NA	-14.7





Сгор	Unit	July 2016	% Change From Previous Forecast	% Change From Previous Season
Production				
Oranges	Mil Tons	5.92	+1.5	-7.0
Grapefruit	Thou Tons	810	-1.8	-9.0
Lemons	Thou Tons	934	+3.8	+3.3
Tangelos	Thou Tons	17.6	NC	-41.3
Tangerines & Mandarins	Thou Tons	948	NC	+10.9





Сгор	Unit	July 2016	% Change From Previous Estimate	% Change From Previous Season
Tobacco, Flue-Cured				
Harvested	Thou Ac	209	NC	-5.0
Yield	Lbs/Ac	2,324	NA	+5.2
Production	Mil Lbs	486	NA	-0.1





Сгор	Unit	July 2016	% Change From Previous Forecast	% Change From Previous Season
Production				
Almonds (CA)	Bil Lbs	2.05	+2.5	+7.9
Apricots	Thou Tons	61.4	NA	+47.4





Upcoming Reports

Release Date	Report Title
July 22	Cattle on Feed
July 29	Agricultural Prices
August 1	CAIR: Cotton CAIR: Flour Millings CAIR: Grain Crushings CAIR: Fats & Oils
August 4	Farm Production Expenditures
August 12	Crop Production





United States Department of Agriculture National Agricultural Statistics Service

All Reports Available At

www.nass.usda.gov

For Questions

202-720-2127 800-727-9540 nass@nass.usda.gov