



United States Department of Agriculture National Agricultural Statistics Service

May Crop Production

Executive Summary

Lance Honig, Chief Crops Branch

May 10, 2017 12:00 P.M.





Contents

Field Crops	Fruit & Nuts
Winter Wheat	Citrus
Hay Stocks	Peaches (CA)
Cotton	Almonds (CA)
Spring Potatoes	





Survey Overview

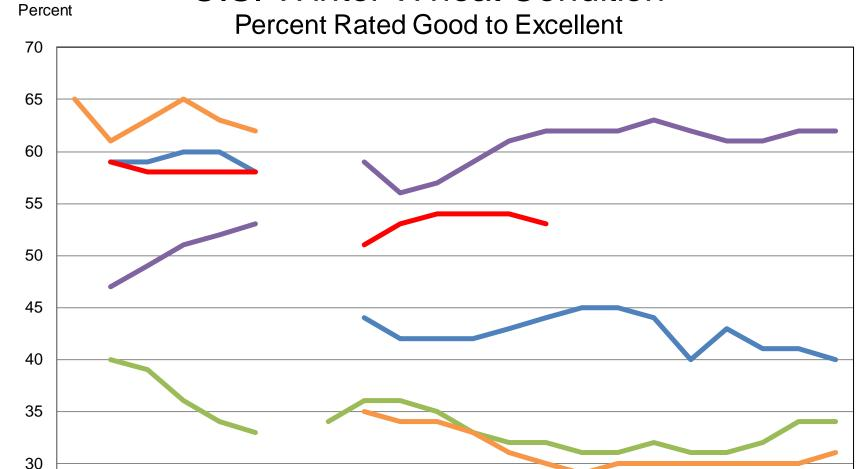
	Ag Yield	Objective Yield
Survey Type	Farmer Reported	Field Measurement
Crops Included	Winter and Durum Wheat, Hay Stocks	Winter Wheat
States	All except AK and HI	KS, OK, TX
Sample Size	11,322	355
Collection Period	Apr 29-May 4	Apr 24-May 1



25



U.S. Winter Wheat Condition





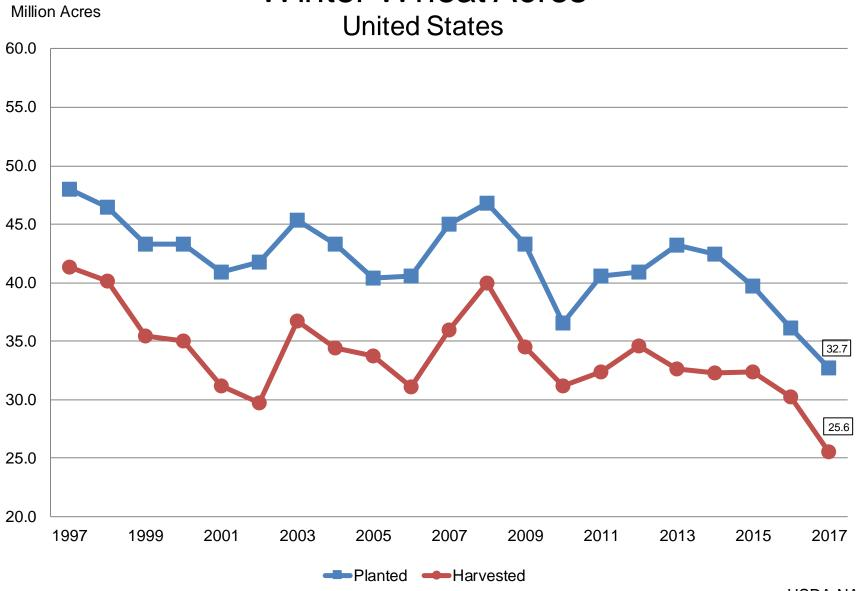


Crop	Unit	May 2017	% Change From Previous Forecast	% Change From Previous Season
Wheat, Winter				
Harvested	Mil Ac	25.6	NA	-15.4
Yield	Bu/Ac	48.8	NA	-11.8
Production	Bil Bu	1.25	NA	-25.4





Winter Wheat Acres

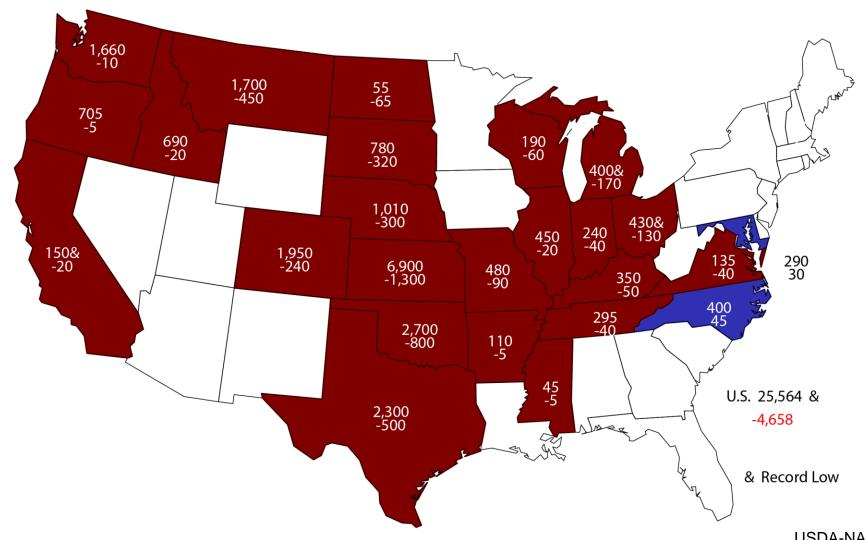






2017 Winter Wheat Harvested Area

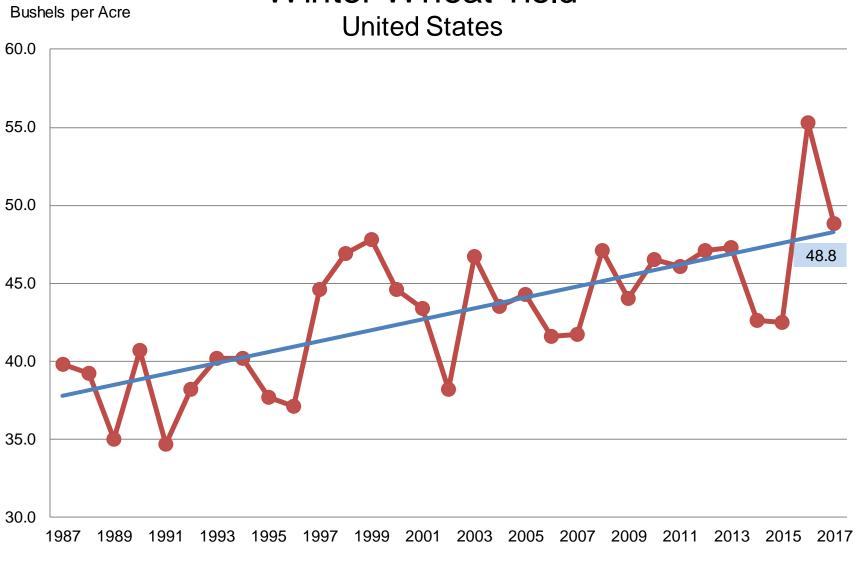
(000) Acres and Change From Previous Year







Winter Wheat Yield



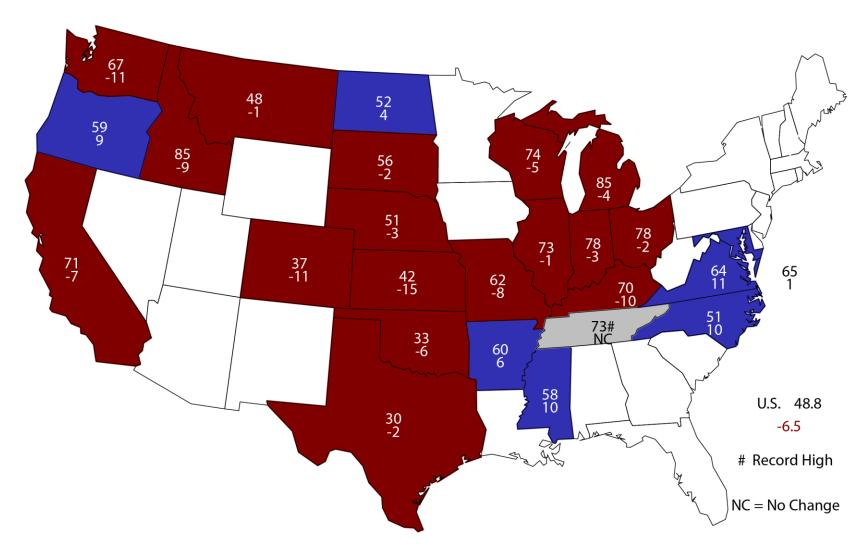
→ Yield — Linear (Yield)







Bushels and Change From Previous Year



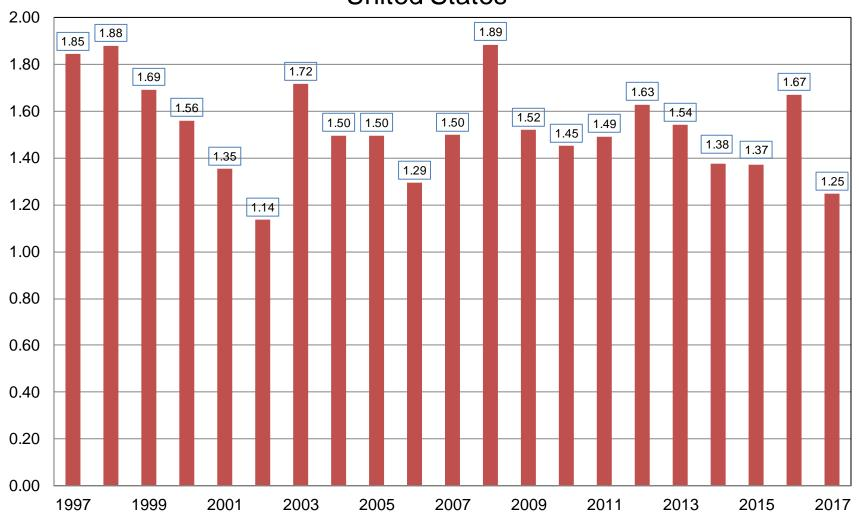




Winter Wheat Production



United States







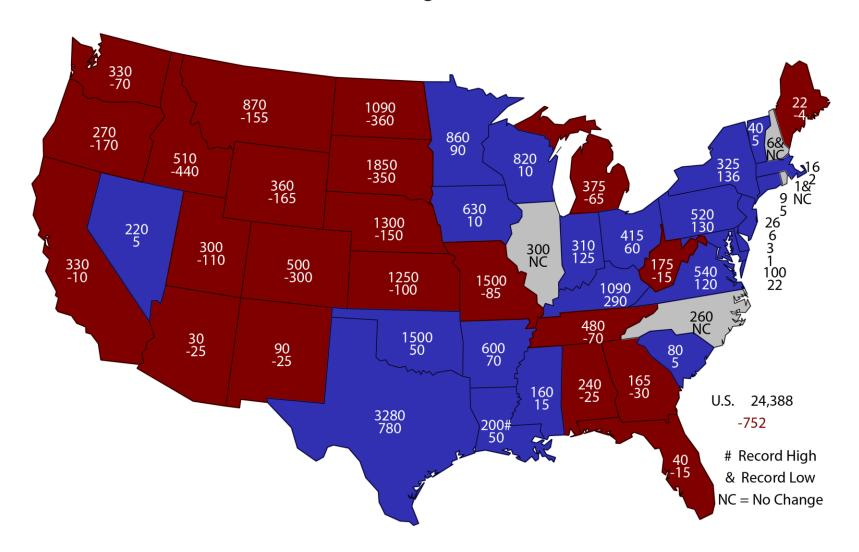
Crop	Unit	May 2017	% Change From Previous Estimate	% Change From Previous Season
All Hay				
Stocks	Mil Tons	24.4	NA	-3.0





May 1, 2017 Hay Stocks

(000) Tons and Change From Previous Year







Crop	Unit	May 2017	% Change From Previous Forecast	% Change From Previous Season
Production				
Oranges	Mil Tons	5.16	+0.9	-15.3
Grapefruit	Thou Tons	672	-1.9	-16.3
Tangerines & Mandarins	Thou Tons	957	-0.1	+0.8





Crop	Unit	May 2017	% Change From Previous Forecast	% Change From Previous Season
Production				
Spring Potatoes	Mil Cwt	17.7	NA	+16.9
Almonds (CA)	Bil Lbs	2.20	NA	+2.8
Peaches (CA)	Thou Tons	625	NA	+7.8





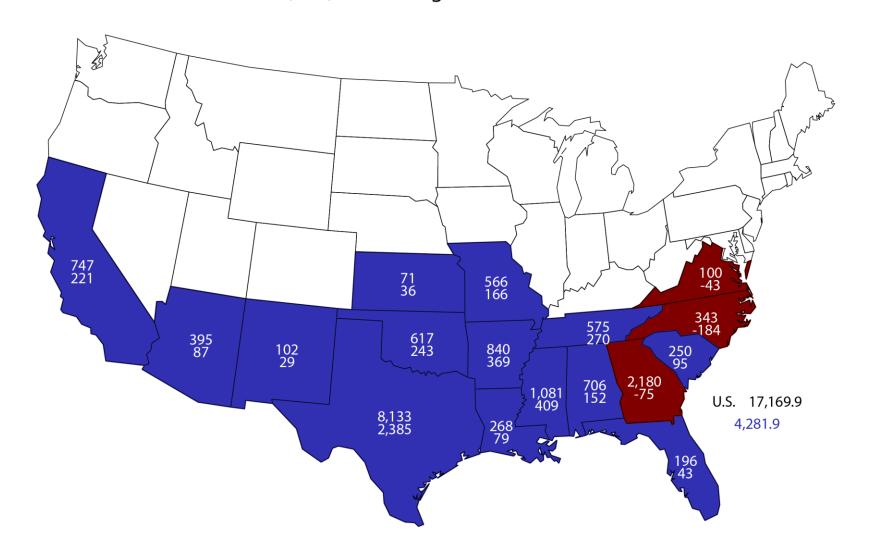
Crop	Unit	2016	% Change From Previous Forecast	% Change From Previous Season
All Cotton				
Planted	Mil Ac	10.1	-<0.1	+17.4
Harvested	Mil Ac	9.51	-0.1	+17.7
Yield	Lb/Ac	867	+1.4	+13.2
Production	Mil Bls	17.2	+1.2	+33.2
Cottonseed				
Production	Mil Tons	5.37	-0.9	+32.8







Bales (000) and Change From Previous Year

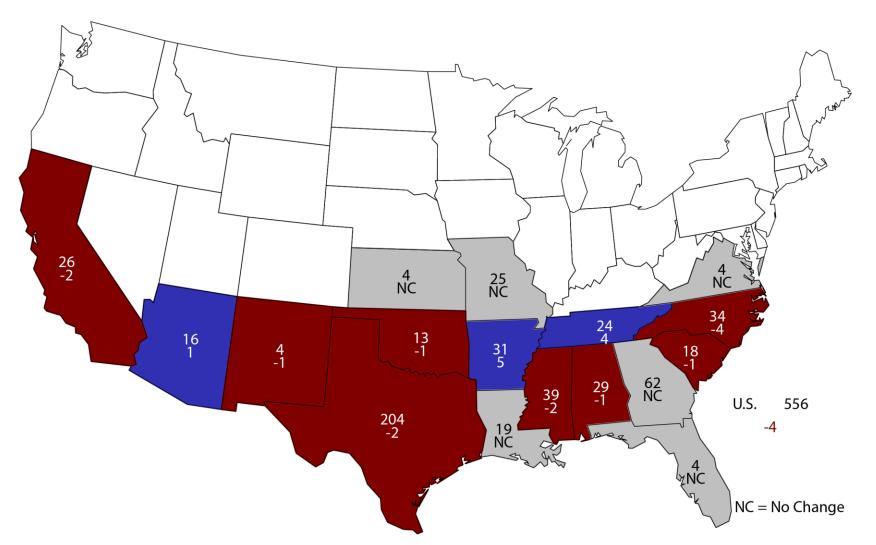








Number and Change From Previous Year








Upcoming Reports

Release Date	Report Title
May 10	Cotton County Estimates
May 26	Cattle on Feed
May 31	Agricultural Prices
June 1	CAIR: Cotton CAIR: Fats & Oil CAIR: Grain Crushings
June 9	Crop Production
June 29	Hogs and Pigs
June 30	Acreage Grain Stocks Rice Stocks











United States Department of Agriculture National Agricultural Statistics Service

All Reports Available At

www.nass.usda.gov

For Questions

202-720-2127 800-727-9540 nass@nass.usda.gov