



United States Department of Agriculture National Agricultural Statistics Service

June Crop Production Executive Summary

Lance Honig, Chief Crops Branch





Contents

Field Crops	Fruit & Nuts	Specialty Crops
Winter Wheat	Citrus	Maple Syrup
	Prunes	Hops





Survey Overview

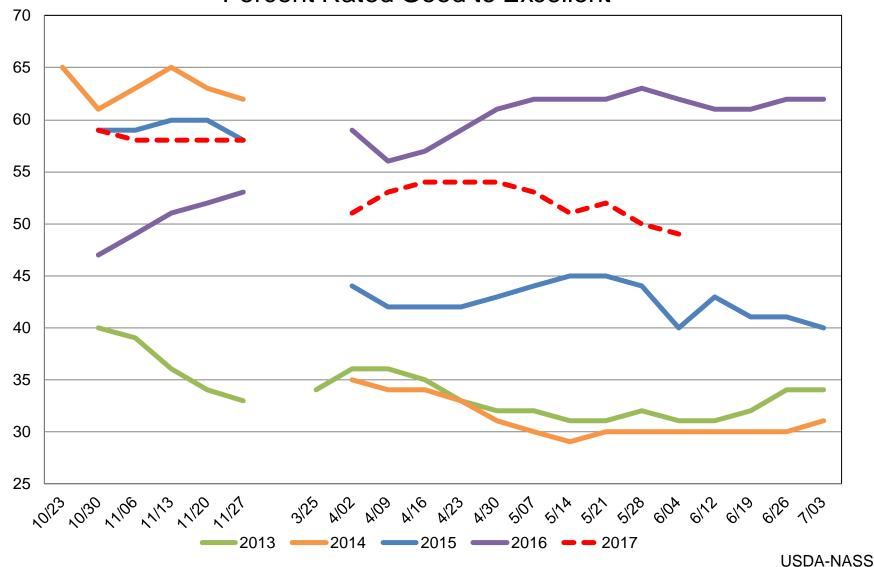
	Ag Yield	Objective Yield	
Survey Type	Farmer Reported	Field Measurement	
Crops Included	Winter and Durum Wheat	Winter Wheat	
States	26	10	
Sample Size	3,857	1,090	
Collection Period	May 30-June 6	May 25-June 1	



Percent



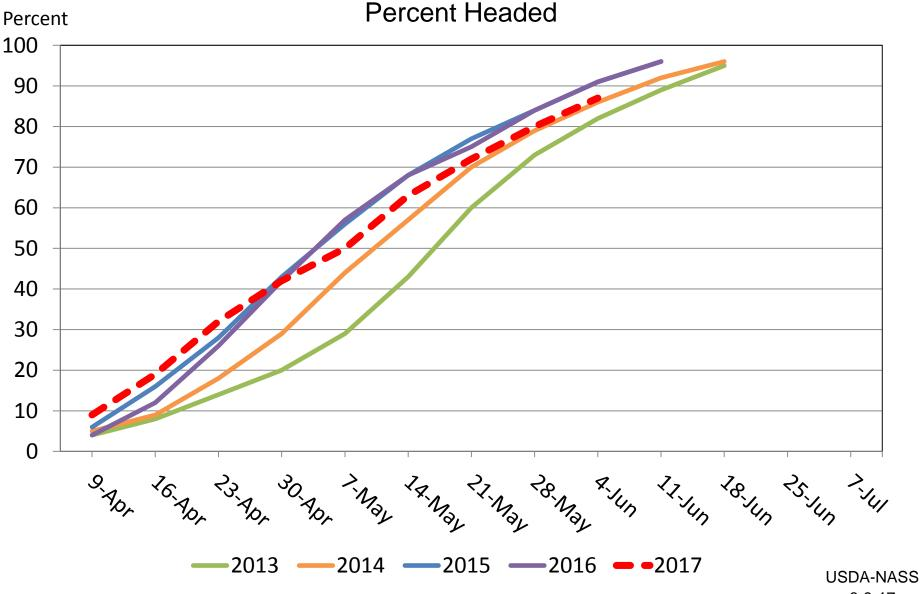
U.S. Winter Wheat Condition Percent Rated Good to Excellent







U.S. Winter Wheat Progress



⁶⁻⁹⁻¹⁷





June 2017 Crop Production

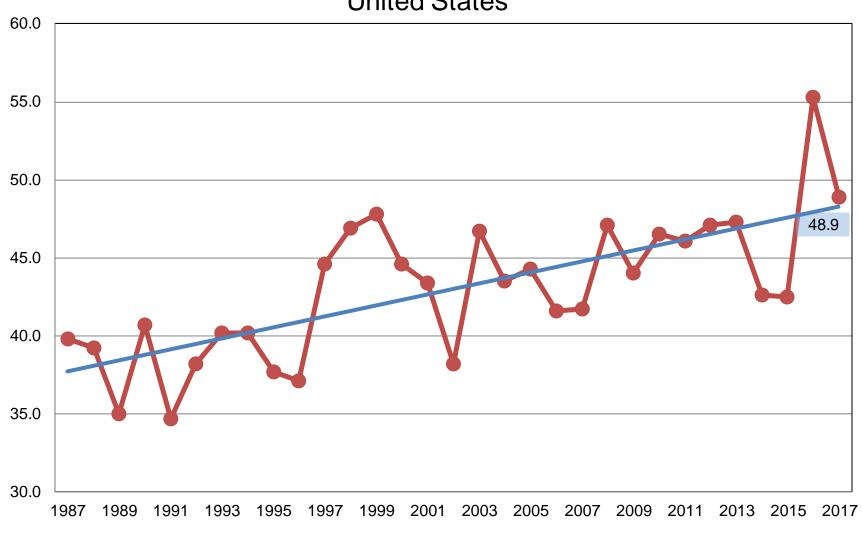
Сгор	Unit	June 2017	% Change From Previous Forecast	% Change From Previous Season
Wheat, Winter				
Harvested	Mil Ac	25.6	NC	-15.4
Yield	Bu/Ac	48.9	+0.2	-11.6
Production	Bil Bu	1.25	+0.3	-25.2
Production by Class				
Hard Red	Mil Bu	743	+0.8	-31.3
Soft Red	Mil Bu	298	+0.5	-13.6
White	Mil Bu	209	-1.5	-14.6





Winter Wheat Yield United States

Bushels per Acre

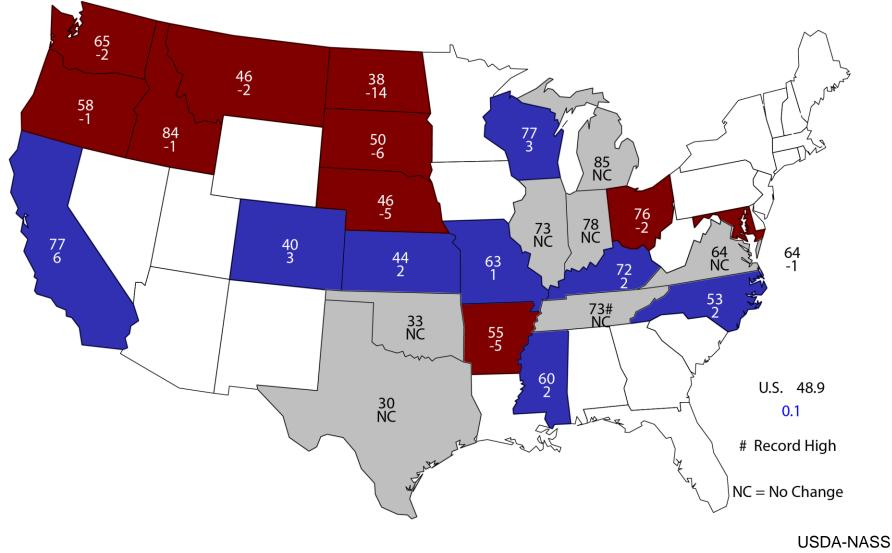


Yield — Linear (Yield)



June 1, 2017 Winter Wheat Yield Bushels and Change From Previous Month



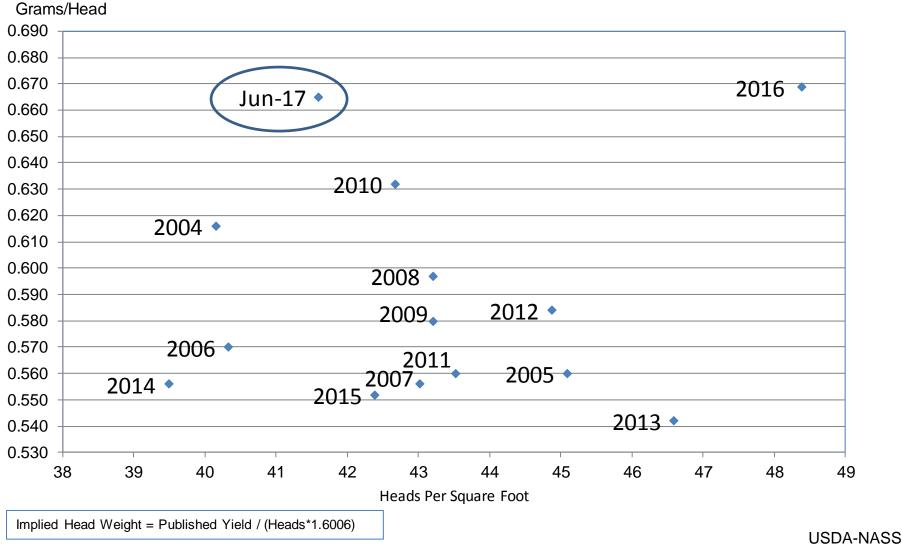


⁶⁻⁹⁻¹⁷





Wheat Objective Yield Region Heads Per Square Foot vs. Implied Head Weight



⁶⁻⁹⁻¹⁷





June 2017 Crop Production

Сгор	Unit	June 2017	% Change From Previous Forecast	% Change From Previous Season
Production				
Oranges	Mil Tons	5.18	+0.4	-14.9
Grapefruit	Thou Tons	672	NC	-16.3
Tangerines & Mandarins	Thou Tons	957	-<0.1	+0.8





June 2017 Crop Production

Сгор	Unit	June 2017	% Change From Previous Forecast	% Change From Previous Season
Production				
Maple Syrup	Mil Gal	4.27	NA	+1.5
Prunes, dried (CA)	Thou Tons	105	NA	+133.3
Acreage				
Hops	Thou Ac	54.1	NA	+6.4





Upcoming Reports

Release Date	Report Title
June 9	Cherry Production
June 16	Potato Stocks
June 23	Cattle on Feed
June 27	Noncitrus Fruits and Nuts – Ann.
June 29	Agricultural Prices Hogs and Pigs
June 30	Acreage Grain Stocks Rice Stocks
July 5	CAIR: Cotton System CAIR: Fats & Oils CAIR: Grain Crushings
July 12	Crop Production





United States Department of Agriculture National Agricultural Statistics Service

All Reports Available At

www.nass.usda.gov

For Questions

202-720-2127 800-727-9540 nass@nass.usda.gov