



United States Department of Agriculture National Agricultural Statistics Service

December Crop Production

Executive Summary

Lance Honig, Chief Crops Branch

December 12, 2017 12:00 P.M.





Contents

Field Crops	Fruit & Nuts
Cotton	Citrus
Cottonseed	
Sugarcane	





Survey Overview Florida Citrus

	Objective Measurement
Survey Type	Field Measurement
Crops Included	Oranges, Grapefruit, Tangerines
Sample Size	1,921 groves
Collection Period	November 8-22





December 2017 Crop Production

Crop	Unit	December 2017	% Change From Previous Forecast	% Change From Previous Season
Production				
Oranges	Mil Tons	3.98	-4.3	-22.9
Grapefruit	Thou Tons	578	NC	-15.2
Tangerines & Mandarins	Thou Tons	963	-0.2	-6.8

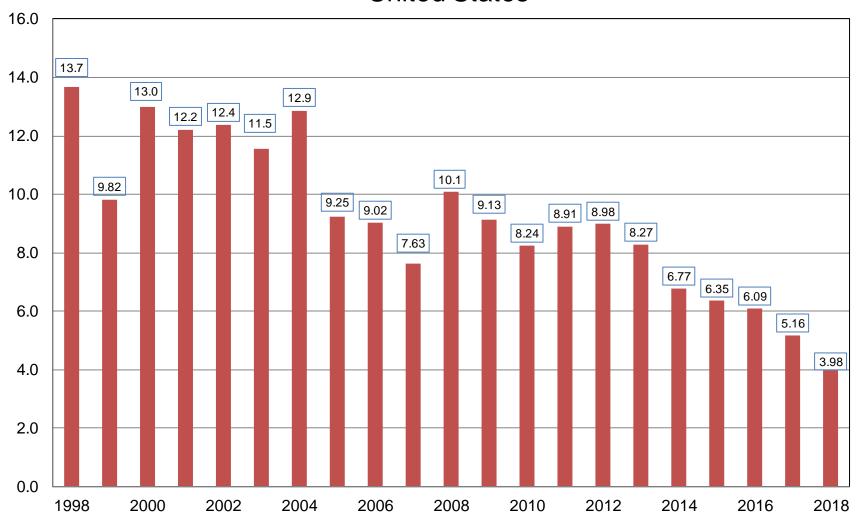


Orange Production





United States







Survey Overview

	Ginnings	Objective Yield	
Crops Included	Cotton	Cotton	
Sample Size	~600	1,197	
Collection Period	First Week of Dec	Nov 25 – Dec 1	





December 2017 Crop Production

Crop	Unit	December 2017	% Change From Previous Forecast	% Change From Previous Season
All Cotton				
Harvested	Mil Ac	11.4	NC	+20.0
Yield	Lb/Ac	902	+0.2	+4.0
Production	Mil Bls	21.4	+0.3	+24.9

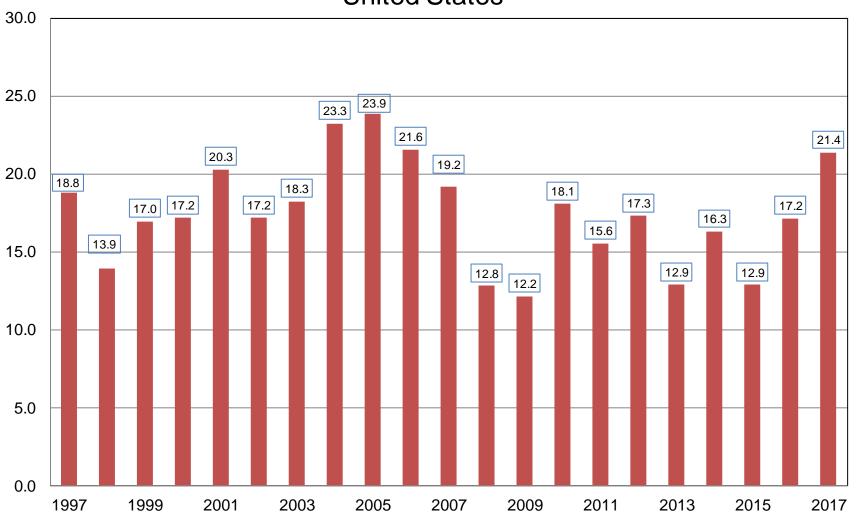


Million Bales



All Cotton Production



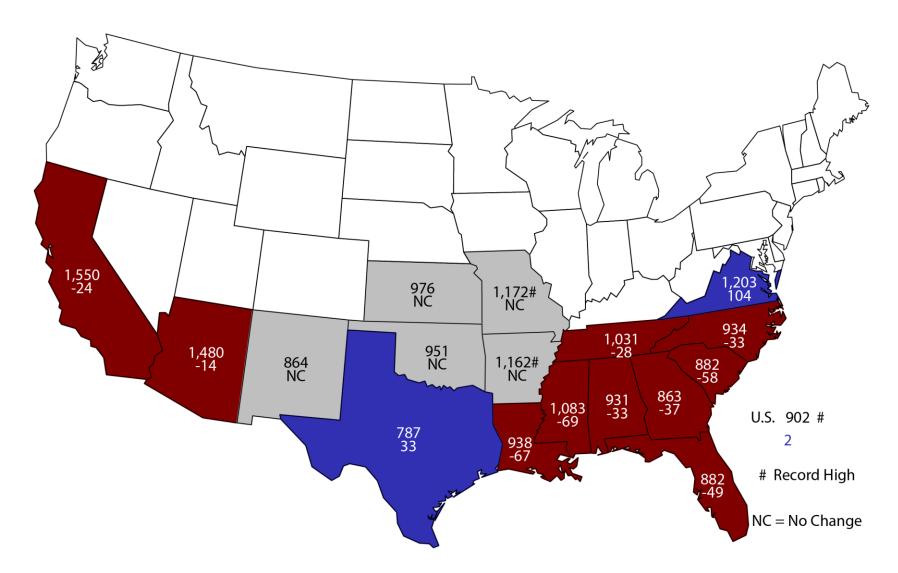




December 1, 2017 All Cotton Yield



Pounds and Change From Previous Forecast







December 2017 Crop Production

			% Change	% Change
			From	From
Crop	Unit	December	Previous	Previous
		2017	Forecast	Season
Production				
Sugarcane	Mil Tons	32.1	-0.3	+<0.1
Cottonseed	Mil Tons	6.78	+0.4	+26.3





Upcoming Reports

Release Date	Report Title
December 14	County Estimates: Small Grains
December 22	Cattle on Feed Quarterly Hogs and Pigs
December 28	Agricultural Prices
January 2	CAIR: Cotton System CAIR: Grain Crushing CAIR: Fats & Oils
January 12	Crop Production Crop Production – Annual Grain Stocks Rice Stocks Cotton Ginnings Winter Wheat and Canola Seedings





CENSUS OF AGRICULTURE

YOUR VOICE. YOUR FUTURE. YOUR OPPORTUNITY.

Coming in December

Be counted. Your answers to the Census of Agriculture matter.

They help grow your farm's future, shape farm programs, and boost services for communities and the industry.

For more information or to try the improved online questionnaire, visit **www.agcensus.usda.gov**.



USDA's 94th Annual

Agricultural Outlook Forum

THE ROOTS OF PROSPERITY

February 22-23, 2018

Crystal Gateway Marriott Hotel Arlington, Virginia





United States Department of Agriculture National Agricultural Statistics Service

All Reports Available At

www.nass.usda.gov

For Questions

202-720-2127 800-727-9540 nass@nass.usda.gov