



# United States Department of Agriculture National Agricultural Statistics Service

## **May Crop Production**

**Executive Summary** 

Lance Honig, Chief Crops Branch

May 10, 2018 12:00 P.M.





## Contents

Field Crops	Fruit & Nuts
Winter Wheat	Citrus
Hay Stocks	Peaches (CA)
Cotton	Almonds (CA)
Spring Potatoes	



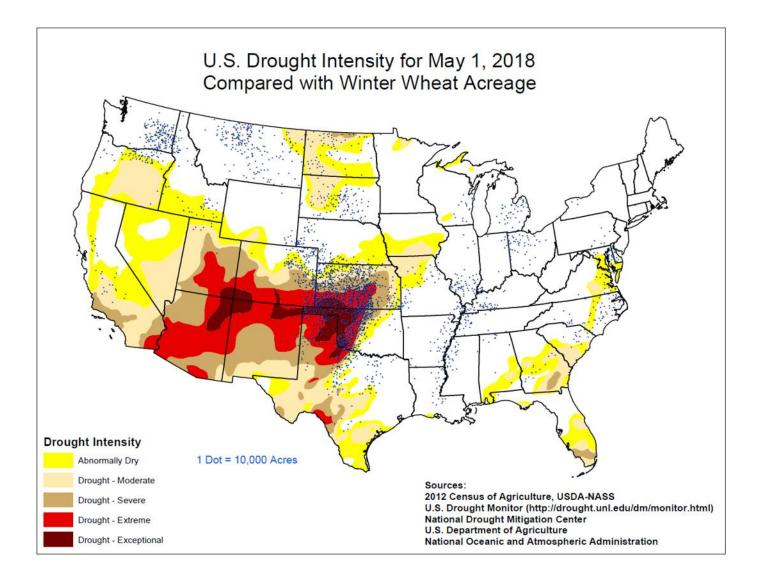


# **Survey Overview**

	Ag Yield	Objective Yield
Survey Type	Farmer Reported	Field Measurement
Crops Included	Winter and Durum Wheat, Hay Stocks	Winter Wheat
States	All except AK and HI	KS, OK, TX
Sample Size	11,648	355
Collection Period	Apr 28-May 7	Apr 24-May 1

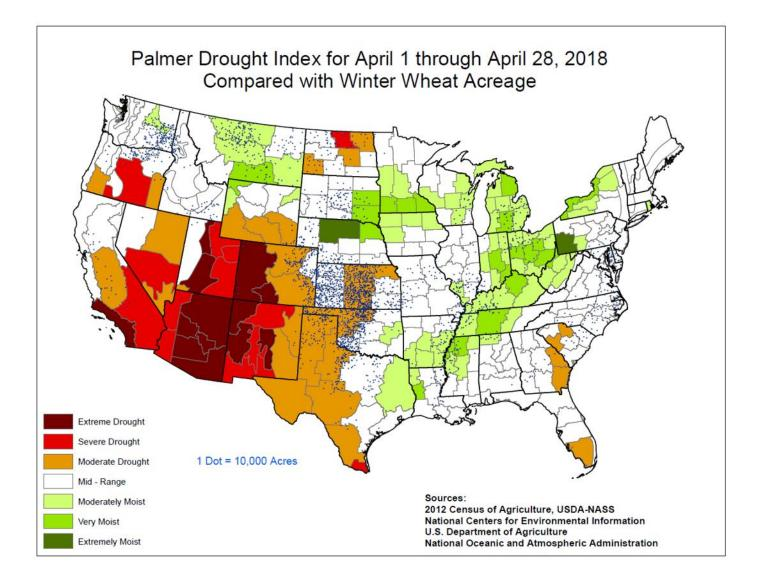














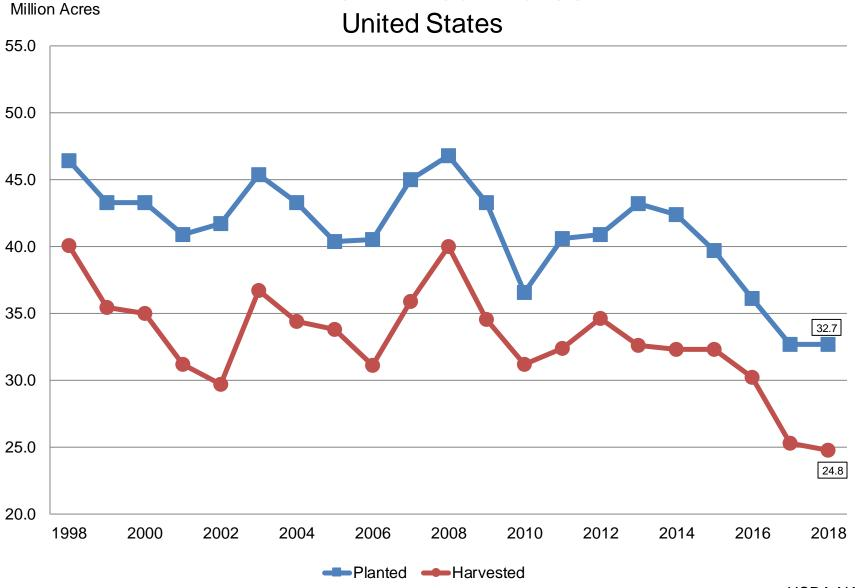


Crop	Unit	May 2018	% Change From Previous Forecast	% Change From Previous Season
Wheat, Winter				
Harvested	Mil Ac	24.8	NA	-2.1
Yield	Bu/Ac	48.1	NA	-4.2
Production	Bil Bu	1.19	NA	-6.1





### Winter Wheat Acres

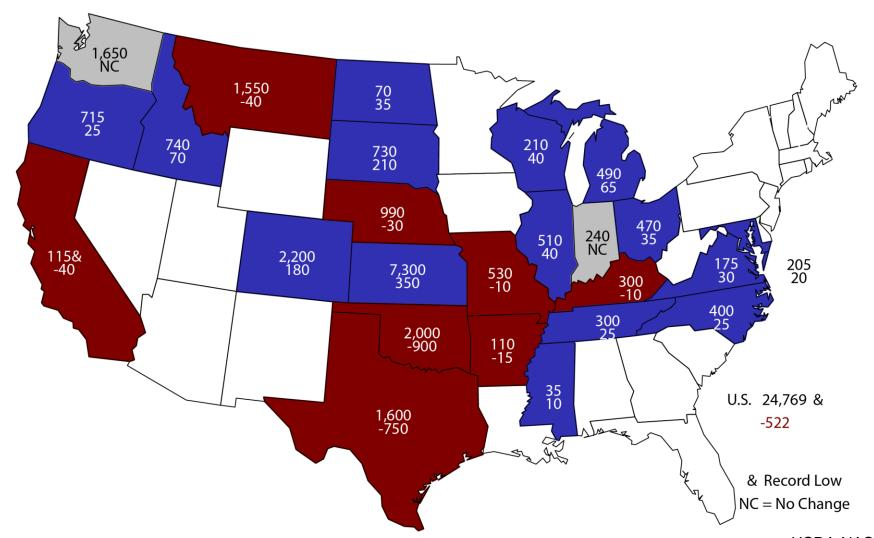








(000) Acres and Change From Previous Year

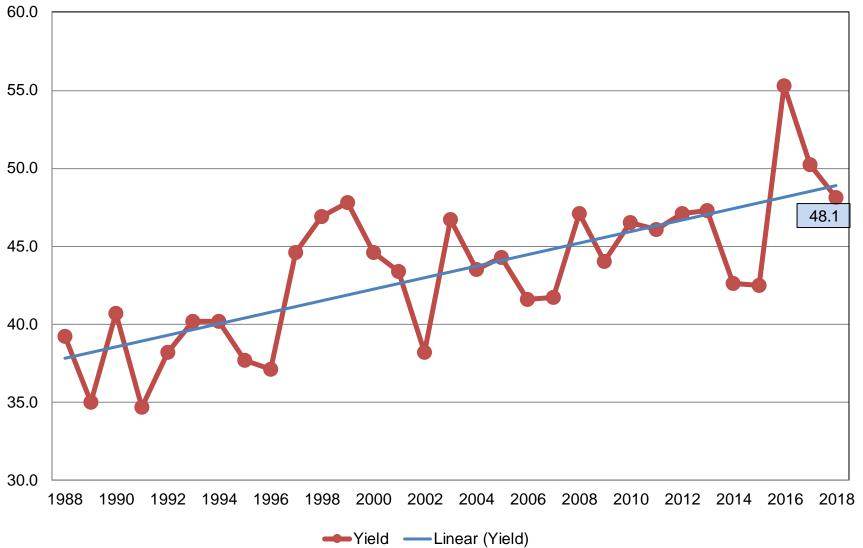






### Winter Wheat Yield



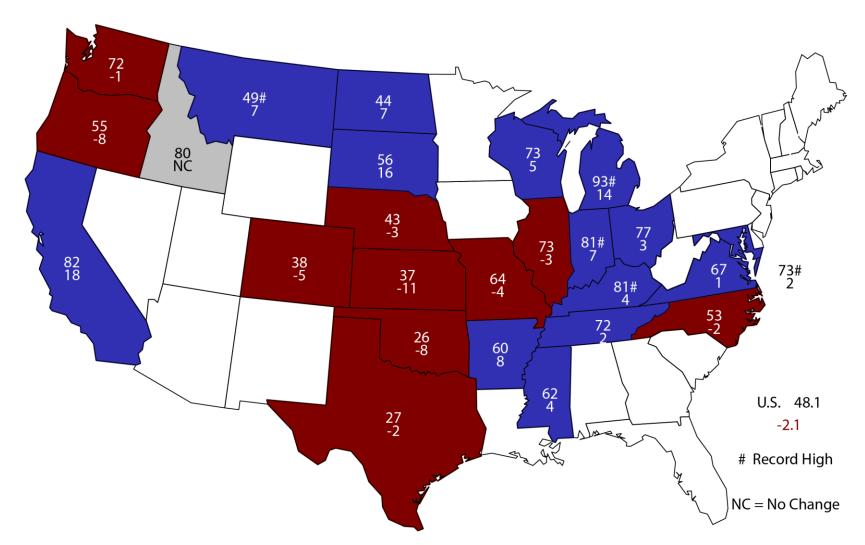








**Bushels and Change From Previous Year** 



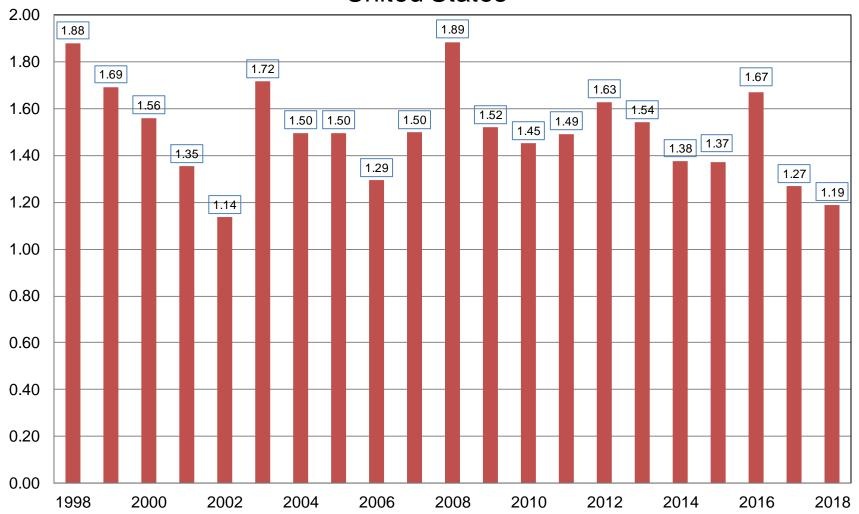




#### Winter Wheat Production



#### **United States**







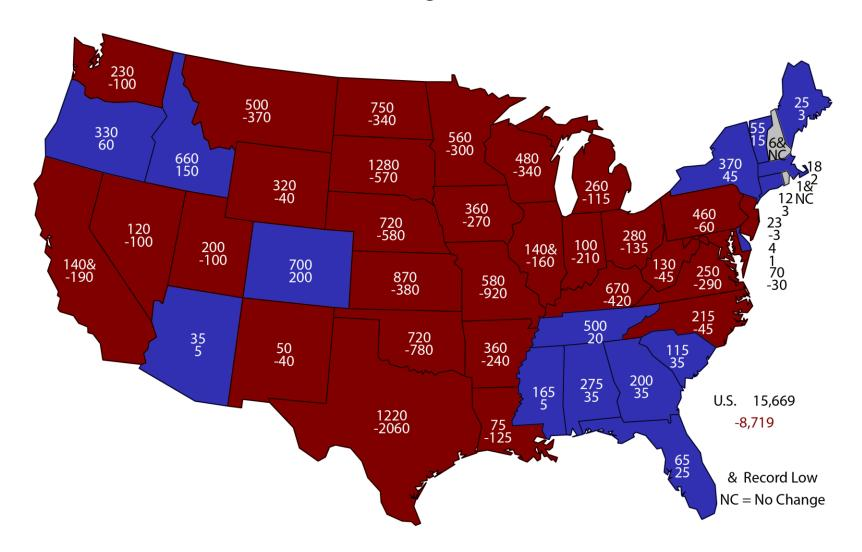
Crop	Unit	May 2018	% Change From Previous Estimate	% Change From Previous Season
All Hay				
Stocks	Mil Tons	15.7	NA	-35.8





### May 1, 2018 Hay Stocks

(000) Tons and Change From Previous Year







Crop	Unit	May 2018	% Change From Previous Forecast	% Change From Previous Season
Production				
Oranges	Mil Tons	3.89	-0.1	-23.5
Grapefruit	Thou Tons	556	-0.4	-20.3
Tangerines & Mandarins	Thou Tons	876	-0.1	-15.2





Crop	Unit	May 2018	% Change From Previous Forecast	% Change From Previous Season
Production				
Spring Potatoes	Mil Cwt	17.6	NA	-11.3
Almonds (CA)	Bil Lbs	2.30	NA	+1.3
Peaches (CA)	Thou Tons	495	NA	-14.7





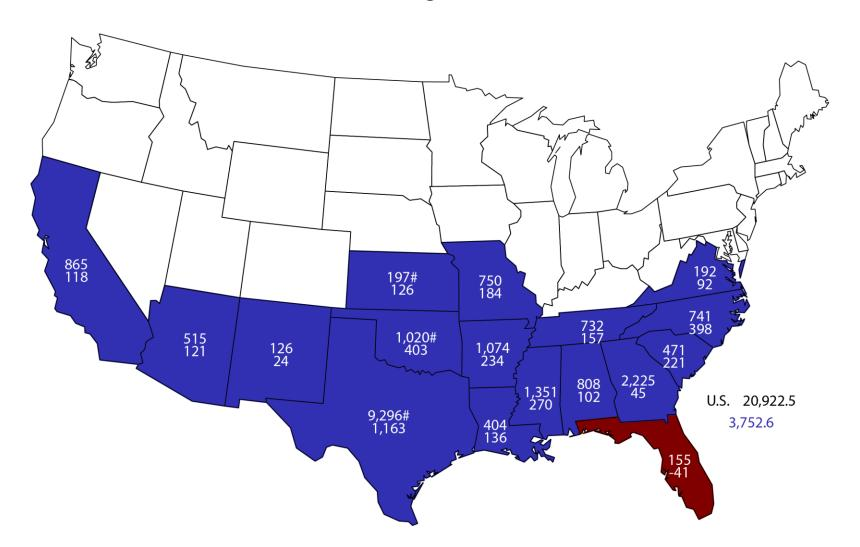
Crop	Unit	Final 2017	% Change From Previous Estimate	% Change From Previous Season
All Cotton				
Planted	Mil Ac	12.6	+<0.1	+25.2
Harvested	Mil Ac	11.1	-2.2	+16.8
Yield	Lb/Ac	905	+0.7	+4.4
Production	Mil Bls	20.9	-1.6	+21.9
Cottonseed				
Production	Mil Tons	6.42	-4.5	+19.6





#### 2017 All Cotton Production

Bales (000) and Change From Previous Year








# **Upcoming Reports**

Release Date	Report Title
May 10	Cotton County Estimates
May 25	Cattle on Feed
May 30	Agricultural Prices
June 1	CAIR: Cotton, Fats & Oil, and Grain Crushings
June 12	Crop Production
June 28	Hogs and Pigs
June 29	Acreage Grain Stocks Rice Stocks








#### There's Still Time to Be Counted.

Every response matters. Respond today.

For assistance, call toll-free (888) 424-7828.

www.agcensus.usda.gov









Join @usda\_nass and Lance Honig using #StatChat to ask about crop production and the winter wheat forecast.

@usda\_nass \*\*
#STATCHAT



THURS
MAY 10
1PM et





# United States Department of Agriculture National Agricultural Statistics Service

## **All Reports Available At**

www.nass.usda.gov

#### **For Questions**

202-720-2127 800-727-9540 nass@nass.usda.gov