



### United States Department of Agriculture National Agricultural Statistics Service

## June Crop Production Executive Summary

Anthony Prillaman, Head, Field Crops Section, Crops Branch





### Contents

| Field Crops  | Fruit & Nuts   | Specialty Crops |
|--------------|----------------|-----------------|
| Winter Wheat | Citrus         | Maple Syrup     |
|              | Prunes         |                 |
|              | Sweet Cherries |                 |
|              | Tart Cherries  |                 |





## Survey Overview

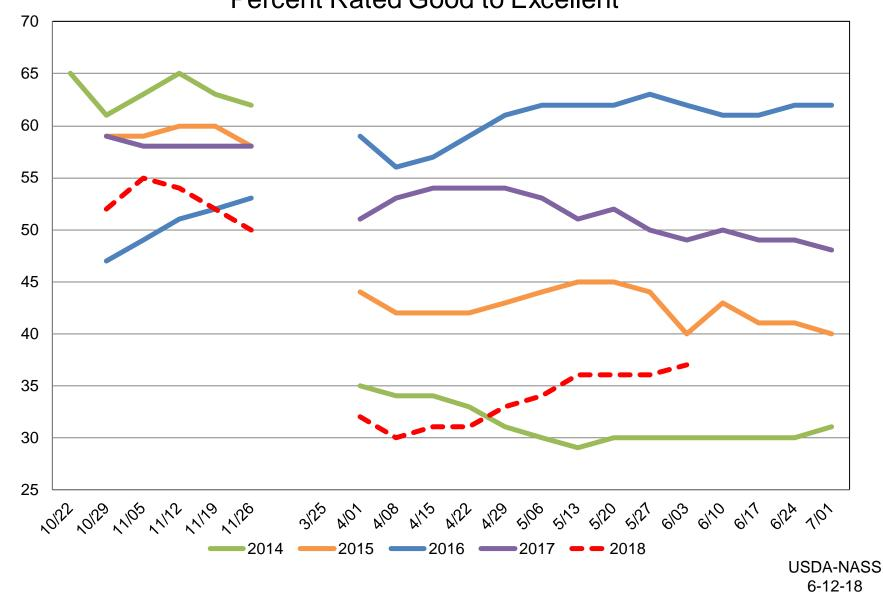
|                   | Ag Yield               | Objective Yield   |  |
|-------------------|------------------------|-------------------|--|
| Survey Type       | Farmer Reported        | Field Measurement |  |
| Crops Included    | Winter and Durum Wheat | Winter Wheat      |  |
| States            | 26                     | 10                |  |
| Sample Size       | 3,886                  | 1,090             |  |
| Collection Period | May 30 - June 7        | May 25 - June 1   |  |



Percent



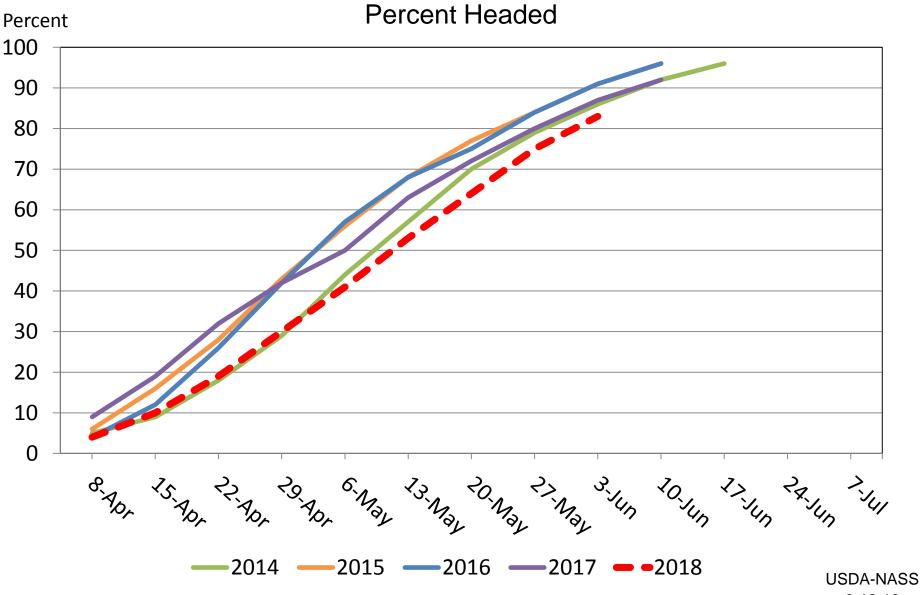
U.S. Winter Wheat Condition Percent Rated Good to Excellent







## **U.S.** Winter Wheat Progress



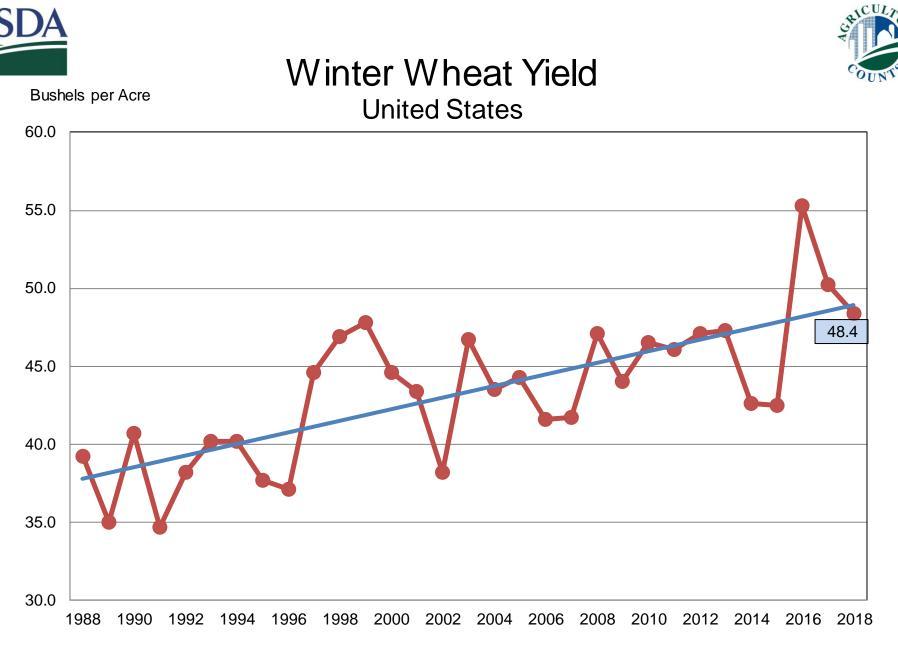
<sup>6-12-18</sup> 





## June 2018 Crop Production

| Сгор                | Unit   | June<br>2018 | % Change<br>From<br>Previous<br>Forecast | % Change<br>From<br>Previous<br>Season |
|---------------------|--------|--------------|--|--|
| Wheat, Winter       |        |              |  |  |
| Harvested           | Mil Ac | 24.8         | NC                                       | -2.1                                   |
| Yield               | Bu/Ac  | 48.4         | +0.6                                     | -3.6                                   |
| Production          | Bil Bu | 1.20         | +0.5                                     | -5.6                                   |
|                     |        |              |  |  |
| Production by Class |        |              |  |  |
| Hard Red            | Mil Bu | 650          | +0.5                                     | -13.3                                  |
| Soft Red            | Mil Bu | 316          | +0.1                                     | +8.0                                   |
| White               | Mil Bu | 232          | +1.1                                     | +2.2                                   |

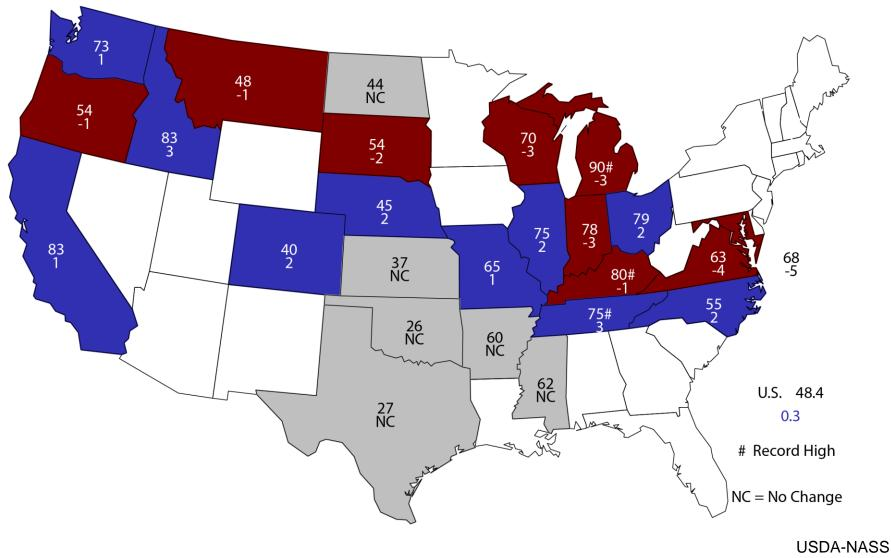


Yield — Linear (Yield)



#### June 1, 2018 Winter Wheat Yield Bushels and Change From Previous Estimate



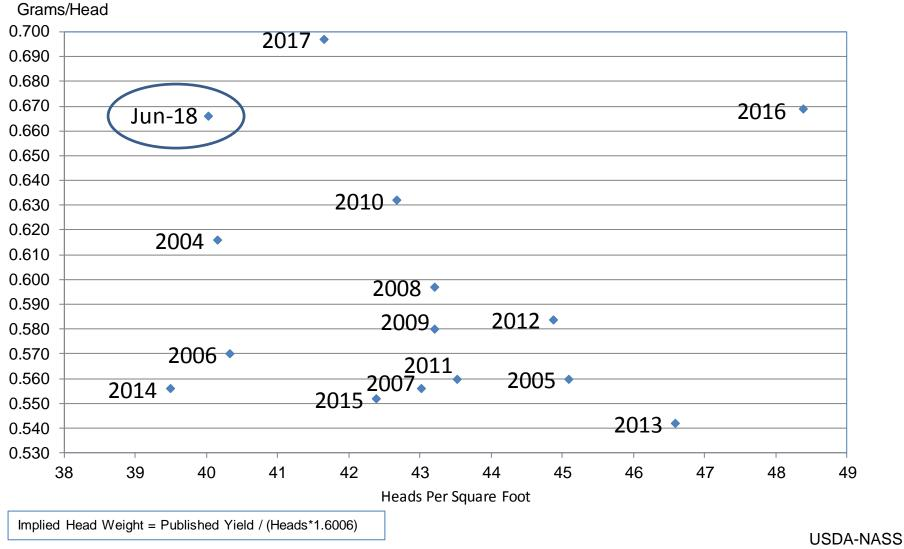


<sup>6-12-18</sup> 





#### Wheat Objective Yield Region Heads Per Square Foot vs. Implied Head Weight



6-12-18





## June 2018 Crop Production

| Crop                      | Unit      | June<br>2018 | % Change<br>From<br>Previous<br>Forecast | % Change<br>From<br>Previous<br>Season |
|---------------------------|-----------|--------------|--|--|
| Production                |           |              |  |  |
| Oranges                   | Mil Tons  | 3.89         | NC                                       | -23.5                                  |
| Grapefruit                | Thou Tons | 553          | -0.5                                     | -20.8                                  |
| Tangerines &<br>Mandarins | Thou Tons | 876          | NC                                       | -15.2                                  |





## June 2018 Crop Production

| Сгор           | Unit      | June<br>2018 | % Change<br>From<br>Previous<br>Forecast | % Change<br>From<br>Previous<br>Season |
|----------------|-----------|--------------|--|--|
| Production     |           |              |  |  |
| Maple Syrup    | Mil Gal   | 4.16         | NA                                       | -2.6                                   |
| Prunes, dried  | Thou Tons | 80.0         | NA                                       | -23.8                                  |
| Sweet Cherries | Thou Tons | 320          | NA                                       | -26.1                                  |
| Tart Cherries  | Mil Lbs   | 353          | NA                                       | +48.1                                  |






# Upcoming Reports

| Release Date | Report Title                                  |  |
|--------------|---|--|
| June 14      | Potato Stocks                                 |  |
| June 22      | Cattle on Feed                                |  |
| June 26      | Noncitrus Fruits and Nuts – Ann.              |  |
| June 28      | Agricultural Prices<br>Hogs and Pigs          |  |
| June 29      | Acreage<br>Grain Stocks<br>Rice Stocks        |  |
| July 2       | CAIR: Cotton, Fats & Oil, and Grain Crushings |  |
| July 12      | Crop Production                               |  |








#### There's Still Time to Be Counted.

Every response matters. Respond today. For assistance, call toll-free (888) 424-7828.

www.agcensus.usda.gov



USDA-NASS 6-12-18





### United States Department of Agriculture National Agricultural Statistics Service

## **All Reports Available At**

#### www.nass.usda.gov

## **For Questions**

202-720-2127 800-727-9540 nass@nass.usda.gov