

### **March Crop Production**

#### **Executive Summary**

Fleming Gibson, Head Fruits, Vegetables, & Special Crops Section



### **Data Sources**



Field Surveys	Objective Measurement Florida Citrus	963 Groves	February 15-23
	Row Count Florida Citrus	88,299 Rows	February 24-25
	Fiorida Citrus		

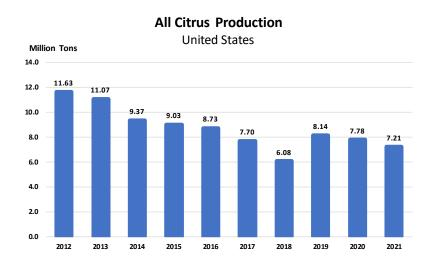
Utilization	Florida Citrus Administrative Committee
Data	Quantity of Fruit Packed or Processed

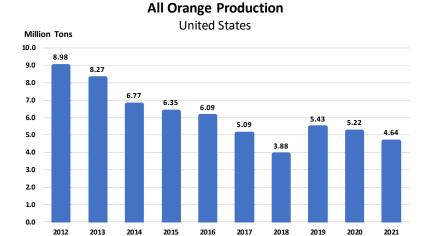


# March 2021 Citrus Utilized Production



	Production
	Production
	(1,000 Tons)
All Oranges	4,642
% Change from Previous Estimate	↑ 0.4
% Change from Previous Season	↓ 11.0
Non-Valencia Oranges	2,748
% Change from Previous Estimate	↑ 0.8
% Change from Previous Season	<b>↓</b> 12.9
Valencia Oranges	1,894
% Change from Previous Estimate	↓ 0.3
% Change from Previous Season	↓ 8.1
Grapefruit	564
% Change from Previous Estimate	NC
% Change from Previous Season	↑ 5.4
Lemons	1,036
% Change from Previous Estimate	NC
% Change from Previous Season	↓ 5.8
Tangerines	970
% Change from Previous Estimate	NC
% Change from Previous Season	<b>↑</b> 4.5







# **2020 Field Crops**Acreage, Yield, and Production



	Planted	Harvostad	Yield	Lloit	Droduction	Lloit
	Planted	Harvested	rieid	Offic	Production	Onit
	(1,000 Acres)	(1,000 Acres)	(Units per Acre)		(1,000 Units)	
Sugarcane	N/A	948	38.1	Ton	36,100	Ton
% Change from Previous Estimate	N/A	↓ 0.1	· ↑ 0.5		↑ 0.3	
% Change from Previous Season	N/A	<b>↑</b> 3.8	↑ 8.9	)	<b>↑</b> 13.0	



### **Selected Upcoming Reports**



March 19	Cattle on Feed
March 25	Hogs and Pigs
March 31	Agricultural Prices Grain Stocks Prospective Plantings Rice Stocks
April 1	Cotton System Fats & Oils Grain Crushings
April 5	Crop Progress
April 9	Crop Production

https://www.nass.usda.gov/Publications/index.php

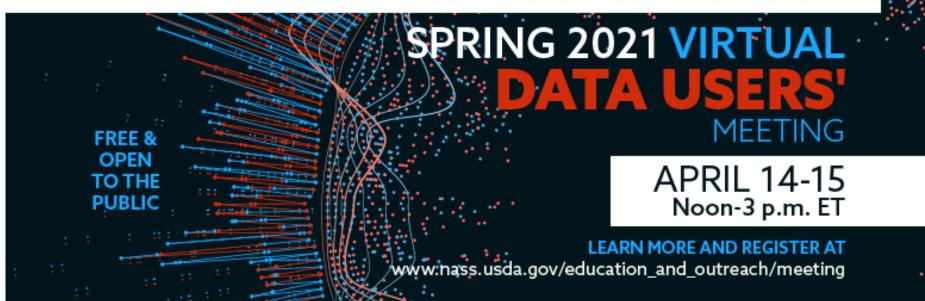


### **USDA NASS DATA USERS' MEETING**



#### DATA TODAY AND TOMORROW

DON'T MISS THIS SPECIAL TWO-DAY EVENT



April 14 and 15, 2021 12:00 – 3:00 p.m. ET

For more information and to register please go to www.nass.usda.gov/Education and Outreach/Meeting/index.php



## **All Reports Available At**

www.nass.usda.gov

**For Questions** 

(202) 720-2127

(800) 727-9540

nass@usda.gov