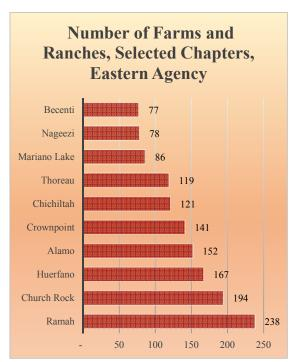
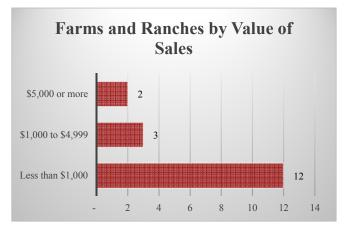
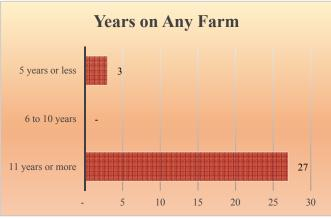
## **Manuelito Chapter**

## **Total and Per Farm Overview**

	2017	% of Eastern Agency
Number of Farms and Ranches	17	0.7
Total	(\$)	
Market value of products sold	51,700	1.4
Crop sales	-	-
Livestock sales	51,700	1.7
Farm production expenses	116,300	0.8
Per farm average	(\$)	
Market value of products sold	3,043	_
Share of Sales by Type	(%)	
Crop sales	0.0	_
Livestock sales	100.0	







% of



## **Manuelito Chapter**

## **Livestock and Crop Totals**

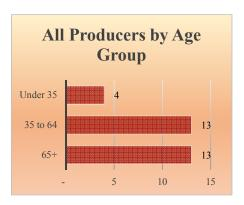
Watermelons, acres

% of Eastern Livestock Agency **Farms Inventory** 8 Cattle and calves 131 1.0 99 Beef cows 6 1.4 13 97 0.4 Sheep and lambs Horses and ponies 3 4 0.1 11 237 Goats 3.0

Livestock Inventory

			Eastern
Crops	Farms	Acres	Agency
Corn, traditional, acres	-	-	-
Hay and haylage, acres	-	-	-
Vegetables, acres	-	-	-
Cantaloupes, acres	-	-	-
Honeydew melons, acres	-	-	-
Squash, all, acres	-	-	-

Total Producers <sup>a</sup> Average age (years)	<b>30</b> 63.6	
Sex		
Female	16	
Male	14	
Other characteristics		
With military service	4	
New and beginning farmers	3	
Young Producers	4	



See 2017 Census of Agriculture, U.S. Summary and State Data, for complete footnotes, explanations, definitions, commodity descriptions, and methodology. <sup>a</sup> Data collected for a maximum of four producers per farm. (D) Withheld to avoid disclosing data for individual operations. (NA) Not available. (-) Represents zero.