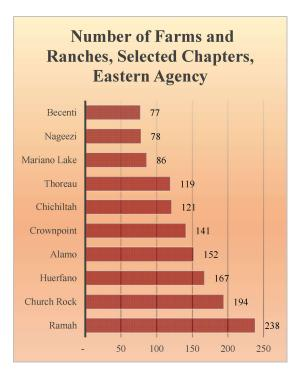
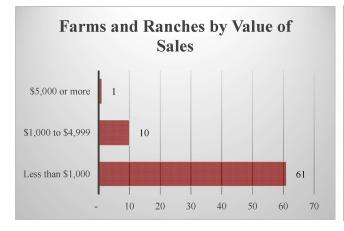
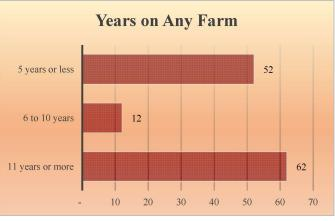
## **Pueblo Pintado Chapter**

## **Total and Per Farm Overview**

_	2017	% of Eastern Agency
Number of Farms and Ranches	72	2.9
Total	(\$)	
Market value of products sold	52,900	1.5
Crop sales	-	-
Livestock sales	52,900	1.7
Farm production expenses	321,600	2.1
Per farm average	(\$)	
Market value of products sold	734	_
Share of Sales by Type	(%)	
Crop sales	0.0	_
Livestock sales	100.0	







## **Pueblo Pintado Chapter**

## **Livestock and Crop Totals**

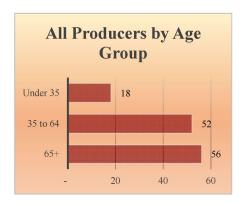
1			% of Eastern
Livestock	Farms	Inventory	Agency
Cattle and calves	19	262	2.0
Beef cows	7	46	0.7
Sheep and lambs	57	1,096	4.5
Horses and ponies	24	98	1.9
Goats	34	410	5.3

% of Eastern

Crops	Farms	Acres	Agency	
Corn, traditional, acres	-	=	-	•
Hay and haylage, acres	-	-	-	
Vegetables, acres	-	_	_	
Cantaloupes, acres	-	-	-	
Honeydew melons, acres	-	-	-	
Squash, all, acres	-	-	-	
Watermelons, acres	-	-	-	



Total Producers <sup>a</sup>	126	
Average age (years)	58.3	
Sex		
Female	51	
Male	75	
Other characteristics		
With military service	3	
New and beginning farmers	64	
Young Producers	18	



See 2017 Census of Agriculture, U.S. Summary and State Data, for complete footnotes, explanations, definitions, commodity descriptions, and methodology. <sup>a</sup> Data collected for a maximum of four producers per farm. (D) Withheld to avoid disclosing data for individual operations. (NA) Not available. (-) Represents zero.