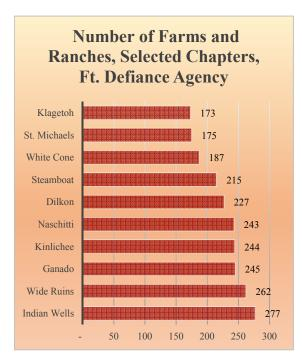
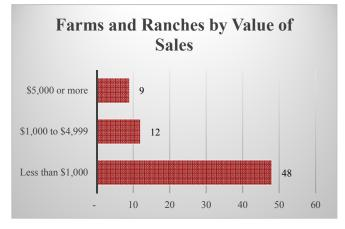
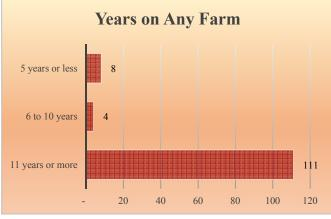
Sawmill Chapter

Total and Per Farm Overview

| | 2017 | % of Ft. Defiance Agency |
|-------------------------------|---------|--------------------------|
| Number of Farms and Ranches | 69 | 1.7 |
| Total | (\$) | |
| Market value of products sold | 175,400 | 3.2 |
| Crop sales | 56,700 | 5.6 |
| Livestock sales | 118,700 | 2.7 |
| Farm production expenses | 488,700 | 1.7 |
| Per farm average | (\$) | |
| Market value of products sold | 2,543 | |
| Share of Sales by Type | (%) | |
| Crop sales | 32.3 | _ |
| Livestock sales | 67.7 | |







Sawmill Chapter

Livestock and Crop Totals

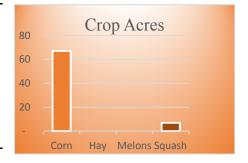
| | | | Defiance |
|-------------------|-------|-----------|----------|
| Livestock | Farms | Inventory | Agency |
| Cattle and calves | 21 | 238 | 1.4 |
| Beef cows | 15 | 147 | 1.3 |
| Sheep and lambs | 34 | 494 | 1.0 |
| Horses and ponies | 34 | 182 | 1.7 |
| Goats | 16 | 142 | 1.2 |



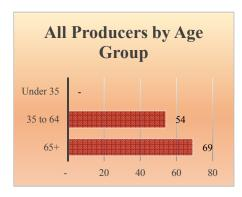
| % | of | Ft. |
|----------|-----|-----|
| De | fia | nce |

% of Ft.

| Crops | Farms | Acres | Agency |
|--------------------------|-------|-------|--------|
| Corn, traditional, acres | 22 | 67 | 7.7 |
| Hay and haylage, acres | 1 | (D) | (D) |
| Vegetables, acres | 13 | 14 | 5.6 |
| Cantaloupes, acres | 2 | (D) | (D) |
| Honeydew melons, acres | - | - | - |
| Squash, all, acres | 11 | 7 | 7.0 |
| Watermelons, acres | 5 | 2 | (D) |



| Total Producers ^a Average age (years) | 123 <i>63.7</i> |
|--|------------------------|
| Sex | |
| Female | 67 |
| Male | 56 |
| Other characteristics | |
| With military service | 15 |
| New and beginning farmers | 12 |
| Young Producers | 4 |



See 2017 Census of Agriculture, U.S. Summary and State Data, for complete footnotes, explanations, definitions, commodity descriptions, and methodology. a Data collected for a maximum of four producers per farm. (D) Withheld to avoid disclosing data for individual operations. (NA) Not available. (-) Represents zero.