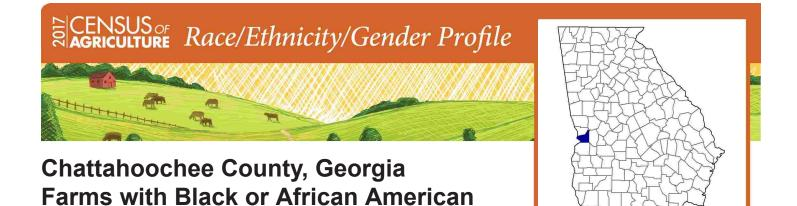


Data not available at this geographic level for farms with American Indian or Alaska Native Producers. <sup>a</sup> This race alone or in combination with other races.

**Native Producers**<sup>a</sup>

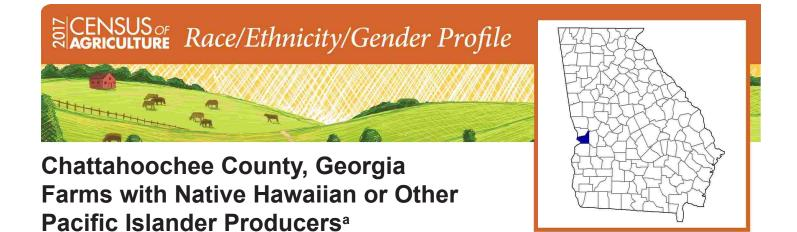


**Data not available at this geographic level for farms with Asian Producers.** <sup>a</sup> This race alone or in combination with other races.



Data not available at this geographic level for farms with Black or African American Producers. <sup>a</sup> This race alone or in combination with other races.

**Producers**<sup>a</sup>



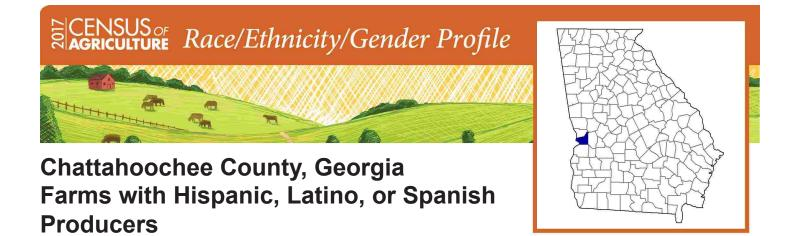
Data not available at this geographic level for farms with Native Hawaiian or Other Pacific Islander Producers. <sup>a</sup> This race alone or in combination with other races.



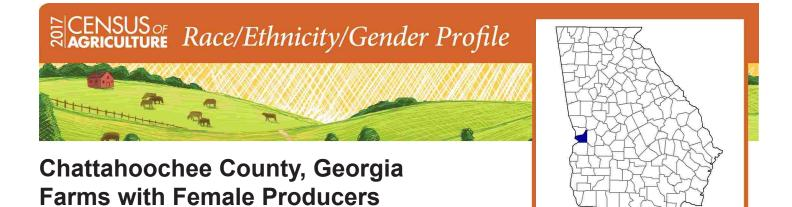
## Farms with White Producers<sup>a</sup>

Producers.

**Data not available at this geographic level for farms with White Producers.** <sup>a</sup> This race alone or in combination with other races.



Data not available at this geographic level for farms with Hispanic, Latino, or Spanish Producers.



Data not available at this geographic level for farms with Female Producers.