

United States Department of Agriculture National Agricultural Statistics Service

Alabama Crop Progress and Condition Report



Cooperating with the Alabama Department of Agriculture and Industries and Alabama Cooperative Extension System Southern Region, Alabama Field Office · 4121 Carmichael Road · Montgomery, AL 36106 · (334) 279-3555

www.nass.usda.gov

November 7, 2016

General

According to the National Agricultural Statistics in Alabama, there were 7 days suitable for fieldwork for the week ending Sunday, November 6, 2016. Precipitation estimates for the state indicated no rain. Average high temperatures ranged from the low to mid 80s. Average low temperatures ranged from the low to high 50s.

County Comments

As the drought and relatively warm conditions persist, record numbers of farmers are attending Extension drought information meetings across the state. Livestock producers continue to sell animals in an effort to reduce their feeding liability. With fescue remaining dormant and the lack of cool season annuals, farmers are searching for the best feed sources to feed the animals they keep.

Henry Dorough, St. Clair County

No rain in the last six weeks for Monroe County. Things are very dry and dusty and pasture conditions are extremely dry and brittle. Cattle producers have been feeding hay for almost a month now with no rain in the future forecast. The rest of our peanuts are not being harvested due to the ground being too dry and hard. Cotton harvest continues to be favorable. **Karen McDonald, Monroe County**

Cover crops remain unplanted due to the drought. **Don Moore, Autauga County**

Very dry. Very little winter grazing has been planted. **Brenda Glover, Hale County**

Media Contact: Cynthia Price

Crop Progress for Week Ending 11/06/16

Crop stage	This week	Prev week	Prev year	5 Year avg
	(percent)	(percent)	(percent)	(percent)
Cotton - Harvested	78	68	67	62
Peanuts - Harvested	97	91	79	81
Soybeans - Harvested	87	83	70	66
Winter Wheat - Planted	18	15	37	40
Winter Wheat - Emerged .	2	0	21	22

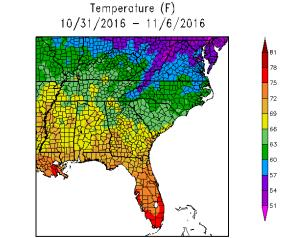
Conditions for Week Ending 11/06/16

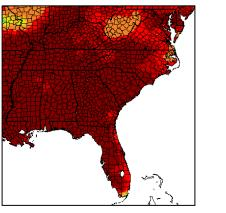
Сгор	Very poor Poor		Fair	Good	Excellent
	(percent)	(percent)	(percent)	(percent)	(percent)
Cattle Pasture and range	9 42	8 20	26 18	57 20	0 0

Soil Moisture for Week Ending 11/06/16

Topsoil	This week	Previous week	5 Year avg	
	(percent)	(percent)	(percent)	
Very short Short Adequate Surplus	70 17 13 0	60 16 23 1	10 29 55 6	
Subsoil	This week	Previous week	5 Year avg	
	(percent)	(percent)	(percent)	
Very short Short Adequate Surplus	67 18 15 0	57 16 26 1	NA NA NA	

Precipitation (in) 10/31/2016 - 11/6/2016





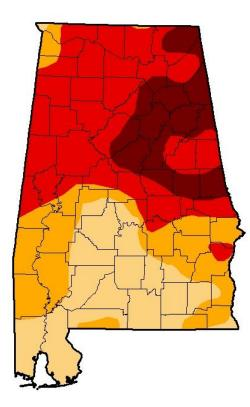
Regional Climate Centers Generated 11/7/2016 at HPRCC using provisional data. www.hprcc.unl.edu/

.25

Regional Climate Centers

Generated 11/7/2016 at HPRCC using provisional data. www.hprcc.unl.edu/

U.S. Drought Monitor Alabama



November 1, 2016 (Released Thursday, Nov. 3, 2016)

Valid 8 a.m. EDT

Drought Conditions (Percent Area)						
	None	D0-D4	D1-D4	D2-D4	D3-D4	D4
Current	0.00	100.00	100.00	74.76	51.91	14.84
Last Week 10/25/2016	0.00	100.00	100.00	73.14	33.03	9.94
3 Month's Ago 82/2016	32.44	67.56	40.76	18.33	2.90	0.00
Start of Calendar Year 12292015	100.00	0.00	0.00	0.00	0.00	0.00
Start of Water Year 9/27/2016	17.15	82.85	47.12	17.94	6.36	0.00
One Year Ago 11/3/2015	63.77	36.23	0.00	0.00	0.00	0.00

Intensity:





The Drought Monitor focuses on broad-scale conditions. Local conditions may vary. See accompanying text summary for forecast statements.

Author:

Deborah Bathke National Drought Mitigation Center



http://droughtmonitor.unl.edu/