

United States Department of Agriculture National Agricultural Statistics Service

Arkansas Chickens and Eggs

Released: April 21, 2022



Delta Region - Arkansas Field Office

10800 Financial Centre Parkway, Suite 110, Little Rock, Arkansas 72211 (501) 228-9926 · (855) 270-2705 FAX · www.nass.usda.gov

Cooperating with the University of Arkansas – Division of Agriculture

This report contains the results from the **Monthly Chicken and Egg Report**. These data are also posted on our web site at https://www.nass.usda.gov/ar and in a more detailed report at https://www.nass.usda.gov. Thanks to all who responded to this survey.

March Egg Production Up 6 Percent from Last Year

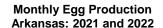
Egg production in Arkansas totaled 391 million eggs during March 2022, up 12 percent from the previous month and up 6 percent from March 2021. The number of layers during March 2022 averaged 16.9 million, down slightly from the previous month and down 3 percent from this time last year. Egg production per 100 layers averaged 2,314 eggs, up 12 percent from the previous month and up 9 percent from a year ago.

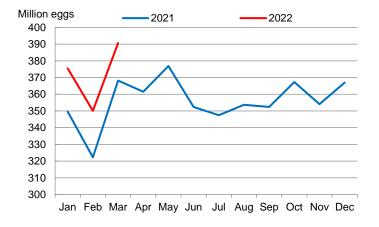
United States egg production totaled 9.39 billion during March 2022, down 1 percent from last year. The average number of layers during March 2022 totaled 381 million, down 3 percent from last year. March egg production per 100 layers was 2,467 eggs, up 3 percent from March 2021.

Broiler-Type Chicks Hatched Up 3 Percent

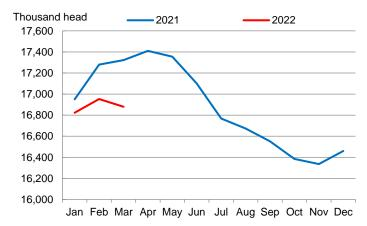
Broiler-type chicks hatched in Arkansas during March 2022 totaled 86.2 million, up 3 percent from March 2021.

Broiler-type chicks hatched in United States during March 2022 totaled 845 million, up slightly from March 2021.





Average Layers During the Month Arkansas: 2021 and 2022



Layers on Hand and Eggs Produced - Arkansas, Surrounding States, and United States: During March 2021 and 2022

State	All layers		Eggs per 100 for all layers		Total egg production		Total egg production by dozen	
	2021	2022	2021	2022	2021	2022	2021	2022
	(1,000 layers)	(1,000 layers)	(eggs)	(eggs)	(million eggs)	million eggs)	(1,000 dozen eggs)	(1,000 dozen eggs)
Alabama	10,364 17,322 5,707 13,863 2,524 23,627	10,890 16,880 5,795 13,140 2,329 23,812	1,931 2,126 2,113 2,471 1,977 2,330	1,938 2,314 2,193 2,621 2,082 2,400	200.1 368.2 120.6 342.5 49.9 550.6	211.1 390.6 127.1 344.4 48.5 571.5	16,675.0 30,683.4 10,049.9 28,541.8 4,158.3 45,883.4	17,591.6 32,550.0 10,591.6 28,700.0 4,041.7 47,624.9
United States	393,354	380,621	2,405	2,467	9,461.2	9,391.4	788,433.8	782,616.1

Broiler-Type Chicks Hatched - Arkansas, Surrounding States, and United States: March 2021 and 2022

	During March					
State	2021	2022	Percent of previous year			
	(1,000 chicks)	(1,000 chicks)	(percent)			
Alabama Arkansas Louisiana Mississippi Missouri Oklahoma Texas	120,885 83,648 11,527 62,964 32,668 24,619 60,156	123,058 86,163 10,998 60,837 34,494 25,481 67,248	102 103 95 97 106 104 112			
United States	840,635	844,799	100			