

United States Department of Agriculture National Agricultural Statistics Service

Arkansas Chickens and Eggs

Released: October 21, 2022



Delta Region - Arkansas Field Office

10800 Financial Centre Parkway, Suite 110, Little Rock, Arkansas 72211 (501) 228-9926 · (855) 270-2705 FAX · www.nass.usda.gov

Cooperating with the University of Arkansas – Division of Agriculture

This report contains the results from the **Monthly Chicken and Egg Report**. These data are also posted on our web site at https://www.nass.usda.gov/ar and in a more detailed report at https://www.nass.usda.gov. Thanks to all who responded to this survey.

September Egg Production Down 9 Percent from Last Year

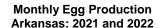
Egg production in Arkansas totaled 320 million eggs during September 2022, down 3 percent from the previous month and down 9 percent from September 2021. The number of layers during September 2022 averaged 15.4 million, up 1 percent from the previous month but down 7 percent from this time last year. Egg production per 100 layers averaged 2,083 eggs, down 4 percent from the previous month and down 2 percent from a year ago.

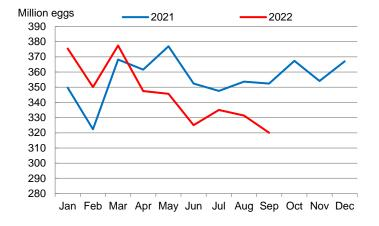
United States egg production totaled 8.83 billion during September 2022, down 3 percent from last year. The average number of layers during September 2022 totaled 373 million, down 3 percent from last year. September egg production per 100 layers was 2,365 eggs, up 1 percent from September 2021.

Broiler-Type Chicks Hatched Up 7 Percent

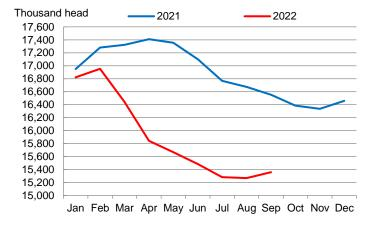
Broiler-type chicks hatched in Arkansas during September 2022 totaled 86.4 million, up 7 percent from September 2021.

Broiler-type chicks hatched in United States during September 2022 totaled 839 million, up 5 percent from September 2021.





Average Layers During the Month Arkansas: 2021 and 2022



Layers on Hand and Eggs Produced - Arkansas, Surrounding States, and United States: During September 2021 and 2022

State	All layers		Eggs per 100 for all layers		Total egg production		Total egg production by dozen	
	2021	2022	2021	2022	2021	2022	2021	2022
	(1,000 layers)	(1,000 layers)	(eggs)	(eggs)	(million eggs)	million eggs)	(1,000 dozen eggs)	(1,000 dozen eggs)
Alabama	10,669 16,552 5,305 13,347 2,506 22,702	11,577 15,360 5,690 13,642 2,395 22,895	1,893 2,129 2,083 2,445 1,856 2,292	1,889 2,083 2,062 2,441 1,942 2,301	202.0 352.4 110.5 326.4 46.5 520.4	218.7 320.0 117.3 333.0 46.5 526.8	16,833.3 29,366.7 9,208.4 27,200.0 3,874.9 43,366.6	18,224.9 26,666.7 9,775.0 27,750.0 3,875.1 43,900.0
United States	386,681	373,350	2,345	2,365	9,065.8	8,830.6	755,483.2	735,883.3

Broiler-Type Chicks Hatched - Arkansas, Surrounding States, and United States: September 2021 and 2022

	During September					
State	2021	2022	Percent of previous year			
	(1,000 chicks)	(1,000 chicks)	(percent)			
Alabama Arkansas Louisiana Mississippi Missouri Oklahoma Texas	115,519 80,908 10,875 59,368 32,995 21,978 61,030	121,445 86,398 12,261 58,768 33,540 26,554 65,137	105 107 113 99 102 121 107			
United States	801,015	839,475	105			