United States Department of Agriculture National Agricultural Statistics Service



Iowa Crop Progress & Condition



Upper Midwest Regional Field Office · 210 Walnut Street Ste 833 · Des Moines IA 50309 · (515) 776-3400 · (800) 772-0825 Fax (855) 271-9802 · <u>www.nass.usda.gov</u> Cooperating with the Iowa Department of Agriculture and Land Stewardship

Media Contact: Greg Thessen

For the week ending August 4, 2019 Issued August 5, 2019

Another dry week across most of the State allowed Iowa farmers 6.0 **days suitable for fieldwork** during the week ending August 4, 2019, according to the USDA, National Agricultural Statistics Service. Fieldwork activities included moving grain, spraying fungicides and insecticides, and harvesting hay and oats.

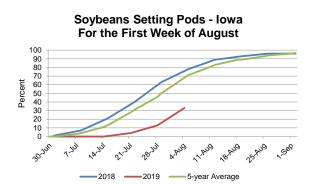
Topsoil moisture condition was rated 5 percent very short, 26 percent short, 67 percent adequate and 2 percent surplus. Areas in 41 counties throughout Iowa were rated as abnormally dry according to the August 1, 2019 U.S. Drought Monitor. **Subsoil moisture** condition was rated 3 percent very short, 19 percent short, 75 percent adequate and 3 percent surplus.

Eighty-four percent of the **corn** crop has begun to silk, 15 days behind last year and 10 days behind the 5-year average. Twenty percent of the crop reached the dough stage, 10 days behind last year and 1 week behind average. Corn condition rated 66 percent good to excellent. Seventy-eight percent of the **soybean** crop has started to bloom, 15 days behind last year and 11 days behind average. Thirty-three percent of the crop has started setting pods, 16 days behind last year and 13 days behind average. Soybean condition improved slightly to 65 percent good to excellent from the previous week. Nearly all of the **oat** crop has started coloring at 97 percent statewide. Sixty-

Crop Progress as of August 4, 2019

four percent of the oat crop has been harvested for grain, nearly 1 week behind average.

The second cutting of **alfalfa hay** reached 86 percent, 6 days behind average. The third cutting of alfalfa hay reached 11 percent complete statewide, 8 days behind average. **Hay condition** rated 61 percent good to excellent. **Pasture condition** continued to decline for the fifth straight week with 53 percent good to excellent. There were no major livestock issues reported this past week.



Crop Condition as of August 4, 2019

Very poor	Poor	Fair	Good	Excellent							
(percent)	(percent)	(percent)	(percent)	(percent)							
2	6	26	54	12							
1	8	30	50	11							
1	4	30	56	9							
2	5	28	55	10							
2	10	35	48	5							
	(percent) 2 1 1 2	(percent) (percent) 2 6 1 8 1 4 2 5	(percent) (percent) (percent) 2 6 26 1 8 30 1 4 30 2 5 28	(percent) (percent) (percent) (percent) 2 6 26 54 1 8 30 50 1 4 30 56 2 5 28 55							

	Districts								State				
Item	NW	NC	NE	WC	С	EC	SW	SC	SE	This week	Last week	Last year	5-yr average
	(percent)	(percent)	(percent)	(percent)									
Corn silking	83	93	87	82	91	81	73	77	80	84	69	98	95
Corn dough	16	17	20	18	29	25	20	14	20	20	7	52	42
Hay, alfalfa, second cutting	92	99	94	96	96	88	83	70	86	86	76	96	91
Hay, alfalfa, third cutting	16	14	25	10	12	4	13	4	9	11	2	28	25
Oats coloring	97	100	96	97	98	98	97	99	97	97	94	100	99
Oats harvested	54	64	46	76	72	66	90	85	73	64	39	79	80
Soybeans blooming	80	94	87	84	88	72	61	54	63	78	65	93	91
Soybeans setting pods	30	38	33	46	38	34	24	18	21	33	13	78	68

Days Suitable for Fieldwork and Soil Moisture Condition as of August 4, 2019

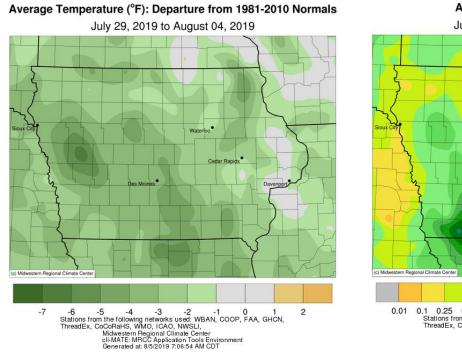
	Districts										State			
Item	NW	NC	NE	WC	С	EC	SW	SC	SE	This week	Last week	Last year		
	(days)	(days)	(days)											
Days suitable	5.9	6.5	6.3	5.0	6.7	6.9	4.2	5.7	6.8	6.0	5.9	6.0		
	(percent)	(percent)	(percent)											
Topsoil moisture														
Very short	0	1	1	6	3	21	0	5	13	5	4	12		
Short	4	14	34	17	31	41	30	38	45	26	21	24		
Adequate	87	84	63	73	66	38	68	57	42	67	71	61		
Surplus	9	1	2	4	0	0	2	0	0	2	4	3		
Subsoil moisture														
Very short	0	1	1	4	1	11	0	2	4	3	2	10		
Short	2	6	19	14	19	40	29	26	40	19	14	21		
Adequate	85	91	77	80	80	49	66	72	56	75	79	65		
Surplus	13	2	3	2	0	0	5	0	0	3	5	4		

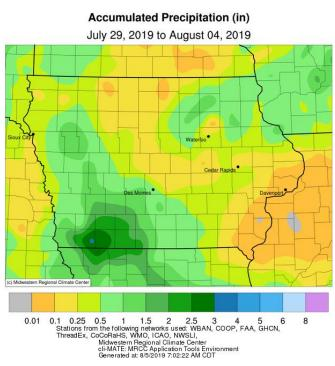
IOWA PRELIMINARY WEATHER SUMMARY Provided by Justin Glisan, Ph.D., State Climatologist Iowa Department of Agriculture and Land Stewardship

Drier than normal conditions were observed across much of Iowa with rainfall deficits between 0.50 to 1.00 inch; the southwestern part of the state reported wetter than normal conditions with some locations receiving two or more inches of rain. Cooler conditions also continued statewide with average temperatures generally one to three degrees below normal. The statewide average temperature was 70.3 degrees, 2.1 degrees below normal.

A cold front pushed through Iowa during the day on Sunday (28th) leaving behind measurable rainfall across the entire state with the heaviest amounts reported across the south and northeast. Over 40 stations reported totals at or above an inch with Clarinda (Page County) observing 2.75 inches while 2.08 inches was reported in Ackley (Butler County). The average statewide precipitation was 0.44 inch. High temperatures were held below average in western Iowa due to cloud cover, while partly cloudy skies allowed temperatures to reach into the mid to upper 80s. Cooler air filtered in behind the front producing dry and pleasant conditions on Monday (29th). Highs were in the upper 70s and low 80s, on average three degrees cooler than normal under sunny skies and northwest winds. Rain moved into western Iowa during Tuesday (30th) afternoon while the eastern two-thirds of the state remained clear. Temperatures remained unseasonably cool across the state with west-central Iowa up to 12 degrees below normal. Thunderstorms continued to pop up and move over the same parts of western Iowa through Wednesday (31st) before moving out of southeastern Iowa during late evening. Two-day rain totals reported at 7:00 am Thursday (August 1st) were highest in south-central Iowa with Atlantic (Cass County) observing 1.44 inches; Holstein (Ida County) and Corning (Adams County) reported 1.23 and 1.21 inches, respectively. General totals in Iowa's western half were between 0.25 inch and 1.00 inch. Overnight lows into Thursday were in the 50s across much of Iowa with 60s to the south; the statewide average was 58 degrees, five degrees below normal. Mostly sunny and dry conditions persisted into Friday (2nd), though isolated showers were present across northwestern Iowa during Friday afternoon. Light rain continued into Saturday (3rd) with totals ranging from 0.01 inch in Sheldon (O'Brien County) to 0.10 inch in Akron (Plymouth County). High temperatures were in the 80s with eastern Iowa reporting some 90 degree readings. Overnight lows into Sunday (4th) were in the low 60s with foggy conditions observed across western and central Iowa.

Weekly rainfall totals ranged from 0.02 inch in Burlington (Des Moines County) and Donnellson (Lee County) to 3.31 inches in Clarinda (Page County). The statewide weekly average precipitation was 0.57 inch while the normal is 0.95 inch. The week's high temperature of 91 degrees was reported on the 29th in Iowa City (Johnson County), five degrees above average. Cresco (Howard County) reported the week's low temperature of 48 degrees on the 31st, 11 degrees below average.





Temperature and Precipitation Maps, courtesy of the Midwestern Regional Climate Center, are available at: http://mrcc.isws.illinois.edu/CLIMATE/