



# Minnesota Ag News – Crop Progress & Condition



Media Contact: Dan Lofthus

Minnesota Field Office  $\cdot$  375 Jackson St, Ste 610  $\cdot$  St. Paul, MN 55101 (651) 728-3113 fax (855) 271-9802  $\cdot$  www.nass.usda.gov/mn

Cooperating with the Minnesota Department of Agriculture

June 13, 2022

According to the USDA's National Agricultural Statistics Service, conditions allowed 5.5 **days suitable for fieldwork** for the week ending June 12, 2022. Field activities included spraying and cutting

**Topsoil moisture** supplies were rated 0 percent very short, 4 percent short, 71 percent adequate, and 25 percent surplus. **Subsoil moisture** supplies were rated 0 percent very short, 3 percent short, 73 percent adequate, and 24 percent surplus.

**Corn** planting reached 98 percent complete. Corn emergence was at 85 percent, 15 days behind last year and 8 days behind the 5-year average. Corn condition was 1 percent very poor, 3 percent poor, 38 percent fair, 49 percent good, and 9 percent excellent.

**Soybean** planting reached 88 percent complete. Soybean emergence was at 62 percent, 18 days behind last year and 10 days behind the 5-year average. Soybean condition was 1 percent very poor, 2 percent poor, 36 percent fair, 54 percent good, and 7 percent excellent.

**Oats** was 94 percent planted, 82 percent emerged, and 28 percent jointing. Oats condition was 1 percent very poor, 1 percent poor, 34 percent fair, 54 percent good, and 10 percent excellent.

**Spring wheat** was 92 percent planted, 65 percent emerged, and 7 percent jointing. Spring wheat condition was 0 percent very poor, 1 percent poor, 44 percent fair, 48 percent good, and 7 percent excellent.

**Barley** was 89 percent planted, 58 percent emerged, and 11 percent jointing. Barley condition was 0 percent very poor, 1 percent poor, 47 percent fair, 49 percent good, and 3 percent excellent.

**Dry edible beans** was 59 percent planted and 31 percent emerged. **Potatoes** planted was at 93 percent, **sugarbeets** at 98 percent, and **sunflowers** at 70 percent. **Alfalfa hay** first cutting was at 53 percent.

**All hay condition** was rated at 0 percent very poor, 4 percent poor, 28 percent fair, 56 percent good, and 12 percent excellent. **Pasture condition** was rated at 2 percent very poor, 6 percent poor, 28 percent fair, 54 percent good, and 10 percent excellent.

## Crop Condition as of June 12, 2022

Item	Very Poor	Poor	Fair	Good	Excellent
	(percent)	(percent)	(percent)	(percent)	(percent)
Barley	0 1 0 1 2	1 3 4 1 6 2	47 38 28 34 28 36	49 49 56 54 54	3 9 12 10 10
Wheat, spring	0	1	36 44	54 48	

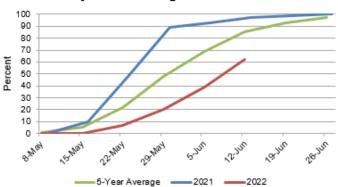
### Crop Progress as of June 12, 2022

Item	This week	Last week	Last year	5-year avg
	(percent)	(percent)	(percent)	(percent)
Barley planted	89	60	100	100
Barley emerged	58	35	95	96
Barley jointing	11	2	52	42
Corn planted	98	93	100	99
Corn emerged	85	66	98	94
Dry ed. beans planted	59	33	97	95
Dry ed. beans emerged	31	8	92	78
Hay, alfalfa, first cutting	53	23	78	63
Oats planted	94	86	100	100
Oats emerged	82	68	100	98
Oats jointing	28	11	71	66
Potatoes planted	93	88	94	98
Soybeans planted	88	72	100	96
Soybeans emerged	62	39	96	85
Sugarbeets planted	98	90	100	100
Sunflowers planted	70	30	94	95
Wheat, spring, planted	92	65	100	100
Wheat, spring, emerged	65	33	100	97
Wheat, spring, jointing	7	1	64	44

# Days Suitable for Fieldwork and Soil Moisture Condition as of June 12, 2022

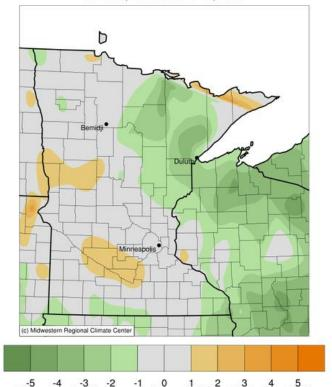
Item	This week	Last week	Last year
	(days)	(days)	(days)
Days suitable	5.5	4.3	6.0
	(percent)	(percent)	(percent)
Topsoil moisture			
Very short	0	0	19
Short	4	2	45
Adequate	71	69	35
Surplus	25	29	1
Subsoil moisture			
Very short	0	0	13
Short	3	3	44
Adequate	73	74	42
Surplus	24	23	1

#### Soybeans Emerged - Minnesota



### Average Temperature (°F): Departure from 1991-2020 Normals

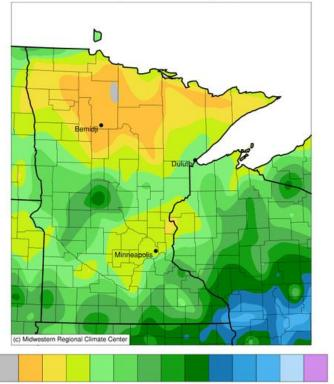
June 06, 2022 to June 12, 2022



-5 -4 -3 -2 -1 0 1 2 3 4 5
Stations from the following networks used: WBAN, COOP, FAA, GHCN,
ThreadEx, CoCoRaHS, WMO, ICAO, NWSLI,
Midwestern Regional Climate Center
cli-MATE: MRCC Application Tools Environment
Generated at: 6/13/2022 10:57:53 AM CDT

### Accumulated Precipitation (in)

June 06, 2022 to June 12, 2022



0.01 0.05 0.1 0.2 0.3 0.5 0.75 1 1.5 2 2.5 3 4
Stations from the following networks used: WBAN, COOP, FAA, GHCN, ThreadEx, CoCoRaHS, WMO, ICAO, NWSLI,
Midwestern Regional Climate Center
cli-MATE: MRCC Application Tools Environment
Generated at: 6/13/2022 10:59:03 AM CDT