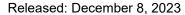


United States Department of Agriculture National Agricultural Statistics Service

Mississippi Crop Production





Delta Region – Mississippi Field Office 121 North Jefferson Street, Suite 230, Jackson, MS 39201

(601) 359-1259 · (855) 270-2705 FAX · <u>www.nass.usda.gov</u>

Cooperating with the Mississippi Department of Agriculture and Commerce

This report contains the results from the **2023 Cotton Ginnings** and **Cotton Objective Yield** surveys. These data are also posted on our web site at https://www.nass.usda.gov/ms and in a more detailed report at https://www.nass.usda.gov. Thanks to all who responded to these surveys, and to those cotton producers who allowed objective measurements to be taken in their fields.

Cotton Yield and Production Unchanged from November

As of December 1, Mississippi **upland cotton** production is forecast at 850,000 bales, unchanged from the November 1 forecast but down 336,000 bales from last year. Yield is expected to average 1,033 pounds per harvested acre, unchanged from last month but down 51 pounds from 2022. Harvested acreage is estimated at 395,000 acres, down 130,000 acres from 2022.

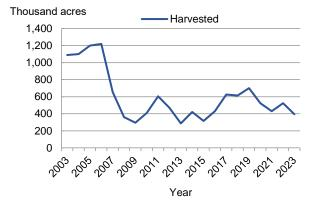
United States **upland cotton** production is forecast at 12.4 million bales, down 291,000 bales from November 1 and down 1.55 million bales from last year. Yield is expected to average 758 pounds per harvested acre, down 184 pounds from last year. Producers expect to harvest 7.88 million acres, up 748,300 acres from 2022.

Upland Cotton: Area Harvested, Yield, and Production - Mississippi, Surrounding States, and United States: 2022 and Forecasted December 1, 2023

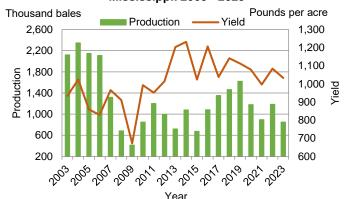
	Area harvested		Yield per acre			Production ¹	
State	2022	2023	2022	2023		2022	2023
				November 1	December 1	2022	2023
	(1,000 acres)	(1,000 acres)	(pounds)	(pounds)	(pounds)	(1,000 bales) ²	(1,000 bales) ²
Alabama	430.0	375.0	930.0	909.0	909.0	833.0	710.0
Arkansas	630.0	505.0	1,179.0	1,236.0	1,340.0	1,548.0	1,410.0
Louisiana	190.0	115.0	904.0	1,002.0	877.0	358.0	210.0
Mississippi	525.0	395.0	1,084.0	1,033.0	1,033.0	1,186.0	850.0
Missouri	340.0	330.0	1,240.0	1,229.0	1,324.0	878.0	910.0
Oklahoma	230.0	310.0	634.0	542.0	542.0	304.0	350.0
Tennessee	325.0	260.0	1,053.0	1,182.0	1,237.0	713.0	670.0
Texas	2,000.0	3,550.0	734.0	487.0	419.0	3,060.0	3,100.0
United States	7,131.5	7,879.8	942.0	776.0	758.0	13,998.0	12,445.0

¹ Production ginned and to be ginned.

Upland Cotton: Area Harvested Mississippi: 2003 - 2023



Upland Cotton: Production and Yield Mississippi: 2003 - 2023





² 480-pound net weight bale.