

## **United States Department of Agriculture National Agricultural Statistics Service**

### Mississippi Chickens and Eggs

Released: July 21, 2022



#### Delta Region - Mississippi Field Office

121 North Jefferson Street, Suite 230, Jackson, MS 39201 (601) 359-1259 · (855) 270-2705 FAX · www.nass.usda.gov

Cooperating with the Mississippi Department of Agriculture and Commerce

This report contains the results from the **Monthly Chicken and Egg Report**. These data are also posted on our web site at <a href="https://www.nass.usda.gov/ms">https://www.nass.usda.gov/ms</a> and in a more detailed report at <a href="https://www.nass.usda.gov">https://www.nass.usda.gov</a>. Thanks to all who responded to this survey.

#### June Egg Production Up 9 Percent from Last Year

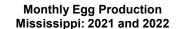
Egg production in Mississippi totaled 120 million eggs during June 2022, down 3 percent from the previous month but up 9 percent from June 2021. The number of layers during June 2022 averaged 5.78 million, down slightly from the previous month but up 7 percent from this time last year. Egg production per 100 layers averaged 2,076 eggs, down 3 percent from the previous month but up 2 percent from a year ago.

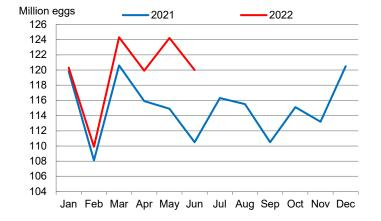
United States egg production totaled 8.67 billion during June 2022, down 3 percent from last year. The average number of layers during June 2022 totaled 366 million, down 4 percent from last year. June egg production per 100 layers was 2,367 eggs, up 2 percent from June 2021.

#### **Broiler-Type Chicks Hatched Up 1 Percent**

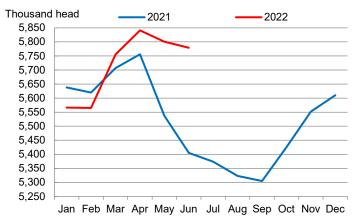
Broiler-type chicks hatched in Mississippi during June 2022 totaled 61.5 million, up 1 percent from June 2021.

Broiler-type chicks hatched in United States during June 2022 totaled 835 million, up 1 percent from June 2021.





### Average Layers During the Month Mississippi: 2021 and 2022



## Layers on Hand and Eggs Produced - Mississippi, Surrounding States, and United States: During June 2021 and 2022

State	All layers		Eggs per 100 for all layers		Total egg production		Total egg production by dozen	
	2021	2022	2021	2022	2021	2022	2021	2022
	(1,000 layers)	(1,000 layers)	(eggs)	(eggs)	(million eggs)	(million eggs)	(1,000 dozen eggs)	(1,000 dozen eggs)
Alabama	10,678 17,101 5,405 13,307 2,195 22,252	11,898 15,484 5,779 13,539 2,361 22,724	1,901 2,061 2,044 2,405 1,831 2,300	1,889 2,099 2,076 2,472 1,961 2,330	203.0 352.4 110.5 320.0 40.2 511.8	224.8 325.0 120.0 334.7 46.3 529.4	16,916.6 29,366.7 9,208.4 26,666.7 3,350.1 42,650.0	18,733.3 27,083.3 10,000.1 27,891.7 3,858.3 44,116.7
United States	383,040	366,049	2,329	2,367	8,921.5	8,665.1	743,458.6	722,091.9

# Broiler-Type Chicks Hatched - Mississippi, Surrounding States, and United States: June 2021 and 2022

	During June					
State	2021	2022	Percent of previous year			
	(1,000 chicks)	(1,000 chicks)	(percent)			
Alabama Arkansas Louisiana Mississippi Missouri Oklahoma Texas	114,113 83,247 11,368 61,003 33,006 25,534 63,527	120,263 85,513 11,324 61,530 33,731 25,110 64,422	105 103 100 101 102 98 101			
United States	823,316	834,924	101			