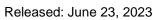


United States Department of Agriculture National Agricultural Statistics Service

Mississippi Chickens and Eggs





Delta Region - Mississippi Field Office

121 North Jefferson Street, Suite 230, Jackson, MS 39201 (601) 359-1259 · (855) 270-2705 FAX · www.nass.usda.gov

Cooperating with the Mississippi Department of Agriculture and Commerce

This report contains the results from the **Monthly Chicken and Egg Report**. These data are also posted on our web site at https://www.nass.usda.gov/ms and in a more detailed report at https://www.nass.usda.gov. Thanks to all who responded to this survey.

May Egg Production Down 5 Percent from Last Year

Egg production in Mississippi totaled 118 million eggs during May 2023, up 3 percent from the previous month but down 5 percent from May 2022. The number of layers during May 2023 averaged 5.63 million, up 1 percent from the previous month but down 3 percent from this time last year. Egg production per 100 layers averaged 2,091 eggs, up 2 percent from the previous month but down 2 percent from a year ago.

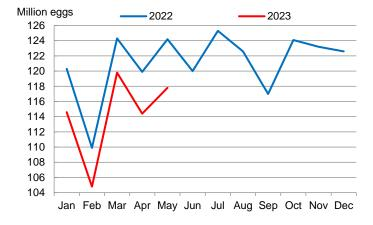
United States egg production totaled 9.37 billion during May 2023, up 4 percent from last year. The average number of layers during May 2023 totaled 387 million, up 5 percent from last year. May egg production per 100 layers was 2,419 eggs, down 1 percent from May 2022.

Broiler-Type Chicks Hatched Down Slightly

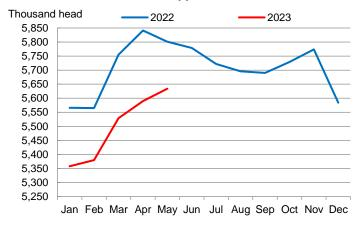
Broiler-type chicks hatched in Mississippi during May 2023 totaled 59.0 million, down slightly from May 2022.

Broiler-type chicks hatched in United States during May 2023 totaled 847 million, down 1 percent from May 2022.

Monthly Egg Production Mississippi: 2022 and 2023



Average Layers During the Month Mississippi: 2022 and 2023



Layers on Hand and Eggs Produced - Mississippi, Surrounding States, and United States: During May 2022 and 2023

State	All layers		Eggs per 100 for all layers		Total egg production		Total egg production by dozen	
	2022	2023	2022	2023	2022	2023	2022	2023
	(1,000 layers)	(1,000 layers)	(eggs)	(eggs)	(million eggs)	million eggs)	(1,000 dozen eggs)	(1,000 dozen eggs)
Alabama Arkansas Mississippi Missouri Oklahoma Texas	11,816 15,818 5,801 13,709 2,291 23,107	12,320 15,333 5,634 13,547 2,427 23,198	1,961 2,205 2,141 2,531 2,060 2,427	1,891 2,147 2,091 2,536 1,953 2,344	231.7 348.8 124.2 347.0 47.2 560.8	233.0 329.2 117.8 343.6 47.4 543.7	19,308.3 29,066.7 10,349.9 28,916.7 3,933.3 46,733.3	19,416.6 27,433.3 9,816.6 28,633.4 3,950.0 45,308.3
United States	368,033	387,189	2,453	2,419	9,027.5	9,365.5	752,291.7	780,458.4

Broiler-Type Chicks Hatched - Mississippi, Surrounding States, and United States: May 2022 and 2023

		<u> </u>				
	During May					
State	2022	2023	Percent of previous year			
	(1,000 chicks)	(1,000 chicks)	(percent)			
Alabama Arkansas Louisiana Mississippi Missouri Oklahoma Texas	123,780 87,613 11,746 59,141 35,178 25,654 67,251	121,043 86,651 12,643 59,026 35,307 25,616 65,191	98 99 108 100 100 100 97			
United States	854,325	847,497	99			