

United States Department of Agriculture National Agricultural Statistics Service

Mississippi Chickens and Eggs

Released: October 20, 2023



Delta Region - Mississippi Field Office

121 North Jefferson Street, Suite 230, Jackson, MS 39201 (601) 359-1259 · (855) 270-2705 FAX · www.nass.usda.gov

Cooperating with the Mississippi Department of Agriculture and Commerce

This report contains the results from the **Monthly Chicken and Egg Report**. These data are also posted on our web site at https://www.nass.usda.gov/ms and in a more detailed report at https://www.nass.usda.gov. Thanks to all who responded to this survey.

September Egg Production Down 2 Percent from Last Year

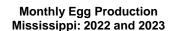
Egg production in Mississippi totaled 115 million eggs during September 2023, down 3 percent from the previous month and down 2 percent from September 2022. The number of layers during September 2023 averaged 5.49 million, down 1 percent from the previous month and down 4 percent from this time last year. Egg production per 100 layers averaged 2,093 eggs, down 2 percent from the previous month but up 2 percent from a year ago.

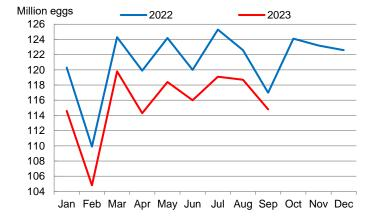
United States egg production totaled 9.16 billion during September 2023, up 3 percent from last year. The average number of layers during September 2023 totaled 387 million, up 3 percent from last year. September egg production per 100 layers was 2,367 eggs, up slightly from September 2022.

Broiler-Type Chicks Hatched Down 1 Percent

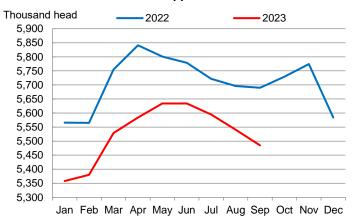
Broiler-type chicks hatched in Mississippi during September 2023 totaled 58.4 million, down 1 percent from September 2022.

Broiler-type chicks hatched in United States during September 2023 totaled 814 million, down 3 percent from September 2022.





Average Layers During the Month Mississippi: 2022 and 2023



Layers on Hand and Eggs Produced - Mississippi, Surrounding States, and United States: During September 2022 and 2023

State	All layers		Eggs per 100 for all layers		Total egg production		Total egg production by dozen	
	2022	2023	2022	2023	2022	2023	2022	2023
	(1,000 layers)	(1,000 layers)	(eggs)	(eggs)	(million eggs)	(million eggs)	(1,000 dozen eggs)	(1,000 dozen eggs)
Alabama Arkansas Mississippi Missouri Oklahoma Texas	11,602 15,362 5,690 13,799 2,395 22,885	11,649 15,553 5,485 13,754 2,353 23,108	1,892 2,090 2,056 2,436 1,946 2,301	1,842 2,111 2,093 2,460 1,925 2,355	219.5 321.0 117.0 336.2 46.6 526.6	214.6 328.4 114.8 338.4 45.3 544.1	18,291.6 26,750.1 9,750.0 28,016.7 3,883.4 43,883.4	17,883.4 27,366.7 9,566.6 28,199.9 3,775.1 45,341.6
United States	376,141	387,251	2,366	2,367	8,898.9	9,164.9	741,575.1	763,741.4

Broiler-Type Chicks Hatched - Mississippi, Surrounding States, and United States: September 2022 and 2023

	During September					
State	2022	2023	Percent of previous year			
	(1,000 chicks)	(1,000 chicks)	(percent)			
Alabama Arkansas Louisiana Mississippi Missouri Oklahoma Texas	121,453 86,398 12,261 58,768 33,540 26,498 65,137	117,612 81,172 11,344 58,352 29,759 22,970 62,585	97 94 93 99 89 87 96			
United States	839,366	813,558	97			