

# **United States Department of Agriculture**

## **National Agricultural Statistics Service**



# **South Carolina Crop Progress** and Condition Report

Cooperating with the South Carolina Department of Agriculture

Southern Regional Field Office · 355 East Hancock Avenue, Suite 100 · Athens, GA 30601 · (800) 253-4419 www.nass.usda.gov

This report contains data collected each week from respondents across the state whose occupations provide them opportunities to discuss agricultural production with farmers in their counties as well as to make visual observations. We thank all who have contributed to this report.

June 13, 2022 Media Contact: Jacqueline Moore

#### General

According to the National Agricultural Statistics Service in South Carolina, there were 6.3 days suitable for fieldwork for the week ending Sunday, June 12, 2022. Precipitation ranged from no rain to 1.1 inches of rain. Average high temperatures ranged from the mid 70s to the mid 90s. Average low temperatures ranged from the low 50s to the mid 70s.

#### **Crops**

Limited rainfall and hot temperatures caused fields to dry up in many parts across the state. Many producers noted the need for more rainfall to help their crops. Fields that were irrigated continue to develop while non-irrigated fields showed signs of drought stress and damage. With the dry conditions, pest pressure was noted on many different crops in the state. Producers powered through the dry conditions and neared completion planting cotton and peanuts. Some producers noted cotton began squaring while peanuts began to peg. Corn producers noted that much of their crop has started silking. Winter wheat harvest continued to progress while hay producers had nearly completed their first cutting of the season. Producers continued planting soybeans with much of the crop already emerged. Peach harvest continued to progress at a good pace.

#### **Livestock and Pastures**

Cattle and pasture and range conditions remained in mostly fair to good condition.

### **Crop Progress for Week Ending 06/12/22**

Crop stage	Prev year	Prev week	This week	5 Year avg
	(percent)	(percent)	(percent)	(percent)
Corn - Silking	40	23	37	48
Cotton - Planted	94	92	96	94
Cotton - Squaring	9	1	3	11
Hay - 1st Cutting	90	81	90	81
Peaches - Harvested	28	17	25	23
Peanuts - Planted	96	92	96	95
Peanuts - Pegging	7	NA	1	7
Soybeans - Planted	88	67	82	73
Soybeans - Emerged	80	40	65	55
Tobacco - Topped	4	0	1	9
Winter wheat - Harvested	53	32	48	49

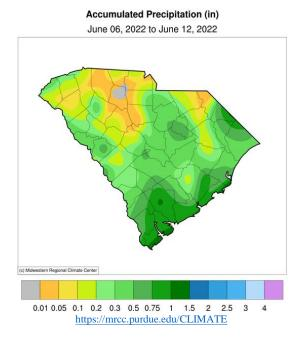
(NA) Not available.

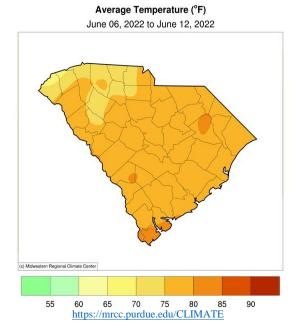
### Conditions for Week Ending 06/12/22

Crop	Very poor	Poor	Fair	Good	Excellent
	(percent)	(percent)	(percent)	(percent)	(percent)
Cattle	0	0	37	55	8
Corn	0	14	33	48	5
Cotton	0	4	40	49	7
Pasture and range	3	23	46	27	1
Peaches	0	5	8	67	20
Peanuts	0	0	19	71	10
Soybeans	0	0	22	68	10
Tobacco	0	0	30	61	9
Winter wheat	0	0	21	63	16

### Soil Moisture for Week Ending 06/12/22

Topsoil	Previous week	This week			
	(percent)	(percent)			
Very short	32	14 33 53 0			
Subsoil	Previous week	This week			
	(percent)	(percent)			
Very short	11 45 42 2	1 43 56 0			

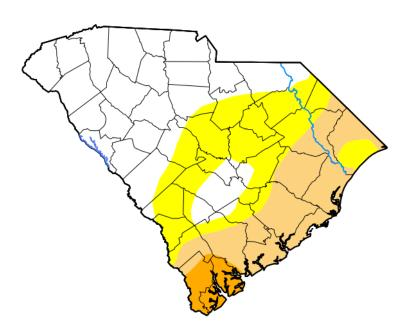




For the state's complete Weekly Weather Summary <a href="http://www.dnr.sc.gov/climate/sco/ClimateData/cli">http://www.dnr.sc.gov/climate/sco/ClimateData/cli</a> reports 2022.php

U.S. Drought Monitor

South Carolina



June 7, 2022 (Released Thursday, Jun. 9, 2022) Valid 8 a.m. EDT

Drought Conditions (Percent Area)

	None	D0-D4	D1-D4	D2-D4	D3-D4	D4
Current	46.94	53.06	25.75	3.95	0.00	0.00
Last Week 05-31-2022	60.66	39.34	25.73	3.95	0.00	0.00
3 Months Ago 03-08-2022	13.16	86.84	37.74	0.00	0.00	0.00
Start of Calendar Year 01-04-2022	51.78	48.22	31.63	7.87	0.00	0.00
Start of Water Year 09-28-2021	98.41	1.59	0.00	0.00	0.00	0.00
One Year Ago 06-08-2021	56.28	43.72	34.43	4.30	0.00	0.00

Intensity:

None
D2 Severe Drought
D0 Abnormally Dry
D1 Moderate Drought
D4 Exceptional Drought

The Drought Monitor focuses on broad-scale conditions. Local conditions may vary. For more information on the Drought Monitor, go to https://droughtmonitor.unl.edu/About.aspx

Author: Brad Pugh CPC/NOAA









droughtmonitor.unl.edu