

United States Department of Agriculture

National Agricultural Statistics Service



Media Contact: Jacqueline Moore

South Carolina Crop Progress and Condition Report

Cooperating with the South Carolina Department of Agriculture

Southern Region, South Carolina Field Office 208G Wholesale Lane West Columbia, SC 29172 (800) 253-4419 www.nass.usda.gov

This report contains data collected each week from respondents across the state whose occupations provide them opportunities to discuss agricultural production with farmers in their counties as well as to make visual observations. We thank all who have contributed to this report.

September 11, 2023

General

According to the National Agricultural Statistics Service in South Carolina, there were 6.1 days suitable for fieldwork for the week ending Sunday, September 10, 2023. Precipitation ranged from trace amounts to 3.5 inches of rain. Average high temperatures ranged from the mid 80s to the low 90s. Average low temperatures ranged from the low 60s to the low 70s.

Crops

A relatively dry week after the heavy rains from the previous week gave producers ample time to get back into the field to catch up on fieldwork and assess damages from Hurricane Idalia. Corn harvesting continued with yields in the Pee Dee region noted to be higher than normal. Cotton was in mostly good condition across the state as bolls were opening. Some peanuts were dug and harvested and should pick up over the next month. Soybean blooming neared completion and fields continued setting pods and dropping leaves. Tobacco harvest was nearly complete and anticipated to finish up next week if the weather permits. Some summer vegetables were still being harvested as fall greens were being planted.

Livestock and Pastures

Cattle were in good to fair condition, while pastures were in mostly fair condition around the state.

Crop Progress for Week Ending 09/10/23

<u>pg</u>						
Crop stage	Prev year	Prev week	This week	5 Year avg		
	(percent)	(percent)	(percent)	(percent)		
Corn - Harvested	66	57	72	76		
Cotton - Bolls Opening	39	20	34	35		
Hay - 3rd Cutting	14	18	34	14		
Peanuts - Dug	4	1	4	4		
Peanuts - Harvested	1	NA	1	1		
Soybeans - Blooming	96	92	95	95		
Soybeans - Setting Pods	73	66	78	70		
Soybeans - Drop Leaves	9	6	9	4		
Tobacco - Harvested	85	87	93	88		

(NA) Not available.

Conditions for Week Ending 09/10/23

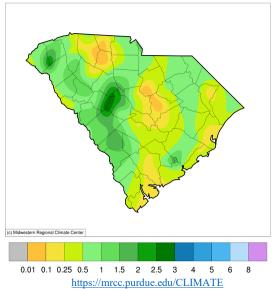
Crop	Very poor	Poor	Fair	Good	Excellent
	(percent)	(percent)	(percent)	(percent)	(percent)
Cattle	3	12	30	47	8
Cotton	0	3	38	51	8
Pasture and range	6	16	42	34	2
Peanuts	0	2	16	73	9
Soybeans	3	4	32	51	10

Soil Moisture for Week Ending 09/10/23

Topsoil	Previous week	This week	
	(percent)	(percent)	
Very short	2	3	
Short	17	14	
Adequate	61	74	
Surplus	20	9	
Subsoil	Previous week	This week	
	(percent)	(percent)	
Very short	0	1	
Short	17	16	
Adequate	65	79	
Surplus	18	4	

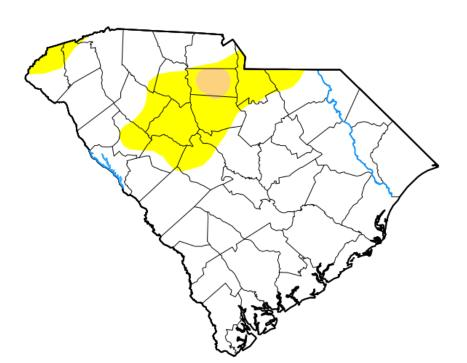
Accumulated Precipitation (in)

September 04, 2023 to September 10, 2023



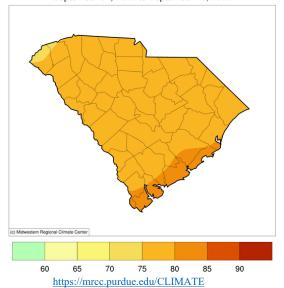
U.S. Drought Monitor

South Carolina



Average Temperature (°F)

September 04, 2023 to September 10, 2023



September 5, 2023

(Released Thursday, Sep. 7, 2023) Valid 8 a.m. EDT

Drought Conditions (Percent Area)

	None	D0-D4	D1-D4	D2-D4	D3-D4	D4
Current	83.60	16.40	1.19	0.00	0.00	0.00
Last Week 08-29-2023	68.08	31.92	6.12	0.00	0.00	0.00
3 Months Ago 06-06-2023	92.77	7.23	0.00	0.00	0.00	0.00
Start of Calendar Year 01-03-2023	49.44	50.56	10.67	0.00	0.00	0.00
Start of Water Year 09-27-2022	63.65	36.35	4.72	0.00	0.00	0.00
One Year Ago 09-06-2022	83.30	16.70	3.01	0.00	0.00	0.00

Intensity:



The Drought Monitor focuses on broad-scale conditions. Local conditions may vary. For more information on the Drought Monitor, go to https://droughtmonitor.unl.edu/About.aspx

Author:

Richard Tinker CPC/NOAA/NWS/NCEP









droughtmonitor.unl.edu