

United States Department of Agriculture National Agricultural Statistics Service

May Crop Production



Southern Plains Regional Field Office · Post Office Box 70, Austin, Texas 78767 · 800-626-3142 · <u>www.nass.usda.gov</u>
Cooperating with the Oklahoma Department of Agriculture, Food and Forestry and Texas Department of Agriculture

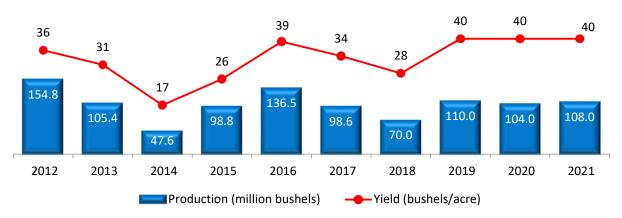
May 12, 2021

Contact: Kinsey Kappler or Betty Johnson

The May wheat yield and production forecast is based on two surveys conducted by the Southern Plains Regional Field Office: a farm operator survey and an objective yield survey. The farm operator survey was conducted primarily by telephone with some use of mail and internet. The objective yield survey collects actual stalk counts and head weights from plots set up in producer fields across the states of Oklahoma and Texas.

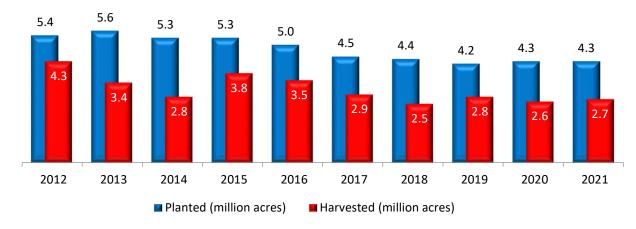
Data provided by Oklahoma and Texas operators are the foundation of the estimates for the Southern Plains region. We would like to thank all farmers who responded to the Ag Yield survey and to those wheat producers who permitted objective measurements to be taken in their fields.

Oklahoma Wheat Production and Yield

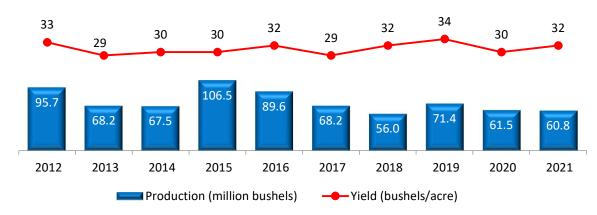


Wheat production for **Oklahoma** is forecast at 108 million bushels, up 4 percent from last year. Yield per acre is expected to average 40.0 bushels, unchanged from the previous year. Acres expected to be harvested for grain, at 2.70 million acres, are up 4 percent from 2020.

Oklahoma Wheat Planted and Harvested

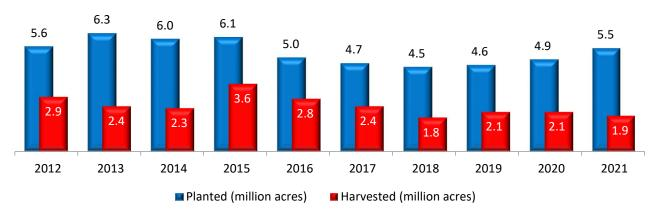


Texas Wheat Production and Yield



Texas wheat production is forecast at 60.8 million bushels, down 1 percent from last year. Yield per acre is expected to average 32.0 bushels, up 2.0 bushels from 2020. Harvested acreage for grain, at 1.90 million acres, is down 7 percent from the previous year.

Texas Wheat Planted and Harvested



Winter Wheat: Acreage, Yield, and Production Selected States and United States, 2020 and May 1, 2021 Forecast

State	Planted Acres		Harvested Acres		Yield Per Acre		Production	
	2020	2021	2020	2021	2020	2021	2020	2021
	1,000 acres	1,000 acres	1,000 acres	1,000 acres	bushels	bushels	1,000 bushels	1,000 bushels
Arkansas	145	190	75	120	55.0	50.0	4,125	6,000
Colorado	1,900	2,050	1,520	1,700	27.0	34.0	41,040	57,800
Kansas	6,600	7,300	6,250	6,900	45.0	48.0	281,250	331,200
Missouri	480	650	370	480	62.0	68.0	22,940	32,640
Oklahoma	4,250	4,300	2,600	2,700	40.0	40.0	104,000	108,000
Texas	4,900	5,500	2,050	1,900	30.0	32.0	61,500	60,800
United States	30,415	33,078	23,024	24,612	50.9	52.1	1,171,022	1,282,925

US Highlights: Winter wheat production for 2021 is forecast at 1.28 billion bushels, up 10 percent from 2020. Yield is expected to average 52.1 bushels per acre, up 1.2 bushels from last year. Acreage to be harvested for grain or seed is expected to total 24.6 million acres, up 7 percent from last year.

NASS provides accurate, timely, useful and objective statistics in service to U.S. agriculture. In order to view the full national report, please visit the following website: www.nass.usda.gov/Publications.