

## **Quarterly Grain Stocks**



Southern Plains Regional Field Office · Post Office Box 70, Austin, Texas 78767 · 800-626-3142 · <u>www.nass.usda.gov</u> Cooperating with the Oklahoma Department of Agriculture, Food and Forestry and Texas Department of Agriculture

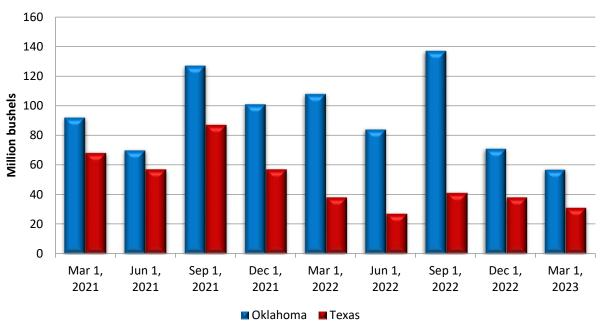
March 31, 2023

Contact: Authur Chapman or Brittany Brown

The grain stocks estimates in this report are based on surveys conducted during the first two weeks of March. Data provided by Oklahoma and Texas producers, as well as licensed grain storage facilities, are the foundation of the estimates made for the Southern Plains region. Separate surveys are conducted to obtain the on-farm and off-farm estimates. We would like to thank everyone who responded to the survey. Results from the next quarterly survey will be available on June 30, 2023.

**Oklahoma** stocks of wheat in all positions on March 1 totaled 57.0 million bushels, down 47 percent from the 2022 level of 108 million bushels. Off-farm wheat stocks, at 54.6 million bushels, were 48 percent lower than March 1, 2022.

**Texas** stocks of wheat in all positions on March 1, at 30.9 million bushels, were down 19 percent from the 2022 level of 38.1 million bushels. Off-farm wheat stocks, at 30.1 million bushels, were 18 percent lower than March 1, 2022.

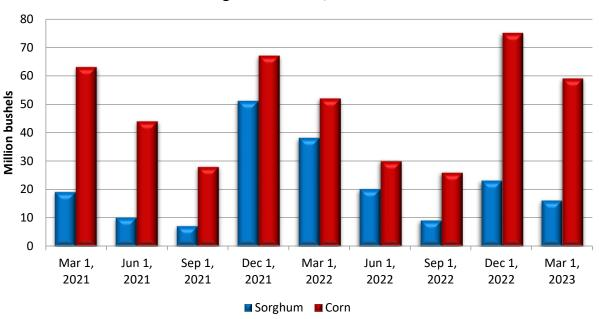


Quarterly Wheat Stocks All Positions

USDA is an equal opportunity provider and employer. To file a complaint of discrimination, write to USDA, Assistant Secretary for Civil Rights, Office of the Assistant Secretary for Civil Rights, 1400 Independence Avenue, S.W., Stop 9410, Washington, DC 20250-9410, or call toll-free at (866) 632-9992 (English) or (800) 877-8339 (TDD) (866) 377-8642 (English Federal-relay) or (800) 845-6136 (Spanish Federal-relay).

**Texas** off-farm sorghum stocks totaled 16.0 million bushels. On-farm stocks for sorghum totaled 480 thousand bushels on March 1, 2023.

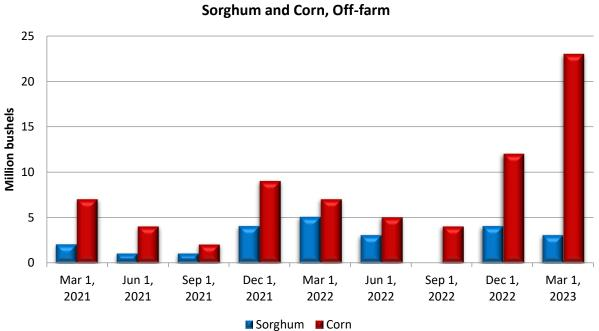
**Texas** off-farm corn stocks, at 59.1 million bushels, were up 13 percent from last year. On-farm stocks for corn are not published for the state.



Texas Quarterly Stocks Sorghum and Corn, Off-farm

**Oklahoma** off-farm sorghum stocks totaled 2.84 million bushels, down 44 percent from March 2022. On-farm stocks for sorghum are not published for the state.

**Oklahoma** off-farm corn stocks, at 22.8 million bushels, were up 229 percent from a year earlier. On-farm stocks for corn are not published for the state.



Oklahoma Quarterly Stocks Sorghum and Corn. Off-farm

Item	Off-Farm Total <sup>1</sup>			Total All Positions <sup>2</sup>		
	Mar 1, 2022	Dec 1, 2022 <sup>3</sup>	Mar 1, 2023	Mar 1, 2022	Dec 1, 2022 <sup>3</sup>	Mar 1, 2023
	1,000 bushels	1,000 bushels	1,000 bushels	1,000 bushels	1,000 bushels	1,000 bushels
Oklahoma						
Barley	14	(D)	27	14	(D)	27
Corn	6,928	12,489	22,778	(D)	(D)	(D)
Oats	108	158	146	(D)	(D)	(D)
Soybeans	1,697	1,738	(D)	(D)	(D)	(D)
Sorghum	5,102	4,304	2,839	(D)	(D)	(D)
Wheat	105,857	67,724	54,553	108,357	70,824	56,953
Texas						
Barley	(D)	303	(D)	(D)	303	(D)
Corn	52,477	74,575	59,105	(D)	(D)	(D)
Oats	163	510	1,701	(D)	(D)	(D)
Soybeans	377	2,525	387	(D)	(D)	(D)
Sorghum	38,382	22,740	15,997	39,382	23,840	16,477
Wheat	36,812	36,221	30,081	38,112	38,221	30,881
United States						
Barley	47,591	51,681	52,045	72,841	115,371	88,725
Corn	3,678,036	4,073,207	3,294,553	7,758,036	10,821,207	7,400,553
Oats	29,444	29,515	25,795	43,004	53,695	42,925
Soybeans	1,181,817	1,544,152	935,918	1,931,817	3,021,152	1,685,418
Sorghum	195,232	142,271	99,429	207,082	160,071	108,769
Wheat	854,758	949,930	718,533	1,029,168	1,311,830	946,018

(D) Withheld to avoid disclosing data for individual operations.

<sup>1</sup> Includes stocks at mills, elevators, warehouses, terminals, and processors.

<sup>2</sup> Off-farm plus on-farm stocks.

<sup>3</sup> Revised.

**U.S. Highlights:** Total stocks of corn in the United States on March 1, 2023 were 7.40 billion bushels, 5 percent lower than March 1, 2022. All wheat stocks were estimated at 946 million bushels in all positions, down 8 percent from last March. U.S. stocks of sorghum totaled 109 million bushels, 47 percent below March 1, 2022. Stocks of soybeans in all positions totaled 1.69 billion bushels, down 13 percent from last year.

NASS provides accurate, timely, useful and objective statistics in service to U.S. agriculture. In order to view the full national report, please visit the following website: www.nass.usda.gov/Publications/