

#### **United States Department of Agriculture National Agricultural Statistics Service**

# Wisconsin Ag News – Crop Progress & Condition



 $Upper\ Midwest\ Region\ -\ Wisconsin\ Field\ Office\ \cdot\ 2811\ Agriculture\ Drive\ \cdot\ Madison\ WI\ 53718-6777\ \cdot\ (608)\ 287-4775$  $fax~(855)~271\text{-}9802 \cdot www.nass.usda.gov/wi\\ \textbf{Cooperating with Wisconsin Department of Agriculture, Trade and Consumer Protection}$ 

June 26, 2023 - For Immediate Release

Media Contact: Greg Bussler

Wisconsin had 6.1 days suitable for fieldwork for the week ending June 25, 2023, according to the USDA's National Agricultural Statistics Service. Rain in portions of the state helped ease some effects of drought. However, dry conditions throughout most of the state continue to negatively impact crop growth and conditions.

Topsoil moisture condition rated 37 percent very short, 36 percent short, 27 percent adequate and 0 percent surplus. Subsoil moisture condition rated 24 percent very short, 40 percent short, 36 percent adequate and 0 percent surplus.

Ninety-eight percent of the corn crop has emerged, 7 days ahead of last year and 8 days ahead of the 5-year average. Corn condition was 42 percent good to excellent, down 8 percent from last week.

Ninety-seven percent of the **soybean** crop has emerged, 6 days ahead of last year and 10 days ahead of the average. Soybean condition was 45 percent good to excellent, down 7 percent from last week.

The oat crop was 70 percent headed, 11 days ahead of last year and 9 days ahead of the average. Oat coloring was at 18 percent. Oat condition was 45 percent good to excellent, down 3 percent from last week.

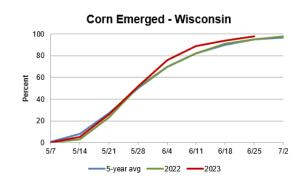
Winter wheat was 93 percent headed. Winter wheat coloring was at 37 percent, 4 days ahead of last year and 3 days ahead of the average. Winter wheat condition was rated 49 percent good to excellent statewide, up 1 percent from last week.

The second cutting of **alfalfa** was reported at 24 percent complete, 4 days ahead of last year and 5 days ahead of the average. All hay condition was reported 40 percent good to excellent statewide, down 3 percent from last week.

**Pasture** condition was rated 38 good to excellent statewide, down 1 percent from last week.

# Crop Condition as of June 25, 2023

Item	Very Poor	Poor	Fair	Good	Excellent	
	(percent)	(percent)	(percent)	(percent)	(percent)	
Corn	3 2 3 7 4 2	14 15 12 20 17 15	41 43 40 35 34 34	35 35 41 34 39 39	7 5 4 4 6 10	



### Crop Progress as of June 25, 2023

	Districts									State			
Item	NW	NC	NE	WC	С	EC	sw	sc	SE	This week	Last week	Last year	5-year avg
	(percent)	(percent)	(percent)										
Corn emerged	97	96	100	99	99	96	99	98	96	98	94	95	95
Hay, alfalfa, 2nd cutting	7	5	16	16	17	30	39	37	28	24	5	11	12
Oats headed	39	40	77	74	83	50	92	89	72	70	44	34	47
Oats coloring	18	9	11	23	25	12	17	27	31	18	4	4	5
Soybeans emerged		93	99	98	97	95	98	98	96	97	94	92	91
Wheat, winter, headed	100	84	98	85	96	94	85	92	96	93	88	87	85
Wheat, winter, coloring	25	10	20	29	35	21	42	58	66	37	9	25	28

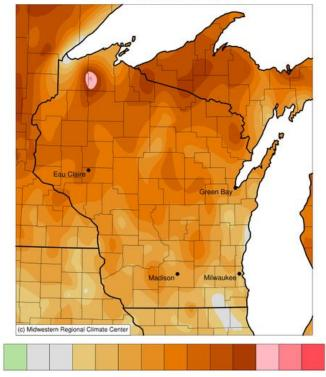
The complete report can be found on the USDA NASS website at www.nass.usda.gov/Publications.

# Days Suitable for Fieldwork and Soil Moisture Condition as of June 25, 2023

	Districts								State			
Item	NW	NC	NE	WC	С	EC	SW	SC	SE	This week	Last week	Last year
	(days)	(days)										
Days suitable	6.3	5.2	5.7	6.4	5.8	6.0	5.9	6.8	6.7	6.1	6.2	6.0
	(percent)	(percent)										
Topsoil moisture												
Very short	18	20	16	30	40	21	50	62	53	37	34	3
Short	36	26	38	30	47	47	26	35	45	36	37	17
Adequate	46	54	43	40	13	32	24	3	2	27	29	77
Surplus	0	0	3	0	0	0	0	0	0	0	0	3
Subsoil moisture												
Very short	15	8	14	20	33	14	14	48	52	24	23	3
Short	34	17	27	38	43	48	49	45	39	40	39	15
Adequate	51	75	56	42	24	38	37	7	9	36	38	78
Surplus	0	0	3	0	0	0	0	0	0	0	0	4

### Average Temperature (°F): Departure from 1991-2020 Normals

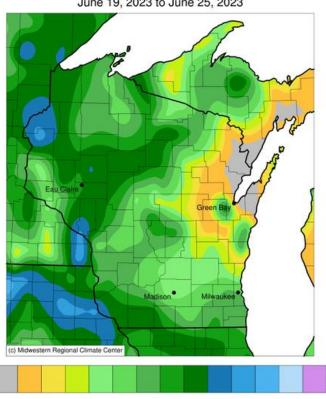
June 19, 2023 to June 25, 2023



-1 4 9
Stations from the following networks used: WBAN, COOP, FAA, GHCN, ThreadEx, CoCoRaHS, WMO, ICAO, NWSLI,
Midwestern Regional Climate Center
cli-MATE: MRCC Application Tools Environment
Generated at: 6/26/2023 10:50:34 AM CDT

# Accumulated Precipitation (in)

June 19, 2023 to June 25, 2023



0.01 0.05 0.1 0.2 0.3 0.5 0.75 1 1.5 2 2.5 3 4
Stations from the following networks used: WBAN, COOP, FAA, GHCN, ThreadEx, CoCoRaHS, WMO, ICAO, NWSLI,
Midwestern Regional Climate Center cli-MATE: MRCC Application Tools Environment Generated at: 6/26/2023 10:49:37 AM CDT

## Weather Information: Week Ending June 25, 2023

weather informa								
District and State	Tempe	rature	Precip	itation	Growing Degree Days 1			
	Average	Departure from Normal <sup>2</sup>	Total	Departure from Normal <sup>2</sup>	Since April 1	Departure from Normal <sup>2</sup>		
Northwest	71.7	6.6	1.04	0.08	708	163		
North Central	70.9	7.0	0.73	-0.15	640	127		
Northeast	70.8	6.4	0.23	-0.55	636	119		
West Central	74.2	5.7	0.89	-0.03	895	166		
Central	72.8	4.9	0.34	-0.48	792	107		
East Central	70.9	4.1	0.24	-0.53	690	81		
Southwest	73.1	3.5	0.84	-0.09	869	100		
South Central	72.3	2.9	0.52	-0.34	832	68		
Southeast	71.2	2.8	0.54	-0.24	772	60		
Wisconsin	72.0	5.3	0.65	-0.22	748	120		

<sup>&</sup>lt;sup>1</sup> Base 50° F.

<sup>&</sup>lt;sup>2</sup> Normal based on 1991-2020 data.